

JAKARTA EE

Jakarta® Enterprise Beans, Core Features

Jakarta Enterprise Beans Team, https://projects.eclipse.org/projects/ee4j.ejb

4.0, November 05, 2020: Final

Table of Contents

Copyright.	2
Eclipse Foundation Specification License.	2
Disclaimers	2
1. Introduction	4
1.1. Target Audience	4
1.2. What is New in This Release	4
1.3. What was New in Jakarta Enterprise Beans 3.2	4
1.4. What was New in Enterprise JavaBeans 3.2	5
1.5. What was New in Enterprise JavaBeans 3.1	6
1.5.1. What was New in Enterprise JavaBeans 3.0	6
1.6. Acknowledgements	7
1.7. Acknowledgements for Enterprise JavaBeans 3.2	7
1.8. Organization of the Specification Documents	7
1.9. Document Conventions	8
2. Overview.	9
2.1. Overall Goals	9
2.2. Enterprise Beans Roles	9
2.2.1. Enterprise Bean Provider	0
2.2.2. Application Assembler	0
2.2.3. Deployer	1
2.2.4. Enterprise Beans Server Provider	2
2.2.5. Enterprise Beans Container Provider 1	2
2.2.6. System Administrator	3
2.3. Enterprise Beans	3
2.3.1. Characteristics of Enterprise Beans	3
2.3.2. Flexible Model	3
2.4. Enterprise Bean Object Types	4
2.4.1. Session Objects	4
2.4.2. Message-Driven Objects	5
2.4.3. Entity Objects (Optional)1	5
2.5. Mapping to Web Service Protocols	5
2.6. Pruning the Enterprise Beans API	5
2.7. Relationship to Jakarta Managed Beans	6
2.8. Relationship to Jakarta Contexts and Dependency Injection	6
2.9. Relationship to Jakarta RESTful Web Services	7
3. Client View of a Session Bean	8

3.1. Overview	18
3.2. Local, Remote, and Web Service Client Views	19
3.2.1. Remote Clients	20
3.2.2. Local Clients	20
3.2.3. Choosing Between a Local or Remote Client View	21
3.2.4. Web Service Clients	
3.3. Enterprise Beans Container	23
3.4. Client View of Session Beans Written to the Enterprise Beans 3.x Simplified API	23
3.4.1. Obtaining a Session Bean's Business Interface	23
3.4.2. Obtaining a Reference to the No-interface View	24
3.4.3. Session Bean's Business Interface	25
3.4.4. Session Bean's No-Interface View	25
3.4.5. Client View of Session Object's Life Cycle	26
3.4.6. Example of Obtaining and Using a Session Object	26
3.4.7. Session Object Identity.	27
3.4.7.1. Stateful Session Beans	27
3.4.7.2. Stateless Session Beans	28
3.4.7.3. Singleton Session Beans	29
3.4.8. Asynchronous Invocations	29
3.4.8.1. Return Values	
3.4.9. Concurrent Access to Session Bean References	31
3.5. The Web Service Client View of a Stateless or Singleton Session Bean	31
3.5.1. Jakarta XML Web Services Clients	32
3.6. Remote and Local Client View of Session Beans Written to the Enterprise Beans 2.1 Client	
View API	33
3.6.1. Locating a Session Bean's Home Interface	33
3.6.2. Session Bean's Remote Home Interface	34
3.6.2.1. Creating a Session Object.	35
3.6.2.2. Removing a Session Object	35
3.6.3. Session Bean's Local Home Interface	35
3.6.3.1. Creating a Session Object.	36
3.6.3.2. Removing a Session Object	36
3.6.4. EJBObject and EJBLocalObject	37
3.6.5. Client view of Session Object's Life Cycle	37
3.6.5.1. References to Session Object Remote Component Interfaces	38
3.6.5.2. References to Session Object Local Component Interfaces	39
3.6.6. Creating and Using a Session Object	39
3.6.7. Object Identity	40

3.6.7.1. Stateful Session Beans	41
3.6.7.2. Stateless Session Beans	41
3.6.7.3. getPrimaryKey()	42
3.6.8. Type Narrowing	42
4. Session Bean Component Contract.	43
4.1. Overview.	43
4.2. Conversational State of a Stateful Session Bean	44
4.2.1. Instance Passivation and Conversational State	44
4.2.2. The Effect of Transaction Rollback on Conversational State	47
4.3. Protocol Between a Session Bean Instance and its Container	47
4.3.1. Required Session Bean Metadata	47
4.3.2. Dependency Injection	47
4.3.3. The SessionContext Interface	48
4.3.3.1. Use of the MessageContext Interface by Session Beans	49
4.3.4. Session Bean Lifecycle Callback Interceptor Methods	49
4.3.5. The SessionBean Interface	50
4.3.6. The Session Synchronization Notifications for Stateful Session Beans	51
4.3.7. Timeout Callbacks for Stateless and Singleton Session Beans	52
4.3.8. Business Method Delegation	53
4.3.9. Session Bean Creation	53
4.3.9.1. Stateful Session Beans	53
4.3.9.2. Stateless Session Beans	54
4.3.10. Stateful Session Bean Removal	54
4.3.11. Stateful Session Bean Timeout	54
4.3.12. Business Method Interceptor Methods for Session Beans	55
4.3.13. Serializing Session Bean Methods	55
4.3.13.1. Stateful Session Bean Concurrent Access Timeouts	56
4.3.14. Transaction Context of Session Bean Methods	56
4.4. Access in the Global JNDI Namespace	57
4.4.1. Syntax	57
4.4.1.1. java:app	58
4.4.1.2. java:module	58
4.4.2. Examples	58
4.4.2.1. Session bean exposing a single local business interface	58
4.4.2.2. Session bean exposing multiple client views	60
4.5. Asynchronous Methods	60
4.5.1. Metadata	61
4.5.2. Method Requirements	61

4.5.2.1. Return Values	. 61
4.5.2.2. Method cancellation	. 62
4.5.3. Transactions	. 62
4.5.4. Security	. 62
4.5.5. Client Exception Behavior	. 62
4.6. Stateful Session Beans	. 62
4.6.1. Stateful Session Bean Lifecycle State Diagram.	. 62
4.6.2. Operations Allowed in the Methods of a Stateful Session Bean Class	. 65
4.6.3. Dealing with Exceptions	. 70
4.6.4. Missed PreDestroy Calls	. 70
4.6.5. Disabling Passivation of Stateful Session Beans	. 70
4.6.6. Transaction Semantics of Initialization, Destruction, Activation and Passivation	. 71
4.6.7. Restrictions for Transactions	. 71
4.7. Stateless Session Beans	. 72
4.7.1. Stateless Session Bean Lifecycle State Diagram	. 73
4.7.2. Operations Allowed in the Methods of a Stateless Session Bean Class	. 73
4.7.3. Dealing with Exceptions	. 77
4.8. Singleton Session Beans	. 77
4.8.1. Singleton Session Bean Initialization	. 78
4.8.2. Singleton Session Bean Destruction	. 80
4.8.3. Transaction Semantics of Initialization and Destruction	. 80
4.8.4. Singleton Session Bean Error Handling	. 81
4.8.5. Singleton Session Bean Concurrency	. 81
4.8.5.1. Container-Managed Concurrency	. 82
4.8.5.2. Bean-Managed Concurrency	. 83
4.8.5.3. Specification of a Concurrency Management Type.	. 83
4.8.5.4. Specification of the Container-Managed Concurrency Metadata for a Bean's Methods	. 84
4.8.5.5. Concurrent Access Timeouts	. 86
4.8.6. Operations Allowed in the Methods of a Singleton Session Bean	. 86
4.9. The Responsibilities of the Bean Provider	. 89
4.9.1. Classes and Interfaces	. 89
4.9.2. Session Bean Class.	. 90
4.9.2.1. Session Bean Superclasses	. 91
4.9.3. Lifecycle Callback Interceptor Methods	. 91
4.9.4. Session Synchronization Methods	. 92
4.9.5. ejbCreate <method> Methods</method>	. 92
4.9.6. Business Methods	
4.9.7. Session Bean's Business Interface	. 93

4.9.8. Session Bean's No-Interface View	. 96
4.9.9. Session Bean's Remote Component Interface	. 96
4.9.10. Session Bean's Remote Home Interface.	. 97
4.9.11. Session Bean's Local Component Interface	. 98
4.9.12. Session Bean's Local Home Interface	. 98
4.9.13. Session Bean's Web Service Endpoint Interface	. 98
4.10. The Responsibilities of the Container Provider	. 99
4.10.1. Generation of Implementation Classes	. 99
4.10.2. Generation of WSDL	100
4.10.3. Session Business Interface Implementation Class	100
4.10.4. No-Interface View Reference Class	100
4.10.5. Session EJBHome Class	100
4.10.6. Session EJBObject Class	100
4.10.7. Session EJBLocalHome Class	101
4.10.8. Session EJBLocalObject Class	101
4.10.9. Web Service Endpoint Implementation Class	101
4.10.10. Asynchronous Client Future <v> Return Value Implementation Class</v>	101
4.10.11. Handle Classes	101
4.10.12. EJBMetaData Class	101
4.10.13. Non-reentrant Instances	101
4.10.14. Transaction Scoping, Security, Exceptions	102
4.10.15. Jakarta XML Web Services Message Handlers for Web Service Endpoints	102
4.10.16. SessionContext	102
5. Message-Driven Bean Component Contract.	104
5.1. Overview.	104
5.2. Goals	104
5.3. Client View of a Message-Driven Bean	105
5.4. Protocol Between a Message-Driven Bean Instance and its Container	106
5.4.1. Required MessageDrivenBean Metadata	106
5.4.2. The Required Message Listener Interface.	106
5.4.3. Message-Driven Bean with No-Methods Listener Interface	107
5.4.4. Dependency Injection	107
5.4.5. The MessageDrivenContext Interface	108
5.4.6. Message-Driven Bean Lifecycle Callback Interceptor Methods	108
5.4.7. The Optional MessageDrivenBean Interface	109
5.4.8. Timeout Callbacks	110
5.4.9. Message-Driven Bean Creation	110
	110

5.4.11. Serializing Message-Driven Bean Methods	
5.4.12. Concurrency of Message Processing	
5.4.13. Transaction Context of Message-Driven Bean Methods	
5.4.14. Security Context of Message-Driven Bean Methods	
5.4.15. Association of a Message-Driven Bean with a Destination or Endpoint	
5.4.16. Activation Configuration Properties	
5.4.17. Jakarta Messaging Message-Driven Beans	
5.4.17.1. Message Acknowledgment	
5.4.17.2. Message Selectors	
5.4.17.3. Destination Type	
5.4.17.4. Destination Lookup	
5.4.17.5. Connection Factory Lookup	
5.4.17.6. Subscription Durability	
5.4.17.7. Subscription Name	
5.4.17.8. Client Identifier	
5.4.18. Dealing with Exceptions	
5.4.19. Missed PreDestroy Callbacks	
5.4.20. Replying to a Jakarta Messaging Message	
5.5. Message-Driven Bean State Diagram	
5.5.1. Operations Allowed in the Methods of a Message-Driven Bean Class	
5.6. The Responsibilities of the Bean Provider	
5.6.1. Classes and Interfaces	
5.6.2. Message-Driven Bean Class	
5.6.3. Message-Driven Bean Superclasses	120
5.6.4. Message Listener Method	120
5.6.5. Message-Driven Bean with No-Methods Listener Interface	120
5.6.6. Lifecycle Callback Interceptor Methods	
5.7. The Responsibilities of the Container Provider	
5.7.1. Generation of Implementation Classes	
5.7.2. Deployment of Message-Driven Beans with No-Methods Listener Interface	
5.7.3. Deployment of Jakarta Messaging Message-Driven Beans	122
5.7.4. Request/Response Messaging Types	
5.7.5. Non-reentrant Instances	
5.7.6. Transaction Scoping, Security, Exceptions	
6. Persistence	
7. Interceptors	
7.1. Overview.	
7.2. Interceptor Life Cycle	

7.3. Business Method Interceptors	124
7.4. Timer Timeout Method Interceptors	125
7.5. Interceptors for LifeCycle Event Callbacks	125
7.6. InvocationContext	125
7.7. Exception Handling	126
7.8. Specification of Interceptors in the Deployment Descriptor	126
7.8.1. Specification of Interceptors	126
7.8.2. Binding of Interceptors to Target Classes	126
7.8.2.1. Examples	129
8. Support for Transactions	132
8.1. Overview.	132
8.1.1. Transactions	132
8.1.2. Transaction Model	133
8.1.3. Relationship to Jakarta Transactions	133
8.2. Sample Scenarios	134
8.2.1. Update of Multiple Databases	134
8.2.2. Messages Sent or Received Over Jakarta Messaging Sessions and Update of Multiple	
Databases.	134
8.2.3. Update of Databases via Multiple Enterprise Beans Servers	136
8.2.4. Client-Managed Demarcation	137
8.2.5. Container-Managed Demarcation	137
8.3. Bean Provider's Responsibilities.	139
8.3.1. Bean-Managed Versus Container-Managed Transaction Demarcation	139
8.3.1.1. Non-Transactional Execution	139
8.3.2. Isolation Levels	139
8.3.3. Enterprise Beans Using Bean-Managed Transaction Demarcation	140
8.3.3.1. getRollbackOnly and setRollbackOnly Methods	146
8.3.4. Enterprise Beans Using Container-Managed Transaction Demarcation	147
8.3.4.1. jakarta.ejb.SessionSynchronization Interface	148
8.3.4.2. jakarta.ejb.EJBContext.setRollbackOnly Method	148
8.3.4.3. jakarta.ejb.EJBContext.getRollbackOnly method	149
8.3.5. Use of Jakarta Messaging APIs in Transactions	149
8.3.6. Specification of a Bean's Transaction Management Type	149
8.3.7. Specification of the Transaction Attributes for a Bean's Methods	150
8.3.7.1. Specification of Transaction Attributes with Metadata Annotations	152
8.3.7.2. Specification of Transaction Attributes in the Deployment Descriptor	154
8.4. Application Assembler's Responsibilities	157
8.5. Deployer's Responsibilities	158

8.6. Container Provider Responsibilities	158
8.6.1. Bean-Managed Transaction Demarcation	158
8.6.2. Container-Managed Transaction Demarcation for Session Beans	161
8.6.2.1. Session Synchronization Callbacks	161
8.6.3. Container-Managed Transaction Demarcation for Business Methods	161
8.6.3.1. NOT_SUPPORTED	162
8.6.3.2. REQUIRED	162
8.6.3.3. SUPPORTS	162
8.6.3.4. REQUIRES_NEW	163
8.6.3.5. MANDATORY	163
8.6.3.6. NEVER	163
8.6.3.7. Transaction Attribute Summary	
8.6.3.8. Handling of setRollbackOnly Method	165
8.6.3.9. Handling of getRollbackOnly Method	165
8.6.3.10. Handling of getUserTransaction Method	165
8.6.3.11. Timing of Return Value Marshalling with Regard to Transaction Boundaries	165
8.6.4. Container-Managed Transaction Demarcation for Message-Driven Beans	165
8.6.5. Container-Managed Transaction Demarcation for Message Listener Methods	166
8.6.5.1. NOT_SUPPORTED	166
8.6.5.2. REQUIRED	166
8.6.5.3. Handling of setRollbackOnly Method	167
8.6.5.4. Handling of getRollbackOnly Method	167
8.6.5.5. Handling of getUserTransaction Method	167
8.6.6. Local Transaction Optimization	167
8.6.7. Handling of Methods that Run with "an unspecified transaction context"	167
8.7. Access from Multiple Clients in the Same Transaction Context	168
8.7.1. Transaction "Diamond" Scenario with an Entity Object	169
8.7.2. Container Provider's Responsibilities	170
8.7.3. Bean Provider's Responsibilities	170
8.7.4. Application Assembler and Deployer's Responsibilities	170
8.7.5. Transaction Diamonds involving Session Objects	171
9. Exception Handling	173
9.1. Overview and Concepts	173
9.1.1. Application Exceptions	173
9.1.2. Goals for Exception Handling	173
9.2. Bean Provider's Responsibilities.	174
9.2.1. Application Exceptions	174
9.2.2. System Exceptions	175

9.3. Container Provider Responsibilities	177
9.3.1. Exceptions from a Session Bean's Business Interface Methods and No-Interface View	
Methods	177
9.3.2. Exceptions from Method Invoked via Session Bean's 2.1 Client View or through Web	
Service Client View	181
9.3.3. Exceptions from AroundConstruct, PostConstruct and PreDestroy Lifecycle Callbacks	185
9.3.4. Exceptions from Message-Driven Bean Message Listener Methods	186
9.3.5. Exceptions from an Enterprise Bean's Timeout Callback Method	188
9.3.6. Exceptions from Other Container-invoked Callbacks	189
9.3.7. Non-existing Stateful Session Object	190
9.3.8. Exceptions from the Management of Container-Managed Transactions	190
9.3.9. Release of Resources	191
9.3.10. Support for Deprecated Use of java.rmi.RemoteException	191
9.4. Client's View of Exceptions.	191
9.4.1. Application Exception	192
9.4.1.1. Local and Remote Clients	192
9.4.1.2. Web Service Clients	192
9.4.2. java.rmi.RemoteException and jakarta.ejb.EJBException	193
9.4.2.1. jakarta.ejb.EJBTransactionRolledbackException,	
jakarta.ejb.TransactionRolledbackLocalException, and	
jakarta.transaction.TransactionRolledbackException	194
9.4.2.2. jakarta.ejb.EJBTransactionRequiredException,	
jakarta.ejb.TransactionRequiredLocalException, and	
jakarta.transaction.TransactionRequiredException	194
9.4.2.3. jakarta.ejb.NoSuchEJBException, jakarta.ejb.NoSuchObjectLocalException, and	
java.rmi.NoSuchObjectException	194
9.5. System Administrator's Responsibilities	195
10. Enterprise Bean Environment	196
10.1. Overview	196
10.2. Enterprise Bean's Environment as a JNDI Naming Context.	197
10.2.1. Sharing of Environment Entries	198
10.2.2. Annotations for Environment Entries	199
10.2.3. Annotations and Deployment Descriptors	200
10.3. Responsibilities by Enterprise Beans Role	201
10.3.1. Bean Provider's Responsibilities	201
10.3.2. Application Assembler's Responsibility	201
10.3.3. Deployer's Responsibility	202
10.3.4. Container Provider Responsibility	202

10.4. Simple Environment Entries	. 202
10.4.1. Bean Provider's Responsibilities	. 202
10.4.1.1. Injection of Simple Environment Entries Using Annotations	. 203
10.4.1.2. Programming Interfaces for Accessing Simple Environment Entries	. 203
10.4.1.3. Declaration of Simple Environment Entries in the Deployment Descriptor	. 205
10.4.2. Application Assembler's Responsibility	. 210
10.4.3. Deployer's Responsibility	. 211
10.4.4. Container Provider Responsibility	. 211
10.5. Enterprise Bean References	. 211
10.5.1. Bean Provider's Responsibilities	. 212
10.5.1.1. Injection of Enterprise Bean References	. 212
10.5.1.2. Enterprise Bean Reference Programming Interfaces	. 214
10.5.1.3. Declaration of Enterprise Bean References in Deployment Descriptor	. 215
10.5.2. Application Assembler's Responsibilities	. 217
10.5.2.1. Overriding Rules	. 220
10.5.3. Deployer's Responsibility	. 221
10.5.4. Container Provider's Responsibility.	. 222
10.6. Web Service References	. 222
10.7. Resource Manager Connection Factory References	. 222
10.7.1. Bean Provider's Responsibilities	. 223
10.7.1.1. Injection of Resource Manager Connection Factory References	. 223
10.7.1.2. Programming Interfaces for Resource Manager Connection Factory References	. 223
10.7.1.3. Declaration of Resource Manager Connection Factory References in Deployment	
Descriptor	. 226
10.7.1.4. Standard Resource Manager Connection Factory Types	. 228
10.7.2. Deployer's Responsibility	. 228
10.7.3. Container Provider Responsibility	. 229
10.7.4. System Administrator's Responsibility	. 230
10.8. Resource Environment References	. 230
10.8.1. Bean Provider's Responsibilities	. 230
10.8.1.1. Injection of Resource Environment References	. 231
10.8.1.2. Resource Environment Reference Programming Interfaces	. 231
10.8.1.3. Declaration of Resource Environment References in Deployment Descriptor	. 231
10.8.2. Deployer's Responsibility	. 231
10.8.3. Container Provider's Responsibility	. 232
10.9. Message Destination References	. 232
10.9.1. Bean Provider's Responsibilities	
10.9.1.1. Injection of Message Destination References	. 232

10.9.1.2. Message Destination Reference Programming Interfaces	233
10.9.1.3. Declaration of Message Destination References in Deployment Descriptor	234
10.9.2. Application Assembler's Responsibilities	236
10.9.3. Deployer's Responsibility	239
10.9.4. Container Provider's Responsibility.	239
10.10. Persistence Unit References	240
10.10.1. Bean Provider's Responsibilities	240
10.10.1.1. Injection of Persistence Unit References	240
10.10.1.2. Programming Interfaces for Persistence Unit References	240
10.10.1.3. Declaration of Persistence Unit References in Deployment Descriptor.	242
10.10.2. Application Assembler's Responsibilities	243
10.10.2.1. Overriding Rules	244
10.10.3. Deployer's Responsibility	245
10.10.4. Container Provider Responsibility	245
10.10.5. System Administrator's Responsibility	245
10.11. Persistence Context References	245
10.11.1. Bean Provider's Responsibilities	246
10.11.1.1. Injection of Persistence Context References	246
10.11.1.2. Programming Interfaces for Persistence Context References	246
10.11.1.3. Declaration of Persistence Context References in Deployment Descriptor	247
10.11.2. Application Assembler's Responsibilities	249
10.11.2.1. Overriding Rules	250
10.11.3. Deployer's Responsibility	251
10.11.4. Container Provider Responsibility	251
10.11.5. System Administrator's Responsibility	251
10.12. UserTransaction Interface	252
10.12.1. Bean Provider's Responsibility	253
10.12.2. Container Provider's Responsibility	253
10.13. ORB References.	254
10.13.1. Bean Provider's Responsibility	255
10.13.2. Container Provider's Responsibility	255
10.14. TimerService References	255
10.14.1. Bean Provider's Responsibility	255
10.14.2. Container Provider's Responsibility	255
10.15. EJBContext References	255
10.15.1. Bean Provider's Responsibility	256
10.15.2. Container Provider's Responsibility	256
10.16. Support for Other Resources and Configuration Parameters	256

11. Security Management	257
11.1. Overview	257
11.2. Bean Provider's Responsibilities	259
11.2.1. Invocation of Other Enterprise Beans	259
11.2.2. Resource Access	259
11.2.3. Access of Underlying OS Resources	259
11.2.4. Programming Style Recommendations	259
11.2.5. Programmatic Access to Caller's Security Context	260
11.2.5.1. Use of getCallerPrincipal	260
11.2.5.2. Use of isCallerInRole	262
11.2.5.3. Declaration of Security Roles Referenced from the Bean's Code.	263
11.3. Responsibilities of the Bean Provider and/or Application Assembler	265
11.3.1. Security Roles	266
11.3.2. Method Permissions	268
11.3.2.1. Specification of Method Permissions with Metadata Annotations	269
11.3.2.2. Specification of Method Permissions in the Deployment Descriptor	270
11.3.2.3. Unspecified Method Permissions	273
11.3.3. Linking Security Role References to Security Roles	273
11.3.4. Specification of Security Identities in the Deployment Descriptor	274
11.3.4.1. Run-as	275
11.4. Deployer's Responsibilities	276
11.4.1. Security Domain and Principal Realm Assignment	277
11.4.2. Assignment of Security Roles	277
11.4.3. Principal Delegation	277
11.4.4. Security Management of Resource Access	278
11.4.5. General Notes on Deployment Descriptor Processing	278
11.5. Enterprise Beans Client Responsibilities	278
11.6. Container Provider's Responsibilities	279
11.6.1. Deployment Tools	279
11.6.2. Security Domain(s)	279
11.6.3. Security Mechanisms	279
11.6.4. Passing Principals on Enterprise Beans Calls	280
11.6.5. Security Methods in jakarta.ejb.EJBContext	280
11.6.6. Secure Access to Resource Managers.	281
11.6.7. Principal Mapping	281
11.6.8. System Principal	281
11.6.9. Runtime Security Enforcement	281
11.6.10. Audit Trail	282

11.7. System Administrator's Responsibilities	282
11.7.1. Security Domain Administration	282
11.7.2. Principal Mapping	283
11.7.3. Audit Trail Review	283
12. Timer Service	284
12.1. Overview	284
12.2. Bean Provider's View of the Timer Service	284
12.2.1. Calendar-Based Time Expressions	286
12.2.1.1. Calendar-Based Time Expression Attributes	286
12.2.1.2. Attribute Syntax	287
12.2.1.3. Expression Rules	289
12.2.1.4. Examples	289
12.2.2. Automatic Timer Creation	291
12.2.3. Non-persistent Timers	292
12.2.4. The TimerService Interface	292
12.2.4.1. Example	294
12.2.5. Timeout Callback Methods	294
12.2.5.1. Timeout Callbacks for Programmatic Timers	295
12.2.5.2. Timeout Callbacks for Automatically Created Timers	295
-	
12.2.5.3. Timeout Callback Method Requirements	295
12.2.5.3. Timeout Callback Method Requirements	
-	297
12.2.6. The Timer and TimerHandle Interfaces	297 297
12.2.6. The Timer and TimerHandle Interfaces 12.2.7. Timer Identity	297 297 297
12.2.6. The Timer and TimerHandle Interfaces 12.2.7. Timer Identity 12.2.8. Transactions	
12.2.6. The Timer and TimerHandle Interfaces 12.2.7. Timer Identity 12.2.8. Transactions 12.3. Bean Provider's Responsibilities	
 12.2.6. The Timer and TimerHandle Interfaces 12.2.7. Timer Identity 12.2.8. Transactions 12.3. Bean Provider's Responsibilities 12.3.1. Enterprise Bean Class 	
 12.2.6. The Timer and TimerHandle Interfaces 12.2.7. Timer Identity 12.2.8. Transactions. 12.3. Bean Provider's Responsibilities 12.3.1. Enterprise Bean Class 12.3.2. TimerHandle 	297 297 297 297 298 298 298 298 298 298
 12.2.6. The Timer and TimerHandle Interfaces 12.2.7. Timer Identity 12.2.8. Transactions 12.3. Bean Provider's Responsibilities 12.3.1. Enterprise Bean Class 12.3.2. TimerHandle 12.4. Container's Responsibilities 	297 297 297 298 298 298 298 298 298 298 298
 12.2.6. The Timer and TimerHandle Interfaces 12.2.7. Timer Identity 12.2.8. Transactions 12.3. Bean Provider's Responsibilities 12.3.1. Enterprise Bean Class 12.3.2. TimerHandle 12.4. Container's Responsibilities. 12.4.1. TimerService, Timer, and TimerHandle Interfaces 	
 12.2.6. The Timer and TimerHandle Interfaces 12.2.7. Timer Identity 12.2.8. Transactions 12.3. Bean Provider's Responsibilities 12.3.1. Enterprise Bean Class 12.3.2. TimerHandle 12.4. Container's Responsibilities 12.4.1. TimerService, Timer, and TimerHandle Interfaces 12.4.2. Automatic Timers 	
 12.2.6. The Timer and TimerHandle Interfaces 12.2.7. Timer Identity 12.2.8. Transactions. 12.3. Bean Provider's Responsibilities 12.3.1. Enterprise Bean Class 12.3.2. TimerHandle 12.4. Container's Responsibilities. 12.4.1. TimerService, Timer, and TimerHandle Interfaces 12.4.2. Automatic Timers 12.4.3. Timer Expiration and Timeout Callback Method 	
 12.2.6. The Timer and TimerHandle Interfaces 12.2.7. Timer Identity 12.2.8. Transactions 12.3. Bean Provider's Responsibilities 12.3.1. Enterprise Bean Class 12.3.2. TimerHandle 12.4. Container's Responsibilities. 12.4.1. TimerService, Timer, and TimerHandle Interfaces 12.4.2. Automatic Timers 12.4.3. Timer Expiration and Timeout Callback Method 12.4.4. Timer Cancellation 	
 12.2.6. The Timer and TimerHandle Interfaces 12.2.7. Timer Identity 12.2.8. Transactions 12.3. Bean Provider's Responsibilities 12.3.1. Enterprise Bean Class 12.3.2. TimerHandle 12.4. Container's Responsibilities. 12.4.1. TimerService, Timer, and TimerHandle Interfaces 12.4.2. Automatic Timers 12.4.3. Timer Expiration and Timeout Callback Method 12.4.4. Timer Cancellation 13. Deployment Descriptor. 	297 297 297 298 298 298 298 298 298 298 299 299 299
 12.2.6. The Timer and TimerHandle Interfaces 12.2.7. Timer Identity 12.2.8. Transactions. 12.3. Bean Provider's Responsibilities 12.3.1. Enterprise Bean Class 12.3.2. TimerHandle 12.4. Container's Responsibilities. 12.4.1. TimerService, Timer, and TimerHandle Interfaces 12.4.2. Automatic Timers. 12.4.3. Timer Expiration and Timeout Callback Method 12.4.4. Timer Cancellation 13. Deployment Descriptor. 13.1. Overview 	 297 297 297 298 298 298 298 298 298 298 299 299 299 301 301 302
 12.2.6. The Timer and TimerHandle Interfaces 12.2.7. Timer Identity 12.2.8. Transactions. 12.3. Bean Provider's Responsibilities 12.3.1. Enterprise Bean Class 12.3.2. TimerHandle 12.4. Container's Responsibilities. 12.4.1. TimerService, Timer, and TimerHandle Interfaces 12.4.2. Automatic Timers 12.4.3. Timer Expiration and Timeout Callback Method 12.4.4. Timer Cancellation 13. Deployment Descriptor. 13.1. Overview 13.2. Bean Provider's Responsibilities 	
 12.2.6. The Timer and TimerHandle Interfaces 12.2.7. Timer Identity 12.2.8. Transactions 12.3. Bean Provider's Responsibilities 12.3.1. Enterprise Bean Class 12.3.2. TimerHandle 12.4. Container's Responsibilities 12.4.1. TimerService, Timer, and TimerHandle Interfaces 12.4.2. Automatic Timers 12.4.3. Timer Expiration and Timeout Callback Method 12.4.4. Timer Cancellation 13. Deployment Descriptor. 13.1. Overview 13.2. Bean Provider's Responsibilities 13.3. Application Assembler's Responsibility 	 297 297 297 298 298 298 298 298 298 299 299 299 299 301 302 305 308

14.1. Overview	380
14.2. Deployment Descriptor	380
14.3. Packaging Requirements	381
14.4. Enterprise Beans Packaged in a .war file	381
14.4.1. Class Loading	382
14.4.2. Component Environment	382
14.4.3. Visibility of the Local Client View	382
14.4.4. Ejb-names	382
14.4.5. Example	383
14.5. Deployment Descriptor and Annotation Processing	383
14.5.1. Ejb-jar Deployment Descriptor and Annotation Processing	383
14.5.2war Deployment Descriptor and Annotation Processing	383
14.6. The Client View and the ejb-client JAR File	384
14.7. Requirements for Clients	385
14.8. Example	385
15. Runtime Environment	387
15.1. Enterprise Beans Lite and Other Enterprise Beans API Groups	387
15.1.1. Support for Other Enterprise Beans API Groups in an Enterprise Beans Lite Containe	er 390
15.1.2. Integration with Other Technologies	391
15.2. Bean Provider's Responsibilities	391
15.2.1. APIs Provided by Container	391
15.2.2. Programming Restrictions	391
15.3. Container Provider's Responsibility	393
15.3.1. Enterprise Beans Interfaces and Annotations Requirements	394
15.3.2. JNDI Requirements	395
15.3.3. Jakarta Transactions API Requirements	395
15.3.4. JDBC™ API Requirements	396
15.3.5. Jakarta Messaging API Requirements	396
15.3.6. Argument Passing Semantics	397
15.3.7. Other Requirements	398
16. Compatibility and Migration	399
16.1. Support for Existing Applications.	399
16.2. Default Stateful Session Bean Concurrency Behavior	399
16.3. Default Application Exception Subclassing Behavior	399
16.4. Interoperability of Enterprise Beans 3.2 and Earlier Components	399
16.4.1. Clients written to the Enterprise Beans 2.x APIs	400
16.4.2. Clients written to the Enterprise Beans 3.x API.	400
16.4.3. Combined use of Enterprise Beans 2.x and Enterprise Beans 3.x persistence APIs	400

16.5. Adapting Enterprise Beans 3.x Session Beans to Earlier Client Views	400
16.5.1. Stateless Session Beans	401
16.5.2. Stateful Session Beans	
17. Embeddable Usage	403
17.1. Overview	403
17.2. Bootstrapping API.	403
17.2.1. EJBContainer	403
17.2.2. Standard Initialization Properties	405
17.2.2.1. jakarta.ejb.embeddable.provider	405
17.2.2.2. jakarta.ejb.embeddable.modules	405
17.2.2.3. jakarta.ejb.embeddable.appName	405
17.2.3. Looking Up Session Bean References.	406
17.2.4. Embeddable Container Shutdown	406
17.3. Embeddable Container Provider's Responsibilities	406
17.3.1. Runtime Environment.	407
17.3.2. Naming Lookups	407
17.3.3. Embeddable Container Bootstrapping	407
17.3.4. Concrete jakarta.ejb.embeddable.EJBContainer Implementation Class	408
18. Responsibilities of Enterprise Beans Roles	409
18.1. Bean Provider's Responsibilities	409
18.1.1. API Requirements	409
18.1.2. Packaging Requirements.	409
18.2. Application Assembler's Responsibilities	409
18.3. Container Provider's Responsibilities	409
18.4. Deployer's Responsibilities	409
18.5. System Administrator's Responsibilities.	
18.6. Client Programmer's Responsibilities	
Related Documents.	
Appendix A: Revision History	
A.1. Public Draft	413
A.2. Final Release Candidate	
A.3. Final Release	

Specification: Jakarta® Enterprise Beans, Core Features

Version: 4.0

Status: Final

Release: November 05, 2020

Copyright

Copyright © 2018, 2020 Eclipse Foundation. https://www.eclipse.org/legal/efsl.php

Eclipse Foundation Specification License

By using and/or copying this document, or the Eclipse Foundation document from which this statement is linked, you (the licensee) agree that you have read, understood, and will comply with the following terms and conditions:

Permission to copy, and distribute the contents of this document, or the Eclipse Foundation document from which this statement is linked, in any medium for any purpose and without fee or royalty is hereby granted, provided that you include the following on ALL copies of the document, or portions thereof, that you use:

- link or URL to the original Eclipse Foundation document.
- All existing copyright notices, or if one does not exist, a notice (hypertext is preferred, but a textual representation is permitted) of the form: "Copyright © [\$date-of-document] Eclipse Foundation, Inc. <
 <
 url to this license>>"

Inclusion of the full text of this NOTICE must be provided. We request that authorship attribution be provided in any software, documents, or other items or products that you create pursuant to the implementation of the contents of this document, or any portion thereof.

No right to create modifications or derivatives of Eclipse Foundation documents is granted pursuant to this license, except anyone may prepare and distribute derivative works and portions of this document in software that implements the specification, in supporting materials accompanying such software, and in documentation of such software, PROVIDED that all such works include the notice below. HOWEVER, the publication of derivative works of this document for use as a technical specification is expressly prohibited.

The notice is:

"Copyright © [\$date-of-document] Eclipse Foundation. This software or document includes material copied from or derived from [title and URI of the Eclipse Foundation specification document]."

Disclaimers

THIS DOCUMENT IS PROVIDED "AS IS," AND THE COPYRIGHT HOLDERS AND THE ECLIPSE FOUNDATION MAKE NO REPRESENTATIONS OR WARRANTIES, EXPRESS OR IMPLIED, INCLUDING, BUT NOT LIMITED TO, WARRANTIES OF MERCHANTABILITY, FITNESS FOR A PARTICULAR PURPOSE, NON-INFRINGEMENT, OR TITLE; THAT THE CONTENTS OF THE DOCUMENT ARE SUITABLE FOR ANY PURPOSE; NOR THAT THE IMPLEMENTATION OF SUCH CONTENTS WILL NOT INFRINGE ANY THIRD PARTY PATENTS, COPYRIGHTS, TRADEMARKS OR OTHER RIGHTS. THE COPYRIGHT HOLDERS AND THE ECLIPSE FOUNDATION WILL NOT BE LIABLE FOR ANY DIRECT, INDIRECT, SPECIAL OR CONSEQUENTIAL DAMAGES ARISING OUT OF ANY USE OF THE DOCUMENT OR THE PERFORMANCE OR IMPLEMENTATION OF THE CONTENTS THEREOF.

The name and trademarks of the copyright holders or the Eclipse Foundation may NOT be used in advertising or publicity pertaining to this document or its contents without specific, written prior permission. Title to copyright in this document will at all times remain with copyright holders.

Chapter 1. Introduction

This is the specification of the Jakarta® Enterprise Beans architecture. The Enterprise Beans architecture is an architecture for the development and deployment of component-based business applications. Applications written using the Enterprise Beans architecture are scalable, transactional, and multi-user secure. These applications may be written once, and then deployed on any server platform that supports the Enterprise Beans specification.

1.1. Target Audience

The target audiences for this specification are the vendors of transaction processing platforms, vendors of enterprise application tools, and other vendors who want to support the Enterprise Beans technology in their products.

Many concepts described in this document are system-level issues that are transparent to the Enterprise Beans application programmer.

1.2. What is New in This Release

The Enterprise Beans 4.0 specification is a breaking change from prior Enterprise Beans specifications delivering a namespace change from javax to jakarta across the API along with removal of deprecated APIs.

- All javax.ejb namespace/packages have been renamed to jakarta.ejb.
- Removed the methods relying on java.security.Identity which has been removed from the Java 14.
- Removed the methods relying on Jakarta XML RPC to reflect the removal of XML RPC from the Jakarta EE 9 Platform.
- *Removed the deprecated* EJBContext.getEnvironment() *method.*
- Removed the "Support for Distributed Interoperability" to reflect the removal of CORBA from Java 11 and the Jakarta EE 9 Platform.
- Marked the Enterprise Beans 2.x API Group as "Optional".
- @Schedule annotation is now repeatable.

1.3. What was New in Jakarta Enterprise Beans 3.2

The Jakarta Enterprise Beans 3.2 [27] architecture is the first official release from the Eclipse Foundation under the specification's new name of "Jakarta Enterprise Beans" after the successful donation of Enterprise JavaBeans by Oracle.

The Jakarta Enterprise Beans 3.2 release is identical to Enterprise JavaBeans 3.2 and only differs by name and license.

1.4. What was New in Enterprise JavaBeans 3.2

The Enterprise JavaBeans 3.2 [1] architecture extends Enterprise JavaBeans to include the following new functionality and simplifications to the earlier Enterprise JavaBeans APIs:

- Made support for the following features optional in this release and moved their description to a separate Enterprise JavaBeans Optional Features [2] document:
 - Enterprise JavaBeans 2.1 and earlier Entity Bean Component Contract for Container-Managed Persistence
 - Enterprise JavaBeans 2.1 and earlier Entity Bean Component Contract for Bean-Managed Persistence
 - Client View of an Enterprise JavaBeans 2.1 and earlier Entity Bean
 - Enterprise JavaBeans QL: Query Language for Container-Managed Persistence Query Methods
 - Jakarta XML RPC Based Web Service Endpoints
 - Jakarta XML RPC Web Service Client View
- Enhanced message-driven beans contract with a no-methods message listener interface to expose all public methods as message listener methods.
- Defined the Enterprise JavaBeans API Groups with clear rules for an Enterprise JavaBeans Lite Container to support other API groups.
- Added container provided security role named "**" to indicate any authenticated caller independent of the actual role name.
- Extended the Enterprise JavaBeans Lite Group to include local asynchronous session bean invocations and non-persistent Enterprise JavaBeans Timer Service.
- Added an option for the lifecycle callback interceptor methods of stateful session beans to be executed in a transaction context determined by the lifecycle callback method's transaction attribute.
- Introduced an option to disable passivation of stateful session beans.
- Enhanced the TimerService API to access all active timers in the Enterprise JavaBeans module.
- Enhanced the embeddable EJBContainer to implement AutoCloseable interface.
- *Removed restrictions on* jakarta.ejb.Timer *and* jakarta.ejb.TimerHandle *that required references to be used only inside a bean.*
- Relaxed default rules for a session bean to designate its implemented interfaces as local or as remote business interfaces.
- Enhanced the list of standard Jakarta® Messaging MDB activation properties.
- Simplified requirements for definition of a security role using the ejb deployment descriptor.
- Removed restriction on obtaining the current class loader; replaced 'must not' with 'should exercise caution' when using the Java I/O package.

1.5. What was New in Enterprise JavaBeans 3.1

The Enterprise JavaBeans 3.1 [28] architecture extended Enterprise JavaBeans to include the following new functionality and simplifications to the earlier Enterprise JavaBeans APIs:

- A simplified local view that provides session bean access without a separate local business interface.
- Packaging and deployment of Enterprise JavaBeans components directly in a .war file without an ejbjar file.
- An embeddable API for executing Enterprise JavaBeans components within a Java SE environment.
- A singleton session bean component that provides easy access to shared state as well as application startup and shutdown callbacks.
- Automatically created Enterprise JavaBeans Timers.
- Calendar-based Enterprise JavaBeans Timer expressions.
- Asynchronous session bean invocations.
- The definition of a lightweight subset of Enterprise JavaBeans functionality that is provided within the Jakarta® EE Web Profile.
- A portable global JNDI name syntax for looking up Enterprise JavaBeans components.

1.5.1. What was New in Enterprise JavaBeans 3.0

The Enterprise JavaBeans 3.0 [29] architecture extended Enterprise JavaBeans to include the following new functionality and simplifications to the earlier Enterprise JavaBeans APIs:

- Definition of the Java language metadata annotations that can be used to annotate Enterprise JavaBeans applications. These metadata annotations are targeted at simplifying the developer's task, at reducing the number of program classes and interfaces the developer is required to implement, and at eliminating the need for the developer to provide an Enterprise JavaBeans deployment descriptor.
- Specification of programmatic defaults, including for metadata, to reduce the need for the developer to specify common, expected behaviors and requirements on the Enterprise JavaBeans container. A "configuration by exception" approach is taken whenever possible.
- Encapsulation of environmental dependencies and JNDI access through the use of annotations, dependency injection mechanisms, and simple lookup mechanisms.
- Simplification of the enterprise bean types.
- Elimination of the requirement for Enterprise JavaBeans component interfaces for session beans. The required business interface for a session bean can be a plain Java interface rather than an EJBObject, EJBLocalObject, or java.rmi.Remote interface.
- Elimination of the requirement for home interfaces for session beans.
- Simplification of entity persistence through the Jakarta® Persistence [3]. Support for light-weight domain modeling, including inheritance and polymorphism.

- Specification of Java language metadata annotations and XML deployment descriptor elements for the object/relational mapping of persistent entities [3].
- A query language for Jakarta Persistence that is an extension to Enterprise JavaBeans QL, with addition of projection, explicit inner and outer join operations, bulk update and delete, subqueries, and group-by. Addition of a dynamic query capability and support for native SQL queries.
- An interceptor facility for session beans and message-driven beans.
- Reduction of the requirements for usage of checked exceptions.
- Elimination of the requirement for the implementation of callback interfaces.

1.6. Acknowledgements

The Enterprise Beans 4.0 specification work was done under the Jakarta EE Specification Process (JESP).

1.7. Acknowledgements for Enterprise JavaBeans 3.2

The Enterprise JavaBeans 3.2 specification work was conducted as part of JSR-345 under the Java Community Process Program. This specification is the result of the collaborative work of the members of the Enterprise JavaBeans 3.2 Expert Group: Caucho Technology, Inc: Reza Rahman; IBM: Jeremy Bauer; Oracle: Marina Vatkina, Linda DeMichiel; OW2: Florent Benoit; Pramati Technologies: Ravikiran Noothi; RedHat: Pete Muir, Carlo de Wolf; TmaxSoft, Inc.: Miju Byon; individual members: Adam Bien; David Blevins; Antonio Goncalves; Stefan Heldt; Richard Hightower, Jean-Louis Monteiro.

1.8. Organization of the Specification Documents

This specification is organized into the following documents:

- Enterprise Beans Core Features
- Enterprise Beans Optional Features

This Enterprise Beans Core Features document defines the contracts and requirements for the use and implementation of Enterprise Beans. These contracts include those for the Enterprise Beans 4.0 API, as well as for the earlier Enterprise Beans API that is required to be supported in this release. See Runtime Environment for coverage of the Enterprise Beans API requirements.

The Enterprise Beans Optional Features document [2] defines the contracts and requirements for the use and implementation of features support for which has been made optional as of Enterprise JavaBeans, 3.2. These contracts are separated from the core contracts requirements of the Enterprise JavaBeans 3.1 specification.

1.9. Document Conventions

The regular font is used for information that is prescriptive by the Enterprise Beans specification.

The italic font is used for paragraphs that contain descriptive information, such as notes describing typical use, or notes clarifying the text with prescriptive specification.

The monospace font is used for code examples.

Chapter 2. Overview

2.1. Overall Goals

The Enterprise Beans architecture has the following goals:

- The Enterprise Beans architecture will be the standard component architecture for building objectoriented business applications in the Java[™] programming language.
- The Enterprise Beans architecture will support the development, deployment, and use of distributed business applications in the Java™ programming language.
- The Enterprise Beans architecture will support the development, deployment, and use of web services.
- The Enterprise Beans architecture will make it easy to write applications: application developers will not have to understand low-level transaction and state management details, multi-threading, connection pooling, or other complex low-level APIs.
- Enterprise Beans applications will follow the Write Once, Run Anywhere[™] philosophy of the Java programming language. An enterprise bean can be developed once, and then deployed on multiple platforms without recompilation or source code modification.
- The Enterprise Beans architecture will address the development, deployment, and runtime aspects of an enterprise application's life cycle.
- The Enterprise Beans architecture will define the contracts that enable tools from multiple vendors to develop and deploy components that can interoperate at runtime.
- The Enterprise Beans architecture will make it possible to build applications by combining components developed using tools from different vendors.
- The Enterprise Beans architecture will provide interoperability between enterprise beans and Jakarta *EE* components as well as non-Java programming language applications.
- The Enterprise Beans architecture will be compatible with existing server platforms. Vendors will be able to extend their existing products to support Enterprise Beans.
- The Enterprise Beans architecture will be compatible with other Java programming language APIs.
- The Enterprise Beans architecture will be compatible with the CORBA protocols.

The purpose of the Enterprise Beans 4.0 release is both to continue to achieve these goals and to improve the Enterprise Beans architecture by reducing its complexity from the enterprise application developer's point of view.

2.2. Enterprise Beans Roles

The Enterprise Beans architecture defines six distinct roles in the application development and deployment life cycle. Each Enterprise Beans role may be performed by a different party. The Enterprise Beans architecture specifies the contracts that ensure that the product of each Enterprise Beans role is

compatible with the product of the other Enterprise Beans roles. The Enterprise Beans specification focuses on those contracts that are required to support the development and deployment of enterprise beans.

In some scenarios, a single party may perform several Enterprise Beans Roles. For example, the Container Provider and the Server Provider may be the same vendor. Or a single programmer may perform the roles of the Bean Provider and the Application Assembler.

The following sections define the six Enterprise Beans roles.^[1]

2.2.1. Enterprise Bean Provider

The Enterprise Bean Provider (Bean Provider for short) is the producer of enterprise beans. His or her output is a set of one or more enterprise beans. These beans may be contained in a ejb-jar or may be contained directly in a .war file. The Bean Provider is responsible for the Java classes that implement the enterprise beans' business methods; the definition of the beans' client view interfaces, if any; and the declarative specification of the beans' metadata. The beans' metadata may take the form of metadata annotations applied to the bean classes and/or an external XML deployment descriptor. The beans' metadata—whether expressed in metadata annotations or in the deployment descriptor—includes the structural information of the enterprise beans and declares all the enterprise beans' external dependencies (e.g. the names and types of resources that the enterprise beans use).

The Enterprise Bean Provider is typically an application domain expert. The Bean Provider develops reusable enterprise beans that typically implement business tasks or business entities.

The Bean Provider is not required to be an expert at system-level programming. Therefore, the Bean Provider usually does not program transactions, concurrency, security, distribution, or other services into the enterprise beans. The Bean Provider relies on the container for these services.

A Bean Provider of multiple enterprise beans often performs the role of the Application Assembler.

2.2.2. Application Assembler

The Application Assembler combines enterprise beans into larger deployable application units. The input to the Application Assembler is a set of enterprise beans, their interfaces, and metadata, as produced by the Bean Provider(s). The Bean Provider's output may also simply be un-assembled enterprise beans that must be packaged in an ejb-jar file or .war file. The Application Assembler may insert the application assembly instructions into the deployment descriptors. The Application Assembler will create one or more ejb-jar and/or .war files from the input artifacts together with their application assembly instructions as needed.

All of the input could be combined into a single output ejb-jar file or .war file. Similarly, the input could also be split into multiple output ejb-jar and/or .war files. For example, the Application Assembler could combine ejb1.jar and ejb2.jar into ejb3.jar, combine ejb1.jar and web1.war into web2.war, split ejb1.jar into ejb2.jar and ejb3.jar, split web1.war into ejb1.jar and web2.jar, and so forth. Each output

ejb-jar file or .war file is either a deployment unit intended for the Deployer or a partially assembled application that is intended for another Application Assembler.

The Application Assembler can also combine enterprise beans with other types of application components when composing an application.

The Enterprise Beans specification describes the case in which the application assembly step occurs before the deployment of the enterprise beans. However, the Enterprise Beans architecture does not preclude the case that application assembly is performed after the deployment of all or some of the enterprise beans.

The Application Assembler is a domain expert who composes applications that use enterprise beans. The Application Assembler works with the enterprise beans' metadata annotations and/or deployment descriptor and the enterprise beans' client-view contract. Although the Assembler must be familiar with the functionality provided by the enterprise beans' client-view, he or she does not need to have any knowledge of the enterprise beans' implementation.

2.2.3. Deployer

The Deployer takes one or more ejb-jar files and/or .war file produced by a Bean Provider or Application Assembler and deploys the enterprise beans contained in the ejb-jar files or .war files in a specific operational environment. The operational environment includes an Enterprise Beans container and server.

The Deployer must resolve all the external dependencies declared by the Bean Provider (e.g. the Deployer must ensure that all resource manager connection factories used by the enterprise beans are present in the operational environment, and he or she must bind them to the resource manager connection factory references declared in the metadata annotations or deployment descriptor), and must follow the application assembly instructions defined by the Application Assembler. To perform his or her role, the Deployer uses tools provided by the Container Provider.

The Deployer's output is a set of enterprise beans (or an assembled application that includes enterprise beans) that have been customized for the target operational environment, and that are deployed in a specific Enterprise Beans container.

The Deployer is an expert at a specific operational environment and is responsible for the deployment of enterprise beans. For example, the Deployer is responsible for mapping the security roles defined by the Bean Provider or Application Assembler to the user groups and accounts that exist in the operational environment in which the enterprise beans are deployed.

The Deployer uses tools supplied by the Container Provider to perform the deployment tasks. The deployment process is typically two-stage:

- The Deployer first generates the additional classes and interfaces that enable the container to manage the enterprise beans at runtime. These classes are container-specific.
- The Deployer performs the actual installation of the enterprise beans and the additional classes and

interfaces into the Enterprise Beans container.

In some cases, a qualified Deployer may customize the business logic of the enterprise beans at their deployment. Such a Deployer would typically use the Container Provider's tools to write relatively simple application code that wraps the enterprise beans' business methods.

2.2.4. Enterprise Beans Server Provider

The Enterprise Beans Server Provider (Server Provider for short) is a specialist in the area of distributed transaction management, distributed objects, and other lower-level system-level services.

The current Enterprise Beans architecture assumes that the Server Provider and the Container Provider roles are the same vendor. Therefore, it does not define any interface requirements for the Server Provider.

2.2.5. Enterprise Beans Container Provider

The Enterprise Beans Container Provider (Container Provider for short) provides:

- The deployment tools necessary for the deployment of enterprise beans.
- The runtime support for the deployed enterprise bean instances.

From the perspective of the enterprise beans, the container is a part of the target operational environment. The container runtime provides the deployed enterprise beans with transaction and security management, network distribution of remote clients, scalable management of resources, and other services that are generally required as part of a manageable server platform.

The "Enterprise Beans Container Provider's responsibilities" defined by the Enterprise Beans architecture are meant to be requirements for the implementation of the Enterprise Beans container and server. Since the Enterprise Beans specification does not architect the interface between the Enterprise Beans container and server, it is left up to the vendor how to split the implementation of the required functionality between the Enterprise Beans container and server.

The expertise of the Container Provider is system-level programming, possibly combined with some application-domain expertise. The focus of a Container Provider is on the development of a scalable, secure, transaction-enabled container that is integrated with an Enterprise Beans server. The Container Provider insulates the enterprise bean from the specifics of an underlying Enterprise Beans server by providing a simple, standard API between the enterprise bean and the container. This API is the Enterprise Beans component contract.

The Container Provider typically provides support for versioning the installed enterprise bean components. For example, the Container Provider may allow enterprise bean classes to be upgraded without invalidating existing clients or losing existing enterprise bean objects.

The Container Provider typically provides tools that allow the System Administrator to monitor and manage the container and the beans running in the container at runtime.

2.2.6. System Administrator

The System Administrator is responsible for the configuration and administration of the enterprise's computing and networking infrastructure that includes the Enterprise Beans server and container. The System Administrator is also responsible for overseeing the well-being of the deployed enterprise beans applications at runtime.

2.3. Enterprise Beans

Enterprise Beans is an architecture for component-based transaction-oriented enterprise applications.

2.3.1. Characteristics of Enterprise Beans

The essential characteristics of an enterprise bean are:

- An enterprise bean typically contains business logic that operates on the enterprise's data.
- An enterprise bean's instances are managed at runtime by a container.
- An enterprise bean can be customized at deployment time by editing its environment entries.
- Various service information, such as transaction and security attributes, may be specified together with the business logic of the enterprise bean class in the form of metadata annotations, or separately, in an XML deployment descriptor. This service information may be extracted and managed by tools during application assembly and deployment.
- Client access is mediated by the container in which the enterprise bean is deployed.
- If an enterprise bean uses only the services defined by the Enterprise Beans specification, the enterprise bean can be deployed in any compliant Enterprise Beans container. Specialized containers can provide additional services beyond those defined by the Enterprise Beans specification. An enterprise bean that depends on such a service can be deployed only in a container that supports that service.
- An enterprise bean can be included in an assembled application without requiring source code changes or recompilation of the enterprise bean.
- The Bean Provider defines a client view of an enterprise bean. The Bean Provider can manually define the client view or it can be generated automatically by application development tools. The client view is unaffected by the container and server in which the bean is deployed. This ensures that both the beans and their clients can be deployed in multiple execution environments without changes or recompilation.

2.3.2. Flexible Model

The enterprise bean architecture is flexible enough to implement the following:

- An object that represents a stateless service.
- An object that represents a stateless service and that implements a web service endpoint.

- An object that represents a stateless service and whose invocation is asynchronous, driven by the arrival of messages.
- An object that represents a conversational session with a particular client. Such session objects automatically maintain their conversational state across multiple client-invoked methods.

Enterprise beans that are remotely accessible components are intended to be relatively coarse-grained business objects or services (e.g. shopping cart, stock quote service). In general, fine-grained objects should not be modeled as remotely accessible components.

Although the state management protocol defined by the Enterprise Beans architecture is simple, it provides an enterprise bean developer great flexibility in managing a bean's state.

2.4. Enterprise Bean Object Types

The Enterprise Beans architecture defines the following types of enterprise bean objects:

- Session objects.
- Message-driven objects.
- Entity objects (optional).

Support for session objects and message-driven objects is required by this specification.

Earlier versions of the Enterprise Beans specification required support for entity bean components (not to be confused with the light-weight persistent entities defined by the Jakarta Persistence). Support for entity bean components has been made optional for an implementation as of the 3.2 version of the Enterprise Beans specification and is described in the Enterprise Beans Optional Features document [2].

2.4.1. Session Objects

A typical session object has the following characteristics:

- Executes on behalf of a single client.
- Can be transaction-aware.
- Updates shared data in an underlying database.
- Does not represent directly shared data in the database, although it may access and update such data.
- May be relatively short-lived, or may have the same lifetime as that of the application.
- Is removed when the Enterprise Beans container crashes. The client has to re-establish a new session object to continue computation.

A typical Enterprise Beans container provides a scalable runtime environment to execute a large number of session objects concurrently.

The Enterprise Beans specification defines **stateful**, **stateless**, and **singleton** session beans. There are

differences in the API between stateful session beans, stateless session beans, and singleton session beans.

2.4.2. Message-Driven Objects

A typical message-driven object has the following characteristics:

- Executes upon receipt of a single client message.
- Is asynchronously invoked.
- Can be transaction-aware.
- May update shared data in an underlying database.
- Does not represent directly shared data in the database, although it may access and update such data.
- Is relatively short-lived.
- Is stateless.
- Is removed when the Enterprise Beans container crashes. The container has to re-establish a new message-driven object to continue computation.

A typical Enterprise Beans container provides a scalable runtime environment to execute a large number of message-driven objects concurrently.

2.4.3. Entity Objects (Optional)

A typical entity object has the following characteristics:

- Is part of a domain model, providing an object view of data in the database.
- Can be long-lived (lives as long as the data in the database).
- The entity and its primary key survive the crash of the Enterprise Beans container. If the state of an entity was being updated by a transaction at the time the container crashed, the entity's state is restored to the state of the last committed transaction when the entity is next retrieved.

See the Enterprise Beans Optional Features [2] document for details.

2.5. Mapping to Web Service Protocols

To support web service interoperability, the Enterprise Beans specification requires compliant implementations to support XML-based web service invocations using WSDL and SOAP or plain XML over HTTP in conformance with the requirements of the Jakarta® XML Web Services [4], Jakarta® Enterprise Web Services [5], and Jakarta® Web Services Metadata [6] specifications.

2.6. Pruning the Enterprise Beans API

The Jakarta® EE Platform adopted the process defined by the Java SE group for "pruning" technologies from the platform in a careful and orderly way that minimizes the impact to developers using these

technologies while allowing the platform to grow even stronger.

The result of pruning a feature is not the actual deletion of the feature but rather the conversion of the feature from a required part of the Enterprise Beans API into an optional part of the Enterprise Beans API. No actual removal from the specification occurs, although the feature may be removed from products at the choice of the product vendor.

Support for the following features has been made optional in the Enterprise Beans specification as of the 3.2 release and the content of the related chapters had been moved to the separate Enterprise Beans Optional Features document [2]. An implementation of this specification is therefore not required to support any of these features. However, if an implementation chooses to implement an optional feature, it must do so in accordance with the requirements of this specification.

- Enterprise Beans 2.1 and earlier Entity Bean Component Contract for Container-Managed Persistence
- Enterprise Beans 2.1 and earlier Entity Bean Component Contract for Bean-Managed Persistence
- Client View of an Enterprise Beans 2.1 and earlier Entity Bean
- Enterprise Beans QL: Enterprise Beans Query Language for Container-Managed Persistence Query Methods

2.7. Relationship to Jakarta Managed Beans

The *Jakarta*® *Managed Beans* [7] defines the minimal requirements for container-managed objects, otherwise known under the acronym "POJOs" (Plain Old Java Objects), within the Jakarta EE Platform. Managed Beans support a small set of basic services, such as resource injection, lifecycle callbacks and interceptors.

A session bean component is a Managed Bean. The Enterprise Beans component model extends the basic *Managed Bean* model in many areas (component definition, naming, lifecycle, threading, etc.)

2.8. Relationship to Jakarta Contexts and Dependency Injection

The *Jakarta*® *Contexts and Dependency Injection* [8] provides a uniform framework for the dependency injection and lifecycle management of "managed beans" and adds contextual lifecycle management to the Enterprise Beans component model.

An Enterprise Beans packaged into a CDI bean archive and not annotated with jakarta.enterprise.inject.Vetoed annotation, is considered a CDI-enabled bean. The CDI container performs dependency injection on all instances of CDI-enabled session and message-driven beans, even those which are not contextual instances:

• A session bean instance obtained via dependency injection is a contextual instance, i.e. it is bound to a lifecycle context and is available to other objects that execute in the same context

• A message-driven bean instance is always non-contextual, i.e. it may not be injected into other objects.

2.9. Relationship to Jakarta RESTful Web Services

The *Jakarta*® *RESTful Web Services* [9] defines a set of Java APIs for the development of Web services built according to the Representational State Transfer (REST) architectural style.

The RESTful Web Services API provides a set of annotations and associated classes and interfaces that may be used to expose beans as Web resources.

In a product that supports the RESTful Web Services specification, stateless and singleton session beans must be supported as root resource classes, providers, and jakarta.ws.rs.core.Application subclasses. RESTful Web Services annotations may be applied to a session bean class, methods of a session bean's no-interface view, or a session bean's local business interface.

[1] Earlier releases of this specification distinguished a seventh role, that of the persistence provider. The role of the persistence provider is independent of that of the Enterprise Beans specification, which assumes that a Jakarta Persistence implementation may be pluggable. See [3].

Chapter 3. Client View of a Session Bean

This chapter describes the client view of a session bean. The session bean itself implements the business logic. The bean's container provides functionality for remote access, security, concurrency, transactions, and so forth.

While classes implemented by the container provide the client view of the session bean, the container itself is transparent to the client.

3.1. Overview

For a client, a session object is a non-persistent object that implements some business logic running on the server. One way to think of a session object is as a logical extension of the client program that runs on the server. A stateless or stateful session bean object is not shared among multiple clients.

A client can invoke a session bean *synchronously* or *asynchronously*. An asynchronous method can return a Future<V> object that allows the client to retrieve a result value, check for exceptions, or attempt to cancel an in-progress invocation.

From its creation until destruction, a session object lives in a container. The container provides security, concurrency, transactions, swapping to secondary storage, and other services for the session object transparently to the client.

Each session object has an identity which, in general, *does not* survive a crash and restart of the container, although a high-end container implementation can mask container and server crashes to a remote or web service client.

A client never directly accesses instances of the session bean's class. A client accesses a session object through the session bean's client view.

The client view of a session object is independent of the implementation of the session bean and the container.

The client of a session bean may be a local client, a remote client, or a web service client, depending on the view(s) provided by the bean and used by the client.

Multiple enterprise beans can be installed in a container. The container allows the clients of session beans that provide local or remote client views to obtain the business interfaces and/or home interfaces of the installed enterprise beans through dependency injection or to look them up via JNDI.

While it is possible to provide more than one client view for a session bean, typically only one will be provided.

A remote client of an session bean can be another enterprise bean deployed in the same or different container; or it can be an arbitrary Java program, such as an application, applet, or servlet. The client view of a session bean can also be mapped to non-Java client environments, such as CORBA clients that

are not written in the Java programming language.

The interface used by a remote client of a session bean is implemented by the container as a remote business interface (or a remote EJBObject interface), and the remote client view of a session bean is location-independent. A client running in the same JVM as the session object uses the same API as a client running in a different JVM on the same or different machine.

Use of a session bean's local client view entails the collocation of the local client and the session. The local client of an enterprise bean must be collocated in the same container as the bean. The local client view is not location-independent.

The client of a stateless session bean or singleton session bean may be a web service client. Only a *stateless* session bean or *singleton* session bean may provide a web service client view. A web service client makes use of the enterprise bean's web service client view, as described by a WSDL document. The bean's client view web service endpoint is in terms of a Jakarta XML Web Services endpoint [4]. Web service clients are discussed in Web Service Clients and The Web Service Client View of a Stateless or Singleton Session Bean.

The considerations that should be taken into account in determining the client view to be used for a session bean are further described in Local, Remote, and Web Service Client Views.

3.2. Local, Remote, and Web Service Client Views

This section describes some of the considerations the Bean Provider should take into account in determining the client view to provide for an enterprise bean.

Terminology note:

Enterprise Beans 3.0 significantly simplified the client view of a session bean. This specification distinguishes among the client view interfaces that were defined by the Enterprise Beans 3.0 and later API and the Enterprise Beans 2.1 and earlier API as follows:

- The term **remote business interface** is used to refer to the business interface of an Enterprise Beans 3.x session bean that supports remote access.
- The term **remote component interface** is used to refer to the remote component interface of the Enterprise Beans 2.1 client view. This interface is an EJBObject interface.
- The term **local business interface** refers to the local business interface of an Enterprise Beans 3.x session bean that supports local access.
- The term **local component interface** is used to refer to the local component interface of the Enterprise Beans 2.1 client view. This interface is an EJBLocalObject interface.
- The term **business interface** is used to refer to a local or remote business interface.
- The term **component interface** is used to refer to a local or remote component interface (EJBLocalObject or EJBObject interface).
- The term **business method** is used to refer to a method of an enterprise bean that is available for

client execution. It may be a method exposed by the local or remote business interface, by the nointerface view, by the local component interface, by the remote component interface, or by the web service client view.

3.2.1. Remote Clients

The remote client view of an enterprise bean is location independent. A client running in the same JVM as a bean instance uses the same API to access the bean as a client running in a different JVM on the same or different machine.

The arguments and results of the methods of the remote interfaces are passed by value.

For a session bean client and component written to the Enterprise Beans 3.x API, a remote client accesses a session bean through the bean's remote business interface. For a session bean client and component written to the Enterprise Beans 2.1 and earlier APIs, the remote client accesses the session bean through the session bean's remote home and remote component interfaces.

Compatibility Note: The Enterprise Beans 2.1 and earlier API required that a remote client access the stateful or stateless session bean by means of the session bean's remote home and remote component interfaces. These interfaces remain available for use with Enterprise Beans 3.x beans, and are described in Remote and Local Client View of Session Beans Written to the Enterprise Beans 2.1 Client View API.

3.2.2. Local Clients

Session beans may have local clients. A local client is a client that is collocated in the same JVM with the session bean that provides the local client view and which may be tightly coupled to the bean. A local client of a session bean may be another enterprise bean or a web component.

Access to an enterprise bean through the local client view requires the collocation in the same JVM of both the local client and the enterprise bean that provides the local client view. The local client view therefore does not provide the location transparency provided by the remote client view.

Access to an enterprise bean through the local client view is only required to be supported for local clients packaged within the same application as the enterprise bean that provides the local client view. Compliant implementations of this specification may optionally support access to the local client view of an enterprise bean from a local client packaged in a different application. The configuration requirements for inter-application access to the local client view are vendor-specific and are outside the scope of this specification. Applications relying on inter-application access to the local client view are non-portable.

The arguments and results of the methods of the local client view are passed "by reference".^[2] Enterprise beans that provide a local client view should therefore be coded to assume that the state of any Java object that is passed as an argument or result is potentially shared by caller and callee.

The Bean Provider must be aware of the potential sharing of objects passed through invocations of the local client view. In particular, the Bean Provider must be careful that the state of one enterprise bean is not assigned as the state of another. In general, the references that are passed across invocations of the local client view cannot be used outside of the immediate call chain and must never be stored as part of the state of another enterprise bean. The Bean Provider must also exercise caution in determining which objects to pass across the local view. This caution applies particularly in the case where there is a change in transaction or security context.

For a session bean client and component written to the Enterprise Beans 3.x API, a local client accesses a session bean through the bean's local business interface or through a no-interface client view representing all *non-static* public methods of the bean class. For a session bean client and component written to the Enterprise Beans 2.1 and earlier APIs, the local client accesses the enterprise bean through the bean's local home and local component interfaces. The container object that implements a local interface or the no-interface local view is a local Java object.

Compatibility Note: The Enterprise Beans 2.1 and earlier API required that a local client access a stateful or stateless session bean by means of the session bean's local home and local component interfaces. These interfaces remain available for use with Enterprise Beans 3.x beans, and are described in Remote and Local Client View of Session Beans Written to the Enterprise Beans 2.1 Client View API.

3.2.3. Choosing Between a Local or Remote Client View

The following considerations should be taken into account in determining whether a local or remote access should be used for an enterprise bean.

- The remote programming model provides location independence and flexibility with regard to the distribution of components in the deployment environment. It provides a loose coupling between the client and the bean.
- Remote calls involve pass-by-value. This copy semantics provides a layer of isolation between caller and callee, and protects against the inadvertant modification of data. The client and the bean may be programmed to assume this parameter copying.
- Remote calls are potentially expensive. They involve network latency, overhead of the client and server software stacks, argument copying, etc. Remote calls are typically programmed in a coarse-grained manner with few interactions between the client and bean.
- The objects that are passed as parameters on remote calls must be serializable.
- When the Enterprise Beans 2.1 and earlier remote home and remote component interfaces are used, the narrowing of remote types requires the use of javax.rmi.PortableRemoteObject.narrow rather than Java language casts.
- Remote calls may involve error cases due to communication, resource usage on other servers, etc., which are not expected in local calls. When the Enterprise Beans 2.1 and earlier remote home and remote component interfaces are used, the client has to explicitly program handlers for handling the java.rmi.RemoteException.

- Because of the overhead of the remote programming model, it is typically used for relatively coarse-grained component access.
- Local calls involve pass-by-reference. The client and the bean may be programmed to rely on passby-reference semantics. For example, a client may have a large document which it wants to pass on to the bean to modify, and the bean further passes on. In the local programming model the sharing of state is possible. On the other hand, when the bean wants to return a data structure to the client but the bean does not want the client to modify it, the bean explicitly copies the data structure before returning it, while in the remote programming model the bean does not copy the data structure because it assumes that the system will do the copy.
- Because local calls involve pass-by-reference, the local client and the enterprise bean providing the local client view are collocated.
- The collocation entailed by the local programming model means that the enterprise bean cannot be deployed on a node different from that of its client—thus restricting the distribution of components.
- Because the local programming model provides more lightweight access to a component, it better supports more fine-grained component access.

Note that although collocation of the remote client and the enterprise bean may allow the container to reduce the overhead of calls through a remote business interface or remote component interface, such calls are still likely to be less efficient than calls made using a local interface because any optimizations based on collocation must be done transparently.

The choice between the local and the remote programming model is a design decision that the Bean Provider makes when developing the enterprise bean.

While it is possible to provide both a remote client view and a local client view for an enterprise bean, more typically only one or the other will be provided.

3.2.4. Web Service Clients

Stateless session beans and singleton session beans may have web service clients.

A web service client accesses a session bean through the web service client view. The web service client view is described by the WSDL document for the web service that the bean implements. WSDL is an XML format for describing a web service as a set of endpoints operating on messages. The abstract description of the service is bound to an XML based protocol (SOAP [11]) and underlying transport (HTTP or HTTPS) by means of which the messages are conveyed between client and server. (See references [12], [6], [5], [4]).

The web service methods of a session bean provide the basis of the web service client view of the bean that is exported through WSDL. See reference [6] for a description of how Java language metadata annotations may be used to specify a session bean's web services client view.

A bean's web service client view may be initially defined by a WSDL document and then mapped to a web service endpoint that conforms to this, or an existing bean may be adapted to provide a web service client view. Reference [5] describes various design-time scenarios that may be used for Enterprise Beans web service endpoints.

Compatibility Note: Enterprise Beans 2.1 required the Bean Provider to define a web service endpoint interface for a stateless session bean when he or she wished to expose the functionality of the bean as a web service endpoint through WSDL. This requirement to define the web service endpoint interface is removed in Enterprise Beans 3.0 and later. See [6].

The web service client view of an enterprise bean is location independent and remotable.

Web service clients may be Java clients and/or clients not written in the Java programming language. A web service client that is a Java client accesses the web service by means of the Jakarta XML Web Services client APIs. Access through web service clients occurs through SOAP 1.1, SOAP 1.2 or plain XML over HTTP(S).

While it is possible to provide a web service client view in addition to other client views for an enterprise bean, more typically only one will be provided. There is no prohibition against using the same interface as both a remote business interface and a web service endpoint interface. In that case it is the Bean Provider's responsibility to ensure that the interface conforms to the type requirements of each client view through which it is exposed.

3.3. Enterprise Beans Container

An Enterprise Beans container (container for short) is a system that functions as the "container" for enterprise beans. Multiple enterprise beans can be deployed in the same container. The container is responsible for making the business interfaces and/or home interfaces of its deployed enterprise beans available to the client through dependency injection and/or through lookup in the JNDI namespace.

3.4. Client View of Session Beans Written to the Enterprise Beans 3.x Simplified API

The Enterprise Beans 3.x local or remote client of a session bean written to the Enterprise Beans 3.x API accesses a session bean through its business interface. The business interface of an Enterprise Beans 3.x session bean is an ordinary Java interface, regardless of whether local or remote access is provided for the bean. In particular, the Enterprise Beans 3.x session bean business interface is not one of the interface types required by earlier versions of the Enterprise Beans specification (i.e., EJBObject or EJBLocalObject interface). A local client may also access a session bean through a no-interface view that exposes all *non-static* public methods of the bean class.

3.4.1. Obtaining a Session Bean's Business Interface

A client can obtain a session bean's business interface through dependency injection or lookup in the

```
JNDI namespace.
```

For example, the business interface Cart for the CartBean session bean may be obtained using dependency injection as follows:

@EJB
Cart cart;

The Cart business interface could also be looked up using JNDI as shown in the following code segment using the lookup method provided by the EJBContext interface. In this example, a reference to the client bean's SessionContext object is obtained through dependency injection:

```
@Resource
SessionContext ctx;
...
Cart cart = (Cart)ctx.lookup("cart");
```

In both cases, the syntax used in obtaining the reference to the Cart business interface is independent of whether the business interface is local or remote. In the case of remote access, the actual location of a referenced enterprise bean and Enterprise Beans container are, in general, transparent to the client using the remote business interface of the bean.

3.4.2. Obtaining a Reference to the No-interface View

A client can obtain a reference to a session bean's no-interface view through dependency injection or lookup in the JNDI namespace.

For example, the no-interface view of the CartBean session bean with bean class com.acme.CartBean may be obtained using dependency injection as follows:

@EJB
CartBean cart;

The CartBean no-interface view could also be looked up via JNDI as shown in the following code segment using the lookup method provided by the EJBContext interface. In this example, a reference to the client bean's SessionContext object is obtained through dependency injection:

```
@Resource
SessionContext ctx;
...
CartBean cart = (CartBean)ctx.lookup("cart");
```

Despite the fact that the client reference for the no-interface view has the type of the bean class, the client never directly uses the new operator to acquire the reference.

3.4.3. Session Bean's Business Interface

The session bean's business interface is an ordinary Java interface. It contains the business methods of the session bean.

A reference to a session bean's business interface may be passed as a parameter or return value of a business interface method. If the reference is to a session bean's local business interface, the reference may only be passed as a parameter or return value of a local business interface method or a no-interface view method.

The business interface of a stateful session bean typically contains a method to initialize the state of the session object and a method to indicate that the client has finished using the session object and that it can be removed. See Session Bean Component Contract.

It is invalid to reference a session object that does not exist. If a stateful session bean has been removed, attempted invocations on the stateful session bean business interface result in the jakarta.ejb.NoSuchEJBException.^[3] If a singleton session bean did not successfully initialize, attempted invocations on the singleton session bean business interface result in the jakarta.ejb.NoSuchEJBException.

The container provides an implementation of a session bean's business interface such that when the client invokes a method on the instance of the business interface, the business method on the session bean instance and any interceptor methods are invoked as needed.

The container makes the session bean's business interface available to the Enterprise Beans 3.x client through dependency injection and through lookup in the JNDI namespace. Enterprise Bean References describes in further detail how clients can obtain references to Enterprise Beans business interfaces.

3.4.4. Session Bean's No-Interface View

A session bean's no-interface view is a variation of the local view that exposes the *non-static* public methods of the bean class without the use of a separate business interface.

A reference to the no-interface view may be passed as a parameter or return value of any local business interface or no-interface view method.

The container provides an implementation of a reference to a no-interface view such that when the client invokes a method on the reference, the business method on the session bean instance and any interceptor methods are invoked as needed. As with the session bean remote and local views, a client acquires a no-interface view reference via lookup or injection only. A client does *not* directly instantiate (use the new operator on) the bean class to acquire a reference to the no-interface view.

Only public methods of the bean class and of any superclasses except java.lang.Object may be invoked through the no-interface view. Attempted invocations of methods with any other access modifiers via

the no-interface view reference must result in the jakarta.ejb.EJBException.

When interacting with a reference to the no-interface view, the client must not make any assumptions regarding the internal implementation of the reference, such as any instance-specific state that may be present in the reference. Although the reference object is type-compatible with the corresponding bean class type, there is no prescribed relationship between the internal implementation of the reference and the implementation of the bean instance.

The developer of an enterprise bean that exposes a no-interface view must not make any assumptions about the number of times the bean class no-arg constructor will be called. For example, it is possible that the acquisition of a client reference to the no-interface view will result in the invocation of the bean class constructor. It is recommended that the Bean Provider place component initialization logic in a PostConstruct method instead of the bean class no-arg constructor.

It is invalid to reference a session object that does not exist. If a stateful session bean has been removed, attempted invocations on the no-interface view reference must result in the jakarta.ejb.NoSuchEJBException. If a singleton session bean did not successfully initialize, attempted invocations on the singleton session bean's no-interface view reference result in the jakarta.ejb.NoSuchEJBException.

3.4.5. Client View of Session Object's Life Cycle

From the point of view of the client, a session object exists once the client has obtained a reference to its business interface—whether through dependency injection or from lookup of the business interface in JNDI.

A client that has a reference to a session object's business interface can then invoke business methods on the interface and/or pass the reference as a parameter or return value of a business interface method.^[4]

A client may remove a stateful session bean by invoking a method of its business interface designated as a Remove method.

The lifecycle of a stateless session bean does not require that it be removed by the client. Removal of a stateless session bean instance is performed by the container, transparently to the client.

The lifecycle of a singleton session bean does not require that it be removed by the client. Removal of a singleton session bean instance is performed by the container, transparently to the client.

The contracts for session bean lifecycle are described in Session Bean Component Contract.

3.4.6. Example of Obtaining and Using a Session Object

An example of the session bean runtime objects is illustrated by the following diagram:

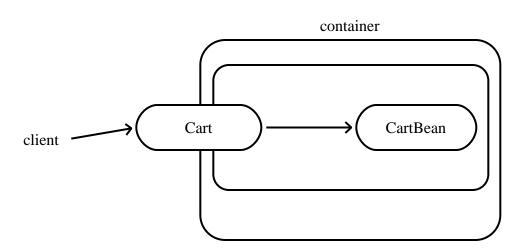


Figure 1. Session Bean Example Objects

A client obtains a reference to a Cart session object, which provides a shopping service, by means of dependency injection or using JNDI lookup. The client then uses this session object to fill the cart with items and to purchase its contents. Cart is a stateful session.

In this example, the client obtains a reference to the Cart's business interface through dependency injection. The client then uses the business interface to initialize the session object and add a few items to it. The startShopping method is a business method that is provided for the initialization of the session object.

```
@EJB
Cart cart;
....
cart.startShopping();
cart.addItem(66);
cart.addItem(22);
```

Finally the client purchases the contents of the shopping cart, and finishes the shopping activity.^[5]

```
cart.purchase();
cart.finishShopping();
```

3.4.7. Session Object Identity

A client can test two Enterprise Beans 3.x remote or local view references for identity by means of the Object.equals and Object.hashCode methods.

3.4.7.1. Stateful Session Beans

A stateful session object has a unique identity that is assigned by the container at the time the object is created. A client of the stateful session bean business interface can determine if two business interface

3.4. Client View of Session Beans Written to the Enterprise Beans 3.x Simplified API

or no-interface view references refer to the same session object by use of the equals method.

For example,

```
@EJB
Cart cart1;
@EJB
Cart cart2;
....
if (cart1.equals(cart1)) { // this test must return true
....
}
....
if (cart1.equals(cart2)) { // this test must return false
....
}
```

All stateful session bean references to the same business interface for the same stateful session bean instance will be equal. All references to the no-interface view of the same stateful session bean instance will be equal. Stateful session bean references to different interface types or between an interface type and a no-interface view or to different stateful session bean instances will not have the same identity.

3.4.7.2. Stateless Session Beans

All business object references of the same interface type for the same stateless session bean have the same object identity, which is assigned by the container. All references to the no-interface view of the same stateless session bean have the same object identity.

For example,

```
@EJB
Cart cart1;
@EJB
Cart cart2;
...
if (cart1.equals(cart1)) { // this test must return true
...
}
...
if (cart1.equals(cart2)) { // this test must also return true
...
}
```

The equals method always returns true when used to compare references to the same business interface type of the same stateless session bean. The equals method always returns true when used to compare references to the no-interface view of the same stateless session bean. Stateless session bean references to either different business interface types or between an interface type and a no-interface view or to different session beans will not be equal.

3.4.7.3. Singleton Session Beans

All business object references of the same interface type for the same singleton session bean have the same object identity, which is assigned by the container. All references to the no-interface view of the same singleton session bean have the same object identity.

For example,

```
@EJB
Shared shared1;

@EJB
Shared shared2;
...
if (shared1.equals(shared1)) { // this test must return true
...
}
...
}
```

The equals method always returns true when used to compare references to the same business interface type of the same singleton session bean. The equals method always returns true when used to compare references to the no-interface view of the same singleton session bean. Session bean references to either different business interface types or between an interface type and a no-interface view or to different session beans will not be equal.

3.4.8. Asynchronous Invocations

By default, session bean invocations through the remote, local, and no-interface views are synchronous. The client blocks for the duration of the invocation and is returned control only after all invocation processing has completed. Clients can achieve *asynchronous* invocation behavior by invoking session bean methods that have been designed to support asynchrony.

When a client invokes an asynchronous method, the container returns control to the client immediately and continues processing the invocation on a separate thread of execution.

The client should expect to receive a system exception (in the form of the jakarta.ejb.EJBException) on the client thread if the container has problems allocating the internal resources required to support

the asynchronous method.^[6] If a system exception is received on the client thread, the client can expect that the container will not be able to dispatch the asynchronous method. The client may wish to retry the asynchronous method at a later time.

If no system exception is received, the client can expect that the container will make an attempt to dispatch the asynchronous method. An exception resulting from the asynchronous method execution (e.g. an authorization failure, transaction commit failure, application exception, etc.) will be available via the Future<V> object.

3.4.8.1. Return Values

Asynchronous methods have a return type of void or Future<V>, where V represents the result value of the asynchronous invocation.

For Future<V>, the object returned from the client invocation is a container provided object. This object allows the client to retrieve the invocation result value, discover any invocation exception, or attempt to cancel the asynchronous invocation.

All methods of the java.util.concurrent.Future interface are supported. Unless otherwise noted, the behavior matches that described in its javadoc entry [13].

Future.cancel(boolean mayInterruptIfRunning)

If a client calls cancel on its Future object, the container will attempt to cancel the associated asynchronous invocation *only if* that invocation has not already been dispatched. There is no guarantee that an asynchronous invocation can be cancelled, regardless of how quickly cancel is called after the client receives its Future object. If the asynchronous invocation cannot be cancelled, the method must return false. If the asynchronous invocation is successfully cancelled, the method must return true.

The mayInterruptIfRunning flag controls whether, in the case that the asynchronous invocation can *not* be cancelled, the target enterprise bean should have visibility to the client's cancel attempt. If the mayInterruptIfRunning flag is set to true, then subsequent calls to the SessionContext.wasCancelCalled method from within the associated dispatched asynchronous invocation must return true. If the mayInterruptIfRunning flag is set to false, then subsequent calls to the SessionContext.wasCancelCalled method from within the associated dispatched asynchronous invocation must return true. If the mayInterruptIfRunning flag is set to false, then subsequent calls to the SessionContext.wasCancelCalled method from within the associated dispatched asynchronous invocation must return false.

Note that all the client Future cancel semantics (isCancelled, CancellationException, etc.) depend only on the result of Future.cancel. If the dispatched asynchronous method does decide to short circuit its processing as a result of checking SessionContext, it is the responsibility of the Bean Provider to decide how to convey that information to the client. Typically, that is done through a special return value or exception delivered via Future.get().

Future.get

The client calls one of the two Future.get methods in order to retrieve the result value or resulting exception from the associated asynchronous invocation. This specification recommends that unless the

client successfully cancels the asynchronous invocation it should call get on every Future object it receives. If a call to get successfully returns a result value or throws an ExecutionException, all subsequent calls to get on the same Future object must result in that same behavior.

The Enterprise Beans Container Provider is permitted to define a timeout value that governs the maximum amount of time the container maintains result values for completed asynchronous invocations. The configuration of such a timeout is beyond the scope of this specification.

3.4.9. Concurrent Access to Session Bean References

It is permissible to acquire a session bean reference and attempt to invoke the same reference object concurrently from multiple threads. However, the resulting client behavior on each thread depends on the concurrency semantics of the target bean. See <u>Serializing Session Bean Methods</u> and <u>Singleton Session Bean Concurrency</u> for details of the concurrency behavior for session beans.

3.5. The Web Service Client View of a Stateless or Singleton Session Bean

From the perspective of the client, the existence of the stateless session bean or singleton session bean is completely hidden behind the web service endpoint that the bean implements.

The web service client's access to the web service functionality provided by a session bean occurs through a web service endpoint. In the case of Java clients, this endpoint is accessed as a Jakarta XML Web Services service endpoint using the client view APIs, as described in [4].

The following diagram illustrates the view that is provided to Jakarta XML Web Services clients of a stateless session bean through the client view APIs.

3.5. The Web Service Client View of a Stateless or Singleton Session Bean

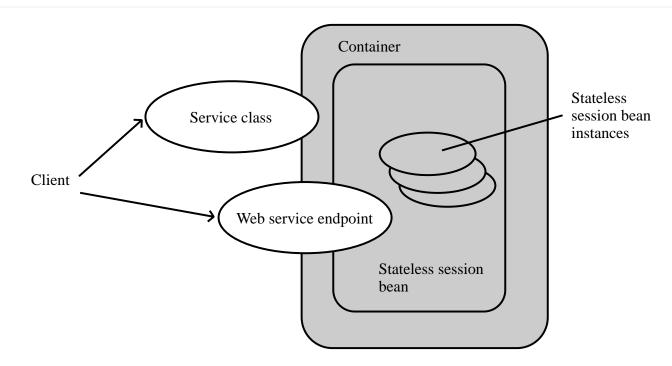


Figure 2. Web Service Client View of Stateless Session Beans Deployed in a Container

3.5.1. Jakarta XML Web Services Clients

The Jakarta XML Web Services client obtains a reference to the service instance of the jakarta.xml.ws.Service class through dependency injection or using JNDI. The service class can be a generic jakarta.xml.ws.Service class or a generated service class which extends the jakarta.xml.ws.Service class. The service instance is then used to obtain a port object for the web service endpoint. The mechanisms and APIs for client web service access are described in the *Jakarta XML Web Services* [4] specification and in the *Jakarta Enterprise Web Services* [5] specification.

The following example illustrates how a Jakarta XML Web Services client obtains a reference to a web service endpoint, obtains a port object for the web service endpoint, and invokes a method on that endpoint.

```
@WebServiceRef
public StockQuoteService stockQuoteService;
...
StockQuoteProvider sqp = stockQuoteService.getStockQuoteProviderPort();
float quotePrice = sqp.getLastTradePrice("ACME");
...
```

The use of service references and the WebServiceRef annotation are described in further detail in [4].

3.6. Remote and Local Client View of Session Beans Written to the Enterprise Beans 2.1 Client View API

The remainder of this chapter describes the session bean client view defined by the Enterprise Beans 2.1 and earlier specifications. Support for the definition and use of these earlier client interfaces is required to be provided by implementations of this specification. The Enterprise Beans 2.1 remote and local client views are not supported for singleton session beans.

3.6.1. Locating a Session Bean's Home Interface

The Enterprise Beans 2.1 and earlier specifications required that the client first obtain a reference to a session bean's home interface, and then use the home interface to obtain a reference to the bean's component interface. This earlier programming model continues to be supported by this specification. Both dependency injection and use of the EJBContext lookup method may be used as an alternative to the JNDI APIs to obtain a reference to the home interface.

For example, an Enterprise Beans 3.x client, com.acme.example.MySessionBean, might obtain a reference to a bean's home interface as follows:

@EJB
CartHome cartHome;

This home interface could be looked up in JNDI using the EJBContext lookup method as shown in the following code segment:

```
@Resource
SessionContext ctx;
...
CartHome cartHome =
      (CartHome)ctx.lookup("com.acme.example.MySessionBean/cartHome");
```

When the EJBContext lookup method is used to look up a home interface, the use of javax.rmi.PortableRemoteObject.narrow is not required.

The following code segments illustrate how the home interface is obtained when the JNDI APIs are used directly, as was required in the Enterprise Beans 2.1 programming model. For example, the remote home interface for the Cart session bean can be located using the following code segment:

3.6. Remote and Local Client View of Session Beans Written to the Enterprise Beans 2.1 Client View API

If the Cart session bean provides a local client view instead of a remote client view and CartHome is a local home interface, this lookup might be as follows:

Context initialContext = new InitialContext(); CartHome cartHome = (CartHome)initialContext.lookup("java:comp/env/ejb/cart");

3.6.2. Session Bean's Remote Home Interface

This section is specific to session beans that provide a remote client view using the remote component interface and remote home interface.

This was the only way of providing a remote client view in the Enterprise Beans 2.1 and earlier releases. The remote client view provided by the business interface under the Enterprise Beans 3.x API, as described in Client View of Session Beans Written to the Enterprise Beans 3.x Simplified API, is now to be preferred.

The container provides the implementation of the remote home interface for each session bean that defines a remote home interface that is deployed in the container. The object that implements a session bean's remote home interface is called a session EJBHome object. The container makes the session bean's remote home interface available to the client through dependency injection or through lookup in the JNDI namespace.

The remote home interface allows a client to do the following:

- Create a new session object.
- Remove a session object.
- Get the jakarta.ejb.EJBMetaData interface for the session bean. The jakarta.ejb.EJBMetaData interface is intended to allow application assembly tools to discover information about the session bean, and to allow loose client/server binding and client-side scripting.
- Obtain a handle for the remote home interface. The home handle can be serialized and written to stable storage. Later, possibly in a different JVM, the handle can be deserialized from stable storage and used to obtain back a reference of the remote home interface.

The life cycle of the distributed object implementing the remote home interface (the EJBHome object) or the local Java object implementing the local home interface (the EJBLocalHome object) is containerspecific. A client application should be able to obtain a home interface, and then use it multiple times, during the client application's lifetime.

A client can pass a remote home object reference to another application. The receiving application can use the home interface in the same way that it would use a remote home object reference obtained via JNDI.

3.6.2.1. Creating a Session Object

A home interface defines one or more create<METHOD> methods, one for each way to create a session object. The arguments of the create methods are typically used to initialize the state of the created session object.

The return type of a create<METHOD> method on the remote home interface is the session bean's remote component interface.

The following example illustrates a remote home interface that defines two create<METHOD> methods:

```
public interface CartHome extends jakarta.ejb.EJBHome {
   Cart create(String customerName, String account)
        throws RemoteException, BadAccountException, CreateException;
   Cart createLargeCart(String customerName, String account)
        throws RemoteException, BadAccountException, CreateException;
   }
```

The following example illustrates how a client creates a new session object using a create<METHOD> method of the CartHome interface:

cartHome.create("John", "7506");

3.6.2.2. Removing a Session Object

A remote client may remove a session object using the remove() method of the jakarta.ejb.EJBObject interface, or the remove(Handle handle) method of the jakarta.ejb.EJBHome interface.

Because session objects do not have primary keys that are accessible to clients, invoking the jakarta.ejb.EJBHome.remove(Object primaryKey) method on a session results in a jakarta.ejb.RemoveException.

3.6.3. Session Bean's Local Home Interface

This section is specific to session beans that provide a local client view using the local component interface and local home interface.

This was the only way of providing a local client view in the Enterprise Beans 2.1 and earlier releases. The local client view provided by the business interface under the Enterprise Beans 3.x API, as described in Client View of Session Beans Written to the Enterprise Beans 3.x Simplified API, is now to be preferred.

The container provides the implementation of the local home interface for each session bean that

defines a local home interface that is deployed in the container. The object that implements a session bean's local home interface is called a session EJBLocalHome object. The container makes the session bean's local home interface available to the client through JNDI.

The local home interface allows a local client to do the following:

- Create a new session object.
- Remove a session object.

A client can pass a local home object reference to another application through its local component interface. A local home object reference cannot be passed as an argument or result of a method on an enterprise bean's remote home or remote component interface.

3.6.3.1. Creating a Session Object

A local home interface defines one or more create<METHOD> methods, one for each way to create a session object. The arguments of the create methods are typically used to initialize the state of the created session object.

The return type of a create<METHOD> method on the local home interface is the session bean's local component interface.

The following example illustrates a local home interface that defines two create<METHOD> methods:

```
public interface CartHome extends jakarta.ejb.EJBLocalHome {
   Cart create(String customerName, String account)
        throws BadAccountException, CreateException;
   Cart createLargeCart(String customerName, String account)
        throws BadAccountException, CreateException;
}
```

The following example illustrates how a client creates a new session object using a create<METHOD> method of the CartHome interface:

cartHome.create("John", "7506");

3.6.3.2. Removing a Session Object

A local client may remove a session object using the remove() method of the jakarta.ejb.EJBLocalObject interface.

Because session objects do not have primary keys that are accessible to clients, invoking the jakarta.ejb.EJBLocalHome.remove(Object primaryKey) method on a session results in a jakarta.ejb.RemoveException.

3.6.4. EJBObject and EJBLocalObject

A remote or local client that uses the Enterprise Beans 2.1 client view APIs uses the session bean's component interface to access a session bean instance. The class that implements the session bean's component interface is provided by the container. Instances of a session bean's remote component interface are called session **EJBObjects**. Instances of a session bean's local component interface are called session **EJBObjects**.

A session EJBObject supports:

- The business logic methods of the object. The session EJBObject delegates invocation of a business method to the session bean instance.
- The methods of the jakarta.ejb.EJBObject interface. These methods allow the client to:
 - $\,\circ\,$ Get the session object's remote home interface.
 - Get the session object's handle.
 - $\,\circ\,$ Test if the session object is identical with another session object.
 - Remove the session object.

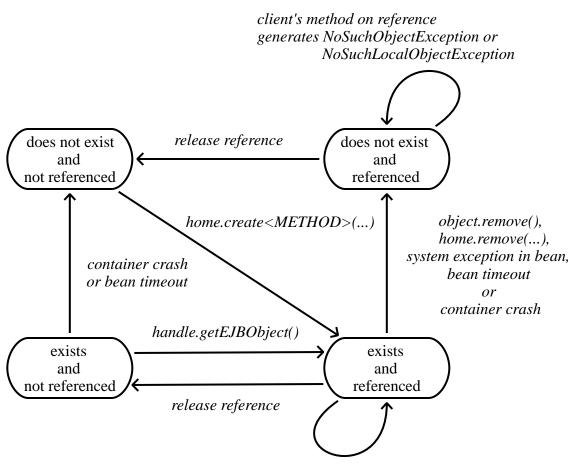
A session EJBLocalObject supports:

- The business logic methods of the object. The session EJBLocalObject delegates invocation of a business method to the session bean instance.
- The methods of the jakarta.ejb.EJBLocalObject interface. These methods allow the client to:
 - Get the session object's local home interface.
 - $\,\circ\,$ Test if the session object is identical with another session object.
 - Remove the session object.

The implementation of the methods defined in the jakarta.ejb.EJBObject and jakarta.ejb.EJBLocalObject interfaces is provided by the container. They are not delegated to the instances of the session bean class.

3.6.5. Client view of Session Object's Life Cycle

From the point of view of a local or remote client using the Enterprise Beans 2.1 and earlier client view API, the life cycle of a session object is illustrated below.



client's method on reference

Figure 3. Life Cycle of a Session Object.

A session object does not exist until it is created. When a client creates a session object, the client has a reference to the newly created session object's component interface.

3.6.5.1. References to Session Object Remote Component Interfaces

A client that has a reference to a session object's remote component interface can then do any of the following:

- Invoke business methods defined in the session object's remote component interface.
- Get a reference to the session object's remote home interface.
- Get a handle for the session object.
- Pass the reference as a parameter or return value within the scope of the client.
- Remove the session object. A container may also remove the session object automatically when the session object's lifetime expires.

It is invalid to reference a session object that does not exist. Attempted remote invocations on a stateful session object that does not exist result in a java.rmi.NoSuchObjectException.^[7]

3.6.5.2. References to Session Object Local Component Interfaces

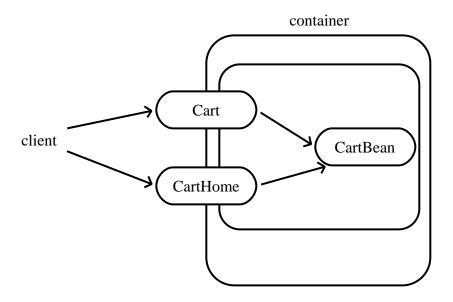
A client that has a reference to a session object's local component interface can then do any of the following:

- Invoke business methods defined in the session object's local component interface.
- Get a reference to the session object's local home interface.
- Pass the reference as a parameter or return value of a local component interface method.
- Remove the session object. A container may also remove the session object automatically when the session object's lifetime expires.

It is invalid to reference a session object that does not exist. Attempted invocations on a stateful session object that does not exist result in jakarta.ejb.NoSuchObjectLocalException.^[8]

A client can pass a local object reference or local home object reference to another application through its local component interface. A local object reference or local home object reference cannot be passed as an argument or result of a method on an enterprise bean's remote home or remote component interface.

3.6.6. Creating and Using a Session Object



An example of the session bean runtime objects is illustrated by the following diagram:

Figure 4. Session Bean Example Objects

A client creates a remote Cart session object, which provides a shopping service, using a create<METHOD> method of the Cart's remote home interface. The client then uses this session object to fill the cart with items and to purchase its contents.

Suppose that the end-user wishes to start the shopping session, suspend the shopping session temporarily for a day or two, and later complete the session. The client might implement this feature

by getting the session object's handle, saving the serialized handle in persistent storage, and using it later to reestablish access to the original Cart.

For the following example, we start by looking up the Cart's remote home interface in JNDI. We then use the remote home interface to create a Cart session object and add a few items to it:

Next we decide to complete this shopping session at a later time so we serialize a handle to this cart session object and store it in a file:

```
Handle cartHandle = cart.getHandle();
//serialize cartHandle, store in a file...
```

Finally we deserialize the handle at a later time, re-create the reference to the cart session object, and purchase the contents of the shopping cart:

3.6.7. Object Identity

Session objects are intended to be private resources used only by the client that created them. For this reason, session objects, from the client's perspective, appear anonymous. Session objects do not expose their identity as a primary key, on the opposite, they hide their identity. As a result, the EJBObject.getPrimaryKey() method results in а java.rmi.RemoteException and the EJBLocalObject.getPrimaryKey() method results in a jakarta.ejb.EJBException, and the EJBHome.remove(Object primaryKey) and the EJBLocalHome.remove(Object primaryKey) methods result in a jakarta.ejb.RemoveException if called on a session bean. If the EJBMetaData.getPrimaryKeyClass() method is invoked on a EJBMetaData object for a session bean, the method throws the java.lang.RuntimeException.Since all session objects hide their identity, there is no need to provide a finder for them. The home interface of a session bean must not define any finder methods.

A session object handle can be held beyond the life of a client process by serializing the handle to persistent storage. When the handle is later deserialized, the session object it returns will work as long as the session object still exists on the server. (An earlier timeout or server crash may have destroyed

the session object.) A handle is not a capability, in the security sense, that would automatically grant its holder the right to invoke methods on the object. When a reference to a session object is obtained from a handle, and then a method on the session object is invoked, the container performs the usual access checks based on the caller's principal.

3.6.7.1. Stateful Session Beans

A stateful session object has a unique identity that is assigned by the container at create time.

A remote client can determine if two remote object references refer to the same session object by invoking the isIdentical(EJBObject otherEJBObject) method on one of the references. A local client can determine if two local object references refer to the same session object by invoking the isIdentical(EJBLocalObject otherEJBLocalObject) method.

The following example illustrates the use of the *isIdentical* method for a stateful session object.

3.6.7.2. Stateless Session Beans

All session objects of the same stateless session bean within the same home have the same object identity, which is assigned by the container. If a stateless session bean is deployed multiple times (each deployment results in the creation of a distinct home), session objects from different homes will have a different identity.

The isIdentical(EJBObject otherEJBObject) and isIdentical(EJBLocalObject otherEJBLocalObject) methods always returns true when used to compare object references of two session objects of the same stateless session bean.

The following example illustrates the use of the *isIdentical* method for a stateless session object.

3.6. Remote and Local Client View of Session Beans Written to the Enterprise Beans 2.1 Client View API

```
FooHome fooHome = ...; // obtain home of a stateless session bean
Foo foo1 = fooHome.create();
Foo foo2 = fooHome.create();
if (foo1.isIdentical(foo1)) { // this test returns true
    ...
}
if (foo1.isIdentical(foo2)) { // this test returns true
    ...
}
```

3.6.7.3. getPrimaryKey()

The object identifier of a session object is, in general, opaque to the client. The result of getPrimaryKey() on a session EJBObject reference results in java.rmi.RemoteException. The result of getPrimaryKey() on a session EJBLocalObject reference results in jakarta.ejb.EJBException.

3.6.8. Type Narrowing

A client program that is intended to be interoperable with all compliant Enterprise Beans container implementations must use the javax.rmi.PortableRemoteObject.narrow method to perform type-narrowing of the client-side representations of the remote home and remote component interfaces.^[9]

Note: Programs using the cast operator for narrowing the remote component interface and remote home interface are likely to fail if the container implementation uses RMI-IIOP as the underlying communication transport.

[2] More literally, references are passed by value in the JVM: an argument variable of primitive type holds a value of that primitive type; an argument variable of a reference type hold a reference to the object. See [10].

[3] This may not apply to stateless session beans; see Stateless Session Beans.

[4] Note that the Enterprise Beans 3.x session bean business interface is not an EJBObject. It is not valid to pass a reference to the remote business interface through a bean's remote component interface.

[5] It is part of the logic of an application designed using stateful session beans to designate a method that causes the removal of the stateful session (and thus allows for the reclamation of resources used by the session bean). This example assumes that the finishShopping method is such a Remove method. See Stateful Session Beans for further discussion.

[6] If the business interface is a remote business interface that extends java.rmi.Remote, the java.rmi.RemoteException is received instead.

[7] This may not apply to stateless session beans; see Stateless Session Beans.

[8] This may not apply to stateless session beans; see Stateless Session Beans.

[9] Use of javax.rmi.PortableRemoteObject.narrow is not needed when the EJBContext lookup method is used to look up the remote home interface.

Chapter 4. Session Bean Component Contract

This chapter specifies the contract between a session bean and its container. It defines the life cycle of the session bean instances.

This chapter defines the developer's view of session bean state management and the container's responsibilities for managing session bean state.

4.1. Overview

A session bean instance is an instance of the session bean class. It holds the session object's state.

A session bean instance is an extension of the client that creates it:

- In the case of a stateful session bean, its fields contain **conversational state** on behalf of the session object's client. This state describes the conversation represented by a specific client/session object pair.
- It typically reads and updates data in a database on behalf of the client.
- In the case of a stateful session bean, its lifetime is controlled by the client.

A container may also terminate a session bean instance's life after a Deployer-specified timeout or as a result of the failure of the server on which the bean instance is running. For this reason, a client should be prepared to recreate a new session object if it loses the one it is using.

Typically, a session object's conversational state is not written to the database. A session Bean Provider simply stores it in the session bean instance's fields and assumes its value is retained for the lifetime of the instance. A developer may use an extended persistence context to store a stateful session bean's persistent conversational state. See the document *"Jakarta Persistence"* specification [3].

A session bean that does not make use of Jakarta Persistence must explicitly manage cached database data. A session bean instance must write any cached database updates prior to a transaction completion, and it must refresh its copy of any potentially stale database data at the beginning of the next transaction. A session bean must also refresh any java.sql.Statement objects before they are used in a new transaction context. Use of Jakarta Persistence provides a session bean with automatic management of database data, including the automatic flushing of cached database updates upon transaction commit. See [3].

The container manages the life cycle of the session bean instances. It notifies the instances when bean action may be necessary, and it provides a full range of services to ensure that the session bean implementation is scalable and can support a large number of clients.

A session bean may be invoked either *synchronously* or *asynchronously*.

A session bean may be either:

- *stateless*—the session bean instances contain no conversational state between methods; any instance can be used for any client.
- *stateful*—the session bean instances contain conversational state which must be retained across methods and transactions.
- *singleton*—a single session bean instance is shared between clients and supports concurrent access.

4.2. Conversational State of a Stateful Session Bean

The conversational state of a *stateful* session object is defined as the session bean instance's field values, its associated interceptors and their instance field values, plus the transitive closure of the objects from these instances' fields reached by following Java object references.

To efficiently manage the size of its working set, a session bean container may need to temporarily transfer the state of an idle *stateful* session bean instance to some form of secondary storage. The transfer from the working set to secondary storage is called instance *passivation*. The transfer back is called *activation*.

In advanced cases, a session object's conversational state may contain open resources, such as open sockets and open database cursors. A container cannot retain such open resources when a session bean instance is passivated. A developer of a stateful session bean must close and open the resources in the PrePassivate and PostActivate lifecycle callback interceptor methods.^[10]

A container may only passivate a stateful session bean instance when the instance is *not* in a transaction.

A container must not passivate a stateful session bean that is designated as not passivation capable. See Disabling Passivation of Stateful Session Beans on how to disable passivation of stateful session beans.

A container must not passivate a stateful session bean with an extended persistence context unless the following conditions are met:^[11]

- All the entities in the persistence context are serializable.
- The EntityManager is serializable.

A stateless session bean is never passivated.

A singleton session bean is never passivated.

4.2.1. Instance Passivation and Conversational State

The Bean Provider is required to ensure that the PrePassivate method leaves the instance fields and the fields of its associated interceptors ready to be serialized by the container. The objects that are

assigned to the instance's *non-transient* fields and the *non-transient* fields of its interceptors after the **PrePassivate** method completes must be one of the following.

- A serializable object.^[12]
- A null.
- A reference to an enterprise bean's local or remote business interface.
- A reference to an enterprise bean's no-interface view.
- A reference to an enterprise bean's remote component interface, even if the stub class is not serializable.
- A reference to an enterprise bean's remote home interface, even if the stub class is not serializable.
- A reference to an entity bean's ^[12] local component interface, even if it is not serializable.
- A reference to an entity bean's ^[13] local home interface, even if it is not serializable.
- A reference to the SessionContext object, even if it is not serializable.
- A reference to the environment naming context (that is, the java:comp/env JNDI context) or any of its subcontexts.
- A reference to the UserTransaction interface.
- A reference to a resource manager connection factory.^[14]
- A reference to a container-managed EntityManager object, even if it is not serializable.
- A reference to an EntityManagerFactory object obtained via injection or JNDI lookup, even if it is not serializable.
- A reference to a jakarta.ejb.Timer object.
- An object that is not directly serializable, but becomes serializable by replacing the references to an enterprise bean's business interface, an enterprise bean's home and component interfaces, the references to the SessionContext object, the references to the java:comp/env JNDI context and its subcontexts, the references to the UserTransaction interface, and the references to the EntityManagerFactory by serializable objects during the object's serialization.

This means, for example, that the Bean Provider must close all JDBC[™] connections in the PrePassivate method and assign the instance's fields storing the connections to null.

The last bulleted item covers cases such as storing Collections of component interfaces in the conversational state.

The Bean Provider must assume that the content of transient fields may be lost between the PrePassivate and PostActivate notifications. Therefore, the Bean Provider should not store in a transient field a reference to any of the following objects: SessionContext object; environment JNDI naming context and any its subcontexts; business interfaces; home and component interfaces; EntityManagerInterface; EntityManagerFactory interface; UserTransaction interface.

The restrictions on the use of transient fields ensure that containers can use Java Serialization during

passivation and activation.

The following are the requirements for the container.

The container performs the Java programming language Serialization (or its equivalent) of the instance's state (and its interceptors' state) after it invokes the PrePassivate method on the instance and its interceptors.

The container must be able to properly save and restore the reference to the business interfaces and home and component interfaces of the enterprise beans stored in the instance's state even if the classes that implement the object references are not serializable.

The container may use, for example, the object replacement technique that is part of the java.io.ObjectOutputStream and java.io.ObjectInputStream protocol to externalize the home and component references.

The container must be able to properly save and restore references to timers stored in the instance's state even if the classes that implement the timers are not serializable.

If the session bean instance stores in its conversational state an object reference to the jakarta.ejb.SessionContext interface, the container must be able to save and restore the reference across the instance's passivation. The container can replace the original SessionContext object with a different and functionally equivalent SessionContext object during activation.

If the session bean instance stores in its conversational state an object reference to the java:comp/env JNDI context or its subcontext, the container must be able to save and restore the object reference across the instance's passivation. The container can replace the original object with a different and functionally equivalent object during activation.

If the session bean instance stores in its conversational state an object reference to the UserTransaction interface, the container must be able to save and restore the object reference across the instance's passivation. The container can replace the original object with a different and functionally equivalent object during activation.

If the session bean instance stores in its conversational state an object reference to a containermanaged EntityManager or to an EntityManagerFactory obtained via injection or JNDI lookup, the container must be able to save and restore the object reference across the instance's passivation.

The container may destroy a session bean instance if the instance does not meet the requirements for serialization after PrePassivate.

While the container is not required to use the Serialization protocol for the Java programming language to store the state of a passivated session instance, it must achieve the equivalent result. The one exception is that containers are not required to reset the value of transient fields during activation.^[15] Declaring the session bean's fields as transient is, in general, discouraged.

4.2.2. The Effect of Transaction Rollback on Conversational State

A session object's conversational state is not transactional. It is not automatically rolled back to its initial state if the transaction in which the object has participated rolls back.

If a rollback could result in an inconsistency between a session object's conversational state and the state of the underlying database, the bean developer (or the application development tools used by the developer) must use the afterCompletion notification to manually reset its state.

4.3. Protocol Between a Session Bean Instance and its Container

Containers themselves make no actual service demands on the session bean instances. The container makes calls on a bean instance to provide it with access to container services and to deliver notifications issued by the container.

4.3.1. Required Session Bean Metadata

A session bean must be annotated or denoted in the deployment descriptor as a stateless, stateful, or singleton session bean. A stateless session bean must be annotated with the Stateless annotation or denoted in the deployment descriptor as a stateless session bean. A stateful session bean must be annotated with the Stateful annotation or denoted in the deployment descriptor as a stateful session bean. A singleton session bean must be annotated with the Stateful annotation or denoted with the Singleton annotation or denoted in the deployment descriptor as a singleton session bean. The Stateful, Singleton, and Stateless annotations are component-defining annotations and are applied to the bean class.

4.3.2. Dependency Injection

A session bean may use dependency injection mechanisms to acquire references to resources or other objects in its environment (see Enterprise Bean Environment). If a session bean makes use of dependency injection, the container injects these references after the bean instance is created, and before any business methods are invoked on the bean instance. If a dependency on the SessionContext is declared, or if the bean class implements the optional SessionBean interface (see The SessionBean Interface), the SessionContext is also injected at this time. If dependency injection fails, the bean instance is discarded.

Under the Enterprise Beans 3.x API, the bean class may acquire the SessionContext interface through dependency injection without having to implement the SessionBean interface. In this case, the Resource annotation (or resource-env-ref deployment descriptor element) is used to denote the bean's dependency on the SessionContext. See Enterprise Bean Environment.

4.3.3. The SessionContext Interface

If the bean specifies a dependency on the SessionContext interface (or if the bean class implements the SessionBean interface), the container must provide the session bean instance with a SessionContext object. This gives the session bean instance access to the instance's context maintained by the container. The SessionContext interface has the following methods:

- The getCallerPrincipal method returns the java.security.Principal that identifies the invoker.
- The isCallerInRole method tests if the session bean instance's caller has a particular role.
- The setRollbackOnly method allows the instance to mark the current transaction such that the only outcome of the transaction is a rollback. Only instances of a session bean with container-managed transaction demarcation are permitted to use this method.
- The getRollbackOnly method allows the instance to test if the current transaction has been marked for rollback. Only instances of a session bean with container-managed transaction demarcation are permitted to use this method.
- The getUserTransaction method returns the jakarta.transaction.UserTransaction interface. The instance can use this interface to demarcate transactions and to obtain transaction status. Only instances of a session bean with bean-managed transaction demarcation are permitted to use this method.
- The getTimerService method returns the jakarta.ejb.TimerService interface. Only stateless session beans and singleton session beans are permitted to use this method. Stateful session beans cannot be timed objects.
- The getBusinessObject(java.lang.Class<T> businessInterface) method returns a business object reference to the session bean's business interface or no-interface view. In the case of the no-interface view, the argument is of the type of the bean class. Only session beans with an Enterprise Beans 3.x business interface or no-interface view are permitted to call this method. If a subsequent invocation is made on the result of getBusinessObject, then:
 - For a stateless session bean, the invocation will be delivered to another stateless session bean instance.
 - For a stateful session bean or singleton session bean, the invocation will be delivered to the bean instance that returned the reference. The existing rules regarding reentrancy would then apply.
- The getInvokedBusinessInterface method returns the session bean business interface or nointerface view (bean class) type through which the bean was invoked.
- The getEJBObject method returns the session bean's remote component interface. Only session beans with a remote EJBObject interface are permitted to call this method.
- The getEJBHome method returns the session bean's remote home interface. Only session beans with a remote home interface are permitted to call this method.
- The getEJBLocalObject method returns the session bean's local component interface. Only session beans with a local EJBLocalObject interface are permitted to call this method.

- The getEJBLocalHome method returns the session bean's local home interface. Only session beans with a local home interface are permitted to call this method.
- The lookup method enables the session bean to look up its environment entries in the JNDI naming context.
- The wasCancelCalled method enables an asynchronous session bean method to check whether the client invoked its Future.cancel method. The SessionContext.wasCancelCalled method only returns true if the cancel method was invoked on the client Future object corresponding to the currently executing business method and the mayInterruptIfRunning parameter was set to true.
- The getContextData method enables a business method, lifecycle callback method, or timeout method to retrieve or update the interceptor and/or webservices context data associated with its invocation.

4.3.3.1. Use of the MessageContext Interface by Session Beans

A session bean that implements a web service endpoint using the Jakarta XML Web Services contracts should use the WebServiceContext, which can be injected by use of the Resource annotation. The WebServiceContext interface allows the session bean instance to see the SOAP message for the web service endpoint, as well as the properties set by the Jakarta XML Web Services message handlers, if any. The session bean may use the WebServiceContext interface to set properties for the Jakarta XML Web Services message handlers, if any. The session bean may use the WebServiceContext interface to set properties for the Jakarta XML Web Services message handlers, if any. See [4].

The jakarta.xml.ws.handler.MessageContext[4] is also accessible to interceptors for session bean web service endpoints. See InvocationContext.

4.3.4. Session Bean Lifecycle Callback Interceptor Methods

The following lifecycle event callbacks are supported for session beans. With the exception of AroundConstruct lifecycle callback interceptors (see [15]), all interceptor methods may be defined directly on the bean class or on a separate interceptor class. See Lifecycle Callback Interceptor Methods and Interceptors.

- AroundConstruct
- PostConstruct
- PreDestroy
- PostActivate
- PrePassivate

The PostConstruct callback invocations occur before the first business method invocation on the bean instance. This is at a point after which any dependency injection has been performed by the container.

The PostConstruct lifecycle callback interceptor methods execute in an unspecified security context.

The PostConstruct lifecycle callback interceptor methods for a stateless session bean execute in an

unspecified transaction context. The PostConstruct lifecycle callback interceptor methods for a singleton session bean execute in a transaction context determined by the bean's transaction management type and any applicable transaction attribute. The PostConstruct lifecycle callback interceptor methods for a stateful session bean execute in a transaction context determined by the lifecycle callback method's transaction attribute.

The PreDestroy callback notification signals that the instance is in the process of being removed by the container. In the PreDestroy lifecycle callback interceptor methods, the instance typically releases the resources that it has been holding.

The PreDestroy lifecycle callback interceptor methods execute in an unspecified security context.

The PreDestroy lifecycle callback interceptor methods for a stateless session bean execute in an unspecified transaction context. The PreDestroy lifecycle callback interceptor methods for a singleton session bean execute in a transaction context determined by the bean's transaction management type and any applicable transaction attribute. The PreDestroy lifecycle callback interceptor methods for a stateful bean execute in a transaction context determined by the lifecycle callback method's transaction attribute.

The PrePassivate and PostActivate lifecycle callback interceptor methods are only called on a stateful session bean instance if the bean is passivation capable. By default a stateful session bean is passivation capable. See Disabling Passivation of Stateful Session Beans on how to disable passivation of a stateful session bean.

The PrePassivate callback notification signals the intent of the container to passivate the instance. The PostActivate notification signals the instance it has just been reactivated. Because containers automatically maintain the conversational state of a stateful session bean instance when it is passivated, these notifications are not needed for most session beans. Their purpose is to allow stateful session beans to maintain those open resources that need to be closed prior to an instance's passivation and then reopened during an instance's activation.

The PrePassivate and PostActivate lifecycle callback interceptor methods execute in an unspecified security context.

The PrePassivate and PostActivate lifecycle callback interceptor methods execute in a transaction context determined by the lifecycle callback method's transaction attribute.

4.3.5. The SessionBean Interface

The session bean class is not required to implement the SessionBean interface or the Serializable interface. Interceptor classes for the bean are likewise not required to implement the Serializable interface.

Compatibility Note: The SessionBean interface was required to be implemented by the session bean class in earlier versions of the Enterprise Beans specification. Under the Enterprise Beans 3.x API, the functionality previously provided by the SessionBean interface is available to the bean class through selective use of dependency injection (of the SessionContext) and optional lifecycle callback interceptor methods.

The SessionBean interface defines four methods: setSessionContext, ejbRemove, ejbPassivate, and ejbActivate.

The setSessionContext method is called by the bean's container to associate a session bean instance with its context maintained by the container. Typically a session bean instance retains its session context as part of its state.

The ejbRemove notification signals that the instance is in the process of being removed by the container. In the ejbRemove method, the instance typically releases the same resources that it releases in the ejbPassivate method.

Under the Enterprise Beans 3.x API, the bean class may optionally define a PreDestroy lifecycle callback interceptor method for notification of the container's removal of the bean instance.

The ejbPassivate notification signals the intent of the container to passivate the instance. The ejbActivate notification signals the instance it has just been reactivated. Their purpose is to allow stateful session beans to maintain those open resources that need to be closed prior to an instance's passivation and then reopened during an instance's activation. The ejbPassivate and ejbActivate methods are only called on stateful session bean instances.

Under the Enterprise Beans 3.x API, the bean class may optionally define PrePassivate and/or PostActivate lifecycle callback interceptor methods for notification of the passivation/activation of the bean instance.

This specification requires that the ejbRemove, ejbActivate, and ejbPassivate methods of the SessionBean interface, and the ejbCreate method of a stateless session bean be treated as PreDestroy, PostActivate, PrePassivate and PostConstruct life cycle callback interceptor methods, respectively.

If the session bean implements the SessionBean interface, the PreDestroy annotation on the bean class can only be applied to the ejbRemove method; the PostActivate annotation can only be applied to the ejbActivate method; the PrePassivate annotation can only be applied to the ejbPassivate method. Similar requirements apply to use of deployment descriptor metadata as an alternative to the use of annotations.

4.3.6. The Session Synchronization Notifications for Stateful Session Beans

A stateful session bean class can optionally implement the jakarta.ejb.SessionSynchronization interface or annotate methods using the individual AfterBegin, BeforeCompletion, and AfterCompletion annotations. The deployment descriptor may also be used to declare the individual session synchronization methods. These provide the session bean instances with transaction synchronization

notifications. The instances can use these notifications, for example, to manage database data they may cache within transactions—e.g., if Jakarta Persistence is not used. A stateful session bean class may use either the jakarta.ejb.SessionSynchronization interface or the session synchronization annotations, but not both. If annotation are used, there must be at most one AfterBegin method, one BeforeCompletion method, and one AfterCompletion method for the bean.

The afterBegin notification signals a session bean instance that a new transaction has begun. The container invokes this method before the first business method within a transaction (which is not necessarily at the beginning of the transaction). The afterBegin notification is invoked with the transaction context. The instance may do any database work it requires within the scope of the transaction.

The beforeCompletion notification is issued when a session bean instance's client has completed work on its current transaction but prior to committing the resource managers used by the instance. At this time, the instance should write out any database updates it has cached. The instance can cause the transaction to roll back by invoking the setRollbackOnly method on its SessionContext object.

The afterCompletion notification signals that the current transaction has completed. A completion status of true indicates that the transaction has committed. A status of false indicates that a rollback has occurred. Since a session bean instance's conversational state is not transactional, it may need to manually reset its state if a rollback occurred.

All Container Providers must support the session synchronization notifications. If a bean class implements the SessionSynchronization interface, the container must invoke the afterBegin, beforeCompletion, and afterCompletion notifications as required by the specification. If the bean implementor uses the session synchronization annotations, the container must invoke only the notifications corresponding to the annotations that have been used.

If a stateful session bean's PostConstruct, PreDestroy, PrePassivate or PostActivate lifecycle callback interceptor method is invoked in the scope of a transaction, session synchronization callbacks for the transaction are not called on the bean instance.

A session synchronization method can have public, private, protected, or package level access. A session synchronization method must not be declared as final or static.

Only a stateful session bean with container-managed transaction demarcation can receive session synchronization notifications. Stateless session beans and singleton session beans must not implement the SessionSynchronization interface or use the session synchronization annotations.

There is no need for a session bean with bean-managed transaction demarcation to rely on the synchronization call backs because the bean is in control of the commit—the bean knows when the transaction is about to be committed and it knows the outcome of the transaction commit.

4.3.7. Timeout Callbacks for Stateless and Singleton Session Beans

A stateless session bean or singleton session bean can be registered with the Enterprise Beans Timer

Service for time-based event notifications. The container invokes the appropriate bean instance timeout callback method when a timer for the bean has expired. See Timer Service. Stateful session beans cannot be registered with the Enterprise Beans Timer Service, and therefore should not implement timeout callback methods.

4.3.8. Business Method Delegation

The session bean's business interface, no-interface view, component interface, or web service endpoint defines the business methods callable by a client.

The container classes that implement these are generated by the container tools. The class that implements the session bean's business interface and the class that implements the session bean's no-interface view and the class that implements a session bean's component interface delegate an invocation of a business method to the matching business method that is implemented in the session bean class. The class that handles requests to the web service endpoint invokes the session bean method that matches the web service method corresponding to the SOAP request.

4.3.9. Session Bean Creation

Except as noted below, the container creates an instance of a session bean as follows. First, the container calls the bean class constructor to create a new session bean instance. Second, the container performs any dependency injection as specified by metadata annotations on the bean class or by the deployment descriptor. This includes the bean's SessionContext, if applicable. Third, the container calls the PostConstruct lifecycle callback interceptor methods for the bean, if any. The additional steps described below in Stateful Session Beans and Stateless Session Beans apply if the session bean is invoked through the Enterprise Beans 2.1 client view APIs.

If an interceptor associated with the session bean declares an AroundConstruct lifecycle callback interceptor method, the container follows the rules for the AroundConstruct interceptors defined in the *Jakarta*® *Interceptors* specification [15].

4.3.9.1. Stateful Session Beans

If the bean is a stateful session bean and the client has used one of the create<METHOD> methods defined in the session bean's home or local home interface to create the bean, the container then calls the instance's initialization method whose signature matches the signature of the create<METHOD> invoked by the client, passing to the method the input parameters sent from the client. If the bean class is written to the Enterprise Beans 3.x API, and has been adapted for use with an earlier client view, this initialization method is a matching Init method, as designated by use of the Init annotation, or initmethod deployment descriptor element.^[16] If the bean class was written to the Enterprise Beans 2.1 or earlier API, this initialization method is a matching ejbCreate<METHOD> method, as described in ejbCreate<METHOD> Methods.

Each stateful session bean class that has a home interface must have at least one such initialization

method. The number and signatures of a session bean's initialization methods are specific to each session bean class. Since a stateful session bean represents a specific, private conversation between the bean and its client, its initialization parameters typically contain the information the client uses to customize the bean instance for its use.

4.3.9.2. Stateless Session Beans

A stateless session bean that has an Enterprise Beans 2.1 local or remote client view has a single create method on its home interface. In this case, Enterprise Beans 2.1 required the stateless session bean class to have a single no-arg ejbCreate method. Under the Enterprise Beans 3.x API, it is not required that a stateless session bean have an ejbCreate method, even when it has a home interface. An Enterprise Beans 3.x stateless session bean class may have a PostConstruct method, as described in Session Bean Lifecycle Callback Interceptor Methods.

If the stateless session bean instance has an ejbCreate method, the container treats the ejbCreate method as the instance's PostConstruct method, and, in this case, the PostConstruct annotation (or deployment descriptor metadata) can only be applied to the bean's ejbCreate method.

Since stateless session bean instances are typically pooled, the time of the client's invocation of the create method need not have any direct relationship to the container's invocation of the PostConstruct/ejbCreate method on the stateless session bean instance.

A stateless session bean that provides only a web service client view has no **create** method. If the **ejbCreate** method required by Enterprise Beans 2.1 is present, it is treated by the container as the instance's **PostConstruct** method, and is invoked when the container needs to create a new session bean instance in order to service a client request.

4.3.10. Stateful Session Bean Removal

A stateful session bean written to the Enterprise Beans 3.x API typically has one or more remove methods designated by means of the Remove annotation or remove-method deployment descriptor element.^[17] Invocation of the remove method causes the removal of the stateful session bean after the remove method successfully completes. If the Remove annotation specifies the value of retainIfException as true and the invocation of the Remove method throws an application exception, the instance is not removed. The retain-if-exception subelement of the remove-method deployment descriptor element may be explicitly specified to override the retainIfException value specified or defaulted by the Remove annotation. The default value of the retainIfException element is false. If there are multiple remove methods, their retainIfException values can differ.

4.3.11. Stateful Session Bean Timeout

A Bean Provider or Deployer may optionally assign a timeout value to a stateful session bean. The stateful session bean timeout is specified using the StatefulTimeout annotation on the bean class. It may also be specified using the stateful-timeout deployment descriptor element. If both are specified,

the deployment descriptor value overrides that of the annotation.

The timeout value is the amount of time a stateful session bean instance is permitted to remain idle (not receive any client invocations) before being removed by the container. A timeout value of -1 indicates that the bean must not be removed due to timeout for as long as the application is deployed. A timeout value of 0 indicates that the bean is immediately eligible for removal after becoming idle.

If a stateful session bean timeout is not designated using this standard metadata, the container determines when to end the lifetime of the bean, possibly based on vendor-specific configuration. The details of such configuration are beyond the scope of the specification.

A stateful session bean instance must not be removed due to timeout while it is associated with a transaction or while it is processing a business method or callback. The full stateful session bean life cycle is covered in Stateful Session Beans.

4.3.12. Business Method Interceptor Methods for Session Beans

The AroundInvoke interceptor methods are supported for session beans. These interceptor methods may be defined on the bean class and/or on interceptor classes, and apply to the handling of the invocation of the business methods of the bean's business interface, no-interface view, component interface, and/or web service endpoint.

For stateful session beans that use the session synchronization notifications, the afterBegin notification occurs before any AroundInvoke method invocations, and the beforeCompletion notification occurs after all AroundInvoke invocations have finished.

Interceptors are described in Interceptors.

4.3.13. Serializing Session Bean Methods

The following requirements apply to stateless and stateful session beans. See Singleton Session Bean Concurrency for singleton session bean concurrency requirements.

The container serializes calls to each stateful and stateless session bean instance. Most containers will support many instances of a session bean executing concurrently; however, each instance sees only a serialized sequence of method calls. Therefore, a stateful or stateless session bean does not have to be coded as reentrant.

The container must serialize all the container-invoked callbacks (that is, the business method interceptor methods, lifecycle callback interceptor methods, timeout callback methods, beforeCompletion methods, and so on), and it must serialize these callbacks with the client-invoked business method calls.

By default, clients are allowed to make concurrent calls to a stateful session object and the container is required to serialize such concurrent requests. Note that the container never permits multi-threaded access to the actual stateful session bean instance. For this reason, Read/Write method locking metadata, as well as the bean-managed concurrency mode, are not applicable to stateful session beans

and must not be used.^[18] See Singleton Session Bean Concurrency for a description of how these concurrency modes and locking types apply to singleton session beans.

The Bean Provider may optionally specify that concurrent client requests to a stateful session bean are prohibited. This is done using the AccessTimeout annotation or the access-timeout deployment descriptor element with a value of 0. In this case, if a client-invoked business method is in progress on an instance when another client-invoked call, from the same or different client, arrives at the same stateful session bean istance, if the second client is a client of the bean's business interface or no-interface view, the concurrent invocation must result in the second client receiving the jakarta.ejb.ConcurrentAccessException.^[19] If the Enterprise Beans 2.1 client view is used, the container must throw the java.rmi.RemoteException if the second client is a remote client, or the jakarta.ejb.EJBException if the second client is a local client.

There is no need for any restrictions against concurrent client access to stateless session beans because the container routes each request to a different instance of the stateless session bean class.

4.3.13.1. Stateful Session Bean Concurrent Access Timeouts

The AccessTimeout annotation is used to specify the amount of time a stateful session bean request should block in the case that it cannot immediately access a bean instance that is already processing a different request. If an access attempt times out, the container throws the jakarta.ejb.ConcurrentAccessTimeoutException to the client.

The AccessTimeout annotation can be specified on a business method or on the bean class (or superclass). The AccessTimeout annotation specified on a class applies the access timeout to all business methods of that class. If the AccessTimeout annotation is specified on both the class and on a business method of that class, the method-level annotation takes precedence.

An AccessTimeout value of -1 indicates that a concurrent client request will block indefinitely until it can proceed.

4.3.14. Transaction Context of Session Bean Methods

The following session bean methods are invoked in the scope of a transaction determined by the transaction attribute specified in the bean's metadata annotations or deployment descriptor.

- An implementation of a method defined in a session bean's business interface or component interface or no-interface view.
- A web service method.
- A timeout callback method
- A singleton session bean's PostConstruct or PreDestroy lifecycle callback interceptor method.

A stateful session bean's PostConstruct, PreDestroy, PrePassivate or PostActivate lifecycle callback interceptor method is invoked in the scope of a transaction determined by the transaction attribute specified in the lifecycle callback method's metadata annotations or deployment descriptor.

A stateful session bean's afterBegin and beforeCompletion methods are always called with the same transaction context as the business methods executed between the afterBegin and beforeCompletion methods.

A session bean's constructor, setSessionContext, other dependency injection methods, other life cycle callback interceptor methods, and afterCompletion methods are called with an unspecified transaction context. Refer to Handling of Methods that Run with "an unspecified transaction context" for how the container executes methods with an unspecified transaction context.

If database operations are performed within a stateful session bean's PostConstruct, PreDestroy, PrePassivate or PostActivate lifecycle callback interceptor methods these operations will not be part of the client's transaction. If such a transaction is rolled back, the instance is discarded. See Dealing with Exceptions for rules on dealing with exceptions in stateful session beans.

4.4. Access in the Global JNDI Namespace

The Jakarta EE Platform Specification defines a standardized global JNDI namespace and a series of related namespaces that map to the various scopes of a Jakarta EE application. These namespaces can be used by applications to portably retrieve references to components and resources. This specification defines the JNDI names by which session beans are required to be registered within these namespaces.

4.4.1. Syntax

Each portable session bean global JNDI name has the following syntax:

java:global[/<app-name>]/<module-name>/<bean-name>[!<fully-qualified-interface-name>]

- <app-name> only applies if the session bean is packaged within an .ear file. It defaults to the base name of the .ear file with no filename extension, unless specified by the application.xml deployment descriptor.
- <module-name> is the name of the module in which the session bean is packaged. In a stand-alone ejb-jar file or .war file, <module-name> defaults to the base name of the module with any filename extension removed. In an ear file, the <module-name> defaults to the pathname of the module with any filename extension removed, but with any directory names included. The default module name can be overridden using the module-name element of ejb-jar.xml file (for ejb-jar files) or web.xml file (for .war files).
- <bean-name> is the ejb-name of the enterprise bean. For enterprise beans defined via annotations, it defaults to the *unqualified* name of the session bean class, unless otherwise specified by the name element of the Stateless, Stateful, or Singleton annotation. For enterprise beans defined via the ejb-jar.xml file, it is specified in the ejb-name deployment descriptor element.

The container registers a separate JNDI name entry for each local business interface, each remote business interface, any no-interface view, any local home interface, and any remote home interface. For the no-interface view, the last portion of the entry name is the fully-qualified name of the bean class.

In addition to the previous requirements, if the bean exposes only one of the applicable client interfaces (or, alternatively has only a no-interface view), the container registers an entry for that view with the following syntax:

java:global[/<app-name>]/<module-name>/<bean-name>

The container is also required to make session bean JNDI names available through the java:app and java:module namespaces.^[20]

4.4.1.1. java:app

The java:app prefix allows a component executing within a Jakarta EE application to access an application-specific namespace. The resulting syntax is:

java:app/<module-name>/<bean-name>[!<fully-qualified-interface-name>]

Note that <module-name> is a required part of the syntax, even for names based on session bean components packaged within a stand-alone module.

4.4.1.2. java:module

The java:module prefix allows a component executing within a Jakarta EE application to access a module-specific namespace. The resulting syntax is:

java:module/<bean-name>[!<fully-qualified-interface-name>]

4.4.2. Examples

The following examples show the resulting global JNDI names for various session beans.

4.4.2.1. Session bean exposing a single local business interface

```
package com.acme;
@Stateless
public class FooBean implements Foo { ... }
```

If FooBean is packaged in fooejb.jar without a deployment descriptor and deployed as a stand-alone module, the resulting JNDI name entries are:

java:global/fooejb/FooBean
java:global/fooejb/FooBean!com.acme.Foo

java:app/fooejb/FooBean
java:app/fooejb/FooBean!com.acme.Foo

java:module/FooBean
java:module/FooBean!com.acme.Foo

If FooBean is packaged in fooejb.jar within fooapp.ear, without the use of any deployment descriptors, the resulting global JNDI name entries are:

java:global/fooapp/fooejb/FooBean
java:global/fooapp/fooejb/FooBean!com.acme.Foo

java:app/fooejb/FooBean
java:app/fooejb/FooBean!com.acme.Foo

java:module/FooBean java:module/FooBean!com.acme.Foo

If FooBean is packaged in a stand-alone fooweb.war file, without the use of any deployment descriptors, the resulting global JNDI name entries are:

java:global/fooweb/FooBean
java:global/fooweb/FooBean!com.acme.Foo

java:app/fooweb/FooBean
java:app/fooweb/FooBean!com.acme.Foo

java:module/FooBean
java:module/FooBean!com.acme.Foo

If FooBean is packaged in fooweb.war within fooapp.ear, without the use of any deployment descriptors, the resulting global JNDI name entries are:

java:global/fooapp/fooweb/FooBean
java:global/fooapp/fooweb/FooBean!com.acme.Foo

java:app/fooweb/FooBean
java:app/fooweb/FooBean!com.acme.Foo

java:module/FooBean java:module/FooBean!com.acme.Foo

4.4.2.2. Session bean exposing multiple client views

```
package com.acme;
@Singleton(name="Shared")
@LocalBean
@Remote(com.acme.SharedRemote.class)
public class SharedBean { ... }
```

If SharedBean is packaged in shared.jar without a deployment descriptor and deployed as a stand-alone module, the resulting global JNDI name entries are:

java:global/shared/Shared!com.acme.SharedBean
java:global/shared/Shared!com.acme.SharedRemote

java:app/shared/Shared!com.acme.SharedBean
java:app/shared/Shared!com.acme.SharedRemote

java:module/Shared!com.acme.SharedBean
java:module/Shared!com.acme.SharedRemote

4.5. Asynchronous Methods

A session bean can expose methods with asynchronous client invocation semantics. For asynchronous invocations, control returns to the client before the container dispatches the invocation to a bean instance. An asynchronous method is a business method exposed through one or more of the remote business, local business, or no-interface session bean views.

Asynchronous methods can return a Future<V> object that allows the client to retrieve a result value, check for exceptions, or attempt to cancel an in-progress invocation.

4.5.1. Metadata

The Asynchronous annotation is used to designate which business methods are asynchronous.

The Asynchronous annotation can be applied to a particular business method of a bean class (or superclass), or to the bean class (or superclass). If the Asynchronous annotation is applied at the class level, all business methods declared on that specific class are asynchronous.

Asynchronous methods can also be designated via the deployment descriptor.

Asynchronous method invocation semantics only apply to the no-interface, local business, and remote business client views. Support for asynchronous business methods exposed through the local component, remote component, and web service client views is not required by this specification, and applications which expose such views with asynchronous methods will not be portable.

4.5.2. Method Requirements

The valid return type of an asynchronous method is either void or java.util.concurrent.Future<V>, where V is the result value type.

An asynchronous method with return type void must not declare any application exceptions. An asynchronous method with return type Future<V> is permitted to declare application exceptions.

4.5.2.1. Return Values

The Bean Provider makes the result value of an asynchronous invocation available to the client by returning a Future<V> object for which both get() methods return the result value. A concrete Future<V> implemention called jakarta.ejb.AsyncResult<V> is provided by the container as a convenience. The AsyncResult<V> class has a constructor that takes the result value as a parameter.

Example:

```
@Asynchronous
public Future<Integer> performCalculation(...) {
    // ... do calculation
    Integer result = ...;
    return new AsyncResult<Integer>(result);
}
```

Note that the Future<V> object returned from the bean class method (including any instance of AsyncResult<V>) is *only* used as a way to pass the result value to the container. This object is not given directly to the caller, since by definition the caller already has a container-generated Future<V> object that was returned from the original invocation.

4.5.2.2. Method cancellation

A client can request that an asynchronous invocation be cancelled by calling the Future<V>.cancel(boolean mayInterruptIfRunning) method. The Bean Provider can check whether the client has requested cancellation by calling the SessionContext.wasCancelCalled() method within the context of the asynchronous method. See Asynchronous Invocations for the description of the client Future contract.

4.5.3. Transactions

The client's transaction context does not propagate with an asynchronous method invocation. From the Bean Provider's point of view, there is never a transaction context flowing in from the client. This means, for example, that the semantics of the REQUIRED transaction attribute on an asynchronous method are exactly the same as REQUIRES_NEW.

4.5.4. Security

The caller security principal propagates with an asynchronous method invocation. Caller security principal propagation behaves exactly the same for asynchronous method invocations as it does for synchronous session bean invocations.

4.5.5. Client Exception Behavior

Client exception behavior depends on whether the asynchronous method has return type void or Future < V >.

If the asynchronous method has return type void, then once control has returned from the client's method call no exceptions occurring during the processing of the invocation will be delivered to the client. For this reason, asynchronous methods with return type void must not declare application exceptions.

If the asynchronous method has return type Future<V>, an exception thrown from the processing of the asynchronous method invocation is accessible to the client via the getCause() method of a java.util.concurrent.ExecutionException thrown from either Future.get() method.

4.6. Stateful Session Beans

4.6.1. Stateful Session Bean Lifecycle State Diagram

The following figure illustrates the life cycle of a stateful session bean instance.

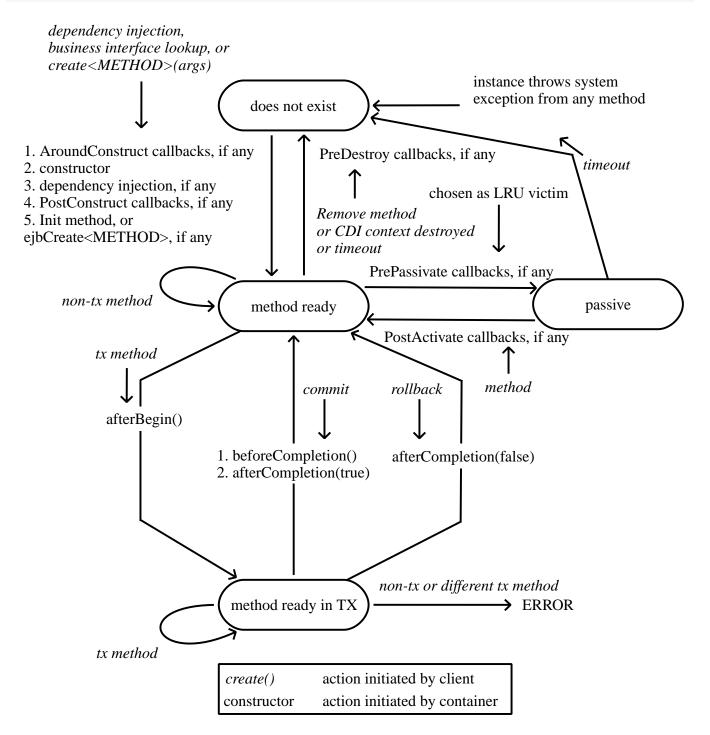


Figure 5. Life Cycle of a Stateful Session Bean Instance

The following steps describe the life cycle of a stateful session bean instance:

A session bean instance's life starts when a client obtains a reference to a stateful session bean instance through dependency injection or JNDI lookup, or when the client invokes a create<METHOD> method on the session bean's home interface. This causes the container to invoke the session bean class constructor to create a new session bean instance.^[21] Next, the container performs any dependency injection as specified by metadata annotations on the bean class or by the deployment descriptor. The container then calls the PostConstruct lifecycle callback interceptor method(s) for

the bean, if any. Finally, if the session bean was written to the Enterprise Beans 2.1 client view, the container invokes the matching ejbCreate<METHOD> or Init method on the instance. The container then returns the session object reference to the client. The instance is now in the method ready state.

NOTE: When a stateful session bean is looked up or otherwise obtained through the explicit JNDI lookup mechanisms, the container must provide a new stateful session bean instance, as required by the Jakarta EE specification (Section "Java Naming and Directory Interface (JNDI) Naming Context" [14]).

- The session bean instance is now ready for client's business methods. Based on the transaction attributes in the session bean's metadata annotations and/or deployment descriptor and the transaction context associated with the client's invocation, a business method is executed either in a transaction context or with an unspecified transaction context (shown as "tx method" and "non-tx method" in the diagram). See Support for Transactions for how the container deals with transactions.
- A non-transactional method is executed while the instance is in the method ready state.
- An invocation of a transactional method causes the instance to be included in a transaction. When the session bean instance is included in a transaction, the container issues the afterBegin method on it if the session bean has an afterBegin callback method.^[22] The afterBegin method is invoked on the instance before any business method or business method interceptor method is executed as part of the transaction. The instance becomes associated with the transaction and will remain associated with the transaction until the transaction completes.
- Session bean methods invoked by the client in this transaction can now be delegated to the bean instance. An error occurs if a client attempts to invoke a method on the session object and the bean's metadata annotations and/or deployment descriptor for the method requires that the container invoke the method in a different transaction context than the one with which the instance is currently associated or in an unspecified transaction context.
- If a transaction commit has been requested, the transaction service notifies the container of the commit request before actually committing the transaction, and the container issues the beforeCompletion callback on the instance if the session bean has a beforeCompletion callback method.^[22] When beforeCompletion is invoked, the instance should write any cached updates to the database.^[23] If a transaction rollback had been requested instead, the rollback status is reached without the container issuing a beforeCompletion. The container may not call the beforeCompletion method if the transaction has been marked for rollback (nor does the instance write any cached updates to the database).
- The transaction service then attempts to commit the transaction, resulting in either a commit or rollback.
- When the transaction completes, the container issues afterCompletion on the instance if the session bean has an afterCompletion callback method,^[22] specifying the status of the completion (either commit or rollback). If a rollback occurred, the bean instance may need to reset its conversational state back to the value it had at the beginning of the transaction.
- The container's caching algorithm may decide that the bean instance should be evicted from

memory. (This could be done at the end of each method, or by using an LRU policy). The container invokes the PrePassivate lifecycle callback interceptor method(s) for the bean instance, if any. After this completes, the container saves the instance's state to secondary storage. A session bean can be passivated only between transactions, and not within a transaction.

- While the instance is in the passivated state, the container may remove the session object after the expiration of a timeout specified by the Deployer. All object references and handles for the session object become invalid. If a client attempts to invoke a method on the bean's business interface, the container will throw the jakarta.ejb.NoSuchEJBException.^[24] If the Enterprise Beans 2.1 client view is used, the container will throw the java.rmi.NoSuchObjectException if the client is a remote client, or the jakarta.ejb.NoSuchObjectLocalException if the client.
- If a client invokes a session object whose session bean instance has been passivated, the container will activate the instance. To activate the session bean instance, the container restores the instance's state from secondary storage and invokes the PostActivate method for the instance, if any.
- The session bean instance is again ready for client methods.
- When the client calls a business method of the bean that has been designated as a Remove method on the bean class or a remove method on the home or component interface, the container invokes PreDestroy lifecycle callback interceptor methods, if any, for the bean instance after the Remove method completes.^[25] This ends the life of the session bean instance and the associated session object. If a client subsequently attempts to invoke a method on the bean's business interface, the container will throw the jakarta.ejb.NoSuchEJBException.^[26] If the Enterprise Beans 2.1 client view is used, any subsequent attempt causes the java.rmi.NoSuchObjectException to be thrown if the client is a remote client, or the jakarta.ejb.NoSuchObjectLocalException if the client is a local client. (The java.rmi.NoSuchObjectException is a subclass of the java.rmi.RemoteException; the jakarta.ejb.NoSuchObjectLocalException is a subclass of the jakarta.ejb.EJBException). If the Remove method completes successfully or if the Remove method throws an application exception for which retainIfException is not true or if a system exception is thrown, session synchronization methods are not called on the bean instance. If an application exception is thrown for which retainIfException is true, the bean is neither destroyed nor discarded, and session synchronization methods, if any, are called on the instance at the end of transaction. A container can also invoke the **PreDestroy** method on the instance without a client call to remove the session object:
 - $\circ~$ After the lifetime of the Enterprise Beans object has expired
 - When the CDI context, to which the Enterprise Beans object belongs to, is destroyed.

The container must call the afterBegin, beforeCompletion, and afterCompletion methods if the session bean class implements, directly or indirectly, the SessionSynchronization interface, or if the bean class uses the session synchronization annotations.

4.6.2. Operations Allowed in the Methods of a Stateful Session Bean Class

Operations Allowed in the Methods of a Stateful Session Bean defines the methods of a stateful session bean class from which the session bean instances can access the methods of the jakarta.ejb.SessionContext interface, the java:comp/env environment naming context, resource managers, Timer methods, the EntityManager and EntityManagerFactory methods, and other enterprise beans.

If a session bean instance attempts to invoke a method of the SessionContext interface, and that access is not allowed in Operations Allowed in the Methods of a Stateful Session Bean, the container must throw the java.lang.IllegalStateException.

If a session bean instance attempts to access a resource manager, an enterprise bean, an entity manager or entity manager factory, and that access is not allowed in Operations Allowed in the Methods of a Stateful Session Bean, the behavior is undefined by the Enterprise Beans architecture.

If a session bean instance attempts to invoke a method of the Timer interface and the access is not allowed in Operations Allowed in the Methods of a Stateful Session Bean, the container must throw the java.lang.IllegalStateException.

Bean method	Bean method can perform the following operations	
	Container-managed transaction demarcation	Bean-managed transaction demarcation
constructor	-	-
dependency injection methods (e.g., setSessionContext)	SessionContext methods getEJBHome, getEJBLocalHome, lookup JNDI access to java:comp/env	SessionContext methods getEJBHome, getEJBLocalHome, lookup JNDI access to java:comp/env
	SessionContext methods	SessionContext methods
PostConstruct, PreDestroy, PrePassivate, PostActivate lifecycle callback interceptor methods Note A	getBusinessObject,getEJBHome,getEJBLocalHome,getEJBLocalHome,getRollbackOnly,setRollbackOnly,getCallerPrincipal,isCallerInRole,getEJBLocalObject,lookup,getContextDataJNDI access to java:comp/envResource manager accessEnterprise bean accessEntityManagerFactory accessEntityManager access	getBusinessObject, getEJBHome, getEJBLocalHome, getCallerPrincipal, isCallerInRole, getEJBObject, getEJBLocalObject, getUserTransaction, lookup, getContextData UserTransaction methods JNDI access to java:comp/env Resource manager access Enterprise bean access Enterprise bean access EntityManagerFactory access EntityManager access

Table 1. Operations Allowed in the Methods of a Stateful Session Bean

Bean method	Bean method can perform the following operations	
	SessionContext methods	SessionContext methods
business method from business interface or from no-interface view or from component interface; business method interceptor method	SessionContext methods getBusinessObject, getEJBHome, getEJBLocalHome, getCallerPrincipal, getRollbackOnly, isCallerInRole, setRollbackOnly, getEJBObject, getEJBLocalObject, getEJBLocalObject, getInvokedBusinessInterface, wasCancelCalled, lookup, getContextData JNDI access to java:comp/env Resource manager access Enterprise bean access EntityManagerFactory access EntityManager access Timer methods	SessionContext methods getBusinessObject, getEJBHome, getEJBLocalHome, getCallerPrincipal, isCallerInRole, getEJBObject, getEJBLocalObject, getInvokedBusinessInterface, wasCancelCalled, getUserTransaction, lookup, getContextData UserTransaction methods JNDI access to java:comp/env Resource manager access Enterprise bean access EntityManagerFactory access EntityManager access Timer methods

Bean method	Bean method can perform the following operations	
afterBegin beforeCompletion	SessionContext methodsgetBusinessObject,getEJBHome,getEJBLocalHome,getCallerPrincipal,getRollbackOnly,isCallerInRole,setRollbackOnly, getEJBObject,getEJBLocalObject,lookup,getContextDataJNDI access to java:comp/envResource manager accessEnterprise bean accessEntityManagerFactory accessEntityManager accessTimer methods	N/A (a bean with bean-managed transaction demarcation cannot implement the SessionSynchronization interface or use the session synchronization annotations)
afterCompletion	SessionContext methods getBusinessObject, getEJBHome, getEJBLocalHome, getCallerPrincipal, isCallerInRole, getEJBObject, getEJBLocalObject, lookup, getContextData JNDI access to java:comp/env	

Notes:

[A] If a client calls lifecycle callback method through a business interface or a no-interface view, the method is treated like a business method.

Notes:

- The PostConstruct, PreDestroy, PrePassivate, PostActivate, and/or ejbCreate<METHOD>, ejbRemove, ejbPassivate, and ejbActivate methods of a stateful session bean with container-managed transaction demarcation are invoked in the scope of a transaction determined by the transaction attribute specified in the bean's metadata annotations or deployment descriptor.
- The Init methods of a session bean with container-managed transaction demarcation execute with an unspecified transaction context. Refer to Handling of Methods that Run with "an unspecified transaction context" for how the container executes methods with an unspecified transaction

context.

• In some cases, lifecycle callback interceptor methods initiated solely by the container without an associated client invocation run in an unspecified security context, e.g., a PostConstruct method callback invoked as a side-effect of the injection of a remote or local business interface reference. However, the container is still required to permit client calls to these methods according to the rules in this table (see note).

Additional restrictions:

• The getRollbackOnly and setRollbackOnly methods of the SessionContext interface should be used only in the session bean methods that execute in the context of a transaction. The container must throw the java.lang.IllegalStateException if the methods are invoked while the instance is not associated with a transaction.

The reasons for disallowing the operations in Operations Allowed in the Methods of a Stateful Session Bean follow:

- Invoking the getBusinessObject method is disallowed if the session bean does not define a business interface or a no-interface view.
- Invoking the getInvokedBusinessInterface method is disallowed if the session bean does not define a business interface or a no-interface view. It is also disallowed if the current business method was not invoked through a business interface or the no-interface view.
- Invoking the getEJBObject and getEJBHome methods is disallowed if the session bean does not define a remote component client view.
- Invoking the getEJBLocalObject and getEJBLocalHome methods is disallowed if the session bean does not define a local component client view.
- Invoking the getRollbackOnly and setRollbackOnly methods is disallowed in the session bean methods for which the container does not have a meaningful transaction context, and to all session beans with bean-managed transaction demarcation.
- Accessing resource managers and enterprise beans is disallowed in the session bean methods for which the container does not have a meaningful transaction context and/or client security context.
- The UserTransaction interface is unavailable to enterprise beans with container-managed transaction demarcation.
- The TimerService interface is unavailable to stateful session beans.
- Invoking the getEJBObject and getEJBLocalObject methods is disallowed in the session bean methods in which there is no session object identity established for the instance.
- Invoking the wasCancelCalled method is disallowed except when inside the context of the asynchronous methods that declare Future<V> object as the returning type.

4.6.3. Dealing with Exceptions

A RuntimeException that is not an application exception thrown from any method of the stateful session bean class (including the business methods and the lifecycle callback interceptor methods invoked by the container) results in the transition to the "does not exist" state. Exception handling is described in detail in Exception Handling. See the *Jakarta Interceptors* specification [15] for the rules pertaining to lifecycle callback interceptor methods when more than one such method applies to the bean class.

From the client perspective, the corresponding session object does not exist any more. If a client subsequently attempts to invoke a method on the bean's business interface or the no-interface view, the container will throw the jakarta.ejb.NoSuchEJBException.^[27] If the Enterprise Beans 2.1 client view is used, the container will throw the java.rmi.NoSuchObjectException if the client is a remote client, or the jakarta.ejb.NoSuchObjectLocalException if the client.

4.6.4. Missed PreDestroy Calls

The Bean Provider cannot assume that the container will always invoke the PreDestroy lifecycle callback interceptor method(s) (or ejbRemove method) for a stateful session bean instance. The following scenarios result in the PreDestroy lifecycle callback interceptor method(s) not being called for an instance:

- A crash of the Enterprise Beans container.
- A system exception thrown from the instance's method to the container.
- A timeout of client inactivity while the instance is in the passive state. The timeout is specified by the Deployer in an Enterprise Beans container implementation-specific way.

If resources are allocated in a PostConstruct lifecycle callback interceptor method (or ejbCreate<METHOD> method) and/or in the business methods, and normally released in a PreDestroy lifecycle callback interceptor method, these resources will not be automatically released in the above scenarios. The application using the stateful session bean should provide some clean up mechanism to periodically clean up the unreleased resources.

For example, if a shopping cart component is implemented as a session bean, and the session bean stores the shopping cart content in a database, the application should provide a program that runs periodically and removes "abandoned" shopping carts from the database.

4.6.5. Disabling Passivation of Stateful Session Beans

By default, the container may passivate a stateful session bean instance to a secondary storage to save resources. However, the Bean Provider can optionally configure the stateful session bean to prevent passivation of its instances.

For example, a stateful session bean instance may contain non-serializable attributes which would lead to runtime exceptions during passivation, or passivation and activation of such instances may cause

degradation of application performance.

If the passivationCapable element of the Stateful annotation is set to false or the passivation-capable element of the session deployment descriptor element is set to false, the container must not attempt to passivate instances of the bean.

Note: application server vendors may use passivation as a technique to provide high availability of stateful session beans by replicating their state from one JVM instance to another across which the container is distributed. In a failure situation, a stateful session bean is made available on a new JVM instance by what is commonly called stateful session bean failover. If a container implementation supports failover of stateful session beans using bean passivation, the failover capability for not passivation capable stateful session beans is not defined.

4.6.6. Transaction Semantics of Initialization, Destruction, Activation and Passivation

By default a stateful session bean's PostConstruct, PreDestroy, PrePassivate and PostActivate methods are executed in an unspecified transactional context. A PostConstruct, PreDestroy, PrePassivate and PostActivate method of a stateful session bean with container-managed transaction demarcation is permitted to have transaction attribute REQUIRES_NEW or NOT_SUPPORTED (RequiresNew or NotSupported if the deployment descriptor is used to specify the transaction attribute).

4.6.7. Restrictions for Transactions

The state diagram implies the following restrictions on transaction scoping of the client invoked business methods. The restrictions are enforced by the container and must be observed by the client programmer.

- A stateful session bean instance can participate in at most a single transaction at a time.
- If a stateful session bean instance is participating in a transaction, it is an error for a client to invoke a method on the session object such that the transaction attribute specified in the bean's metadata annotations and/or the deployment descriptor would cause the container to execute the method in a different transaction context or in an unspecified transaction context. In such a case, the jakarta.ejb.EJBException will be thrown to a client of the bean's business interface.^[28] If the Enterprise Beans 2.1 client view is used, the container throws the java.rmi.RemoteException to the client if the client is a remote client, or the jakarta.ejb.EJBException if the client is a local client.

If a stateful session bean instance is participating in a transaction, it is an error for a client to invoke the remove method on the session object's home or component interface object. The container must detect such an attempt and throw the jakarta.ejb.RemoveException to the client. The container should not mark the client's transaction for rollback, thus allowing the client to recover. Note that this restriction only applies to the remove method on the session object's home or component interface, not to the invocation of Remove methods.

4.7. Stateless Session Beans

Stateless session beans are session beans whose instances have no conversational state. This means that all bean instances are equivalent when they are not involved in servicing a client-invoked method.

The term "stateless" signifies that an instance has no state for a specific client. However, the instance variables of the instance can contain the state across client-invoked method calls. Examples of such state include an open database connection and an object reference to an enterprise bean object.

The Bean Provider must exercise caution if retaining any application state across method calls. In particular, references to bean instance variables should not be returned through multiple local interface method calls.

Because all instances of a stateless session bean are equivalent, the container can choose to delegate a client-invoked method to any available instance. This means, for example, that the container may delegate the requests from the same client within the same transaction to different instances, and that the container may interleave requests from multiple transactions to the same instance.

A container only needs to retain the number of instances required to service the current client load. Due to client "think time", this number is typically much smaller than the number of active clients. Passivation is not needed or used for stateless session beans. The container creates another stateless session bean instance if one is needed to handle an increase in client work load. If a stateless session bean is not needed to handle the current client work load, the container can destroy it.

Because stateless session beans minimize the resources needed to support a large population of clients, depending on the implementation of the container, applications that use stateless session beans may scale somewhat better than those using stateful session beans. However, this benefit may be offset by the increased complexity of the client application that uses the stateless beans.

There is no fixed mapping between clients and stateless instances. The container simply delegates a client's work to any available instance that is method-ready.

Compatability Note: Local and remote clients using the Enterprise Beans 2.1 client view interfaces use the create and remove methods on the home interface of a stateless session bean in the same way as on a stateful session bean. To the Enterprise Beans 2.1 client, it appears as if the client controls the life cycle of the session object. However, the container handles the create and remove calls without necessarily creating and removing an Enterprise Beans instance. The home interface of a stateless session bean must have one create method that takes no arguments. The create method of the remote home interface must return the session bean's remote interface. The create method of the local home interface must return the session bean's local interface. There can be no other create methods in the home interface.

A stateless session bean must not implement the jakarta.ejb.SessionSynchronization interface or use the session synchronization annotations.

4.7.1. Stateless Session Bean Lifecycle State Diagram

When a client calls a method on a stateless session object or invokes a method on a stateless session bean through its web service client view, the container selects one of its method-ready instances and delegates the method invocation to it.

The following figure illustrates the life cycle of a stateless session bean instance.

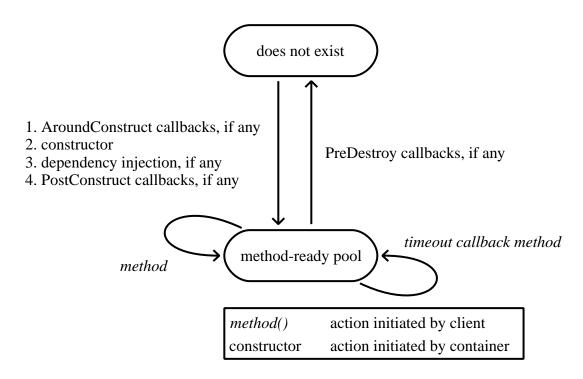


Figure 6. Life Cycle of a Stateless Session Bean

The following steps describe the life cycle of a stateless session bean instance:

- A stateless session bean instance's life starts when the container invokes the session bean class constructor to create a new session bean instance.^[29] Next, the container performs any dependency injection as specified by metadata annotations on the bean class or by the deployment descriptor. The container then calls the PostConstruct lifecycle callback interceptor methods for the bean, if any. The container can perform the instance creation at any time—there is no direct relationship to a client's invocation of a business method or the create method.
- The session bean instance is now ready to be delegated a business method call from any client or a call from the container to a timeout callback method.
- When the container no longer needs the instance (usually when the container wants to reduce the number of instances in the method-ready pool), the container invokes the PreDestroy lifecycle callback interceptor methods for it, if any. This ends the life of the stateless session bean instance.

4.7.2. Operations Allowed in the Methods of a Stateless Session Bean Class

Operations Allowed in the Methods of a Stateless Session Bean defines the methods of a stateless session bean class in which the session bean instances can access the methods of the

jakarta.ejb.SessionContext interface, the java:comp/env environment naming context, resource managers, TimerService and Timer methods, the EntityManager and EntityManagerFactory methods, and other enterprise beans.

If a session bean instance attempts to invoke a method of the SessionContext interface, and the access is not allowed in Operations Allowed in the Methods of a Stateless Session Bean, the container must throw the java.lang.IllegalStateException.

If a session bean instance attempts to invoke a method of the TimerService or Timer interface and the access is not allowed in Operations Allowed in the Methods of a Stateless Session Bean, the container must throw the java.lang.IllegalStateException.

If a session bean instance attempts to access a resource manager, an enterprise bean, an entity manager or entity manager factory, and the access is not allowed in Operations Allowed in the Methods of a Stateless Session Bean, the behavior is undefined by the Enterprise Beans architecture.

Bean method	Bean method can perform the following operations	
	Container-managed transaction demarcation	Bean-managed transaction demarcation
constructor	-	-
dependency injectionmethods (e.g., setSessionContext)	SessionContext methods getEJBHome, getEJBLocalHome, lookup JNDI access to java:comp/env	SessionContext methods getEJBHome, getEJBLocalHome, lookup JNDI access to java:comp/env
PostConstruct, PreDestroy lifecycle callback interceptor methods Note A	SessionContext methods getBusinessObject, getEJBHome, getEJBLocalHome, getEJBObject, getEJBLocalObject, getTimerService, lookup, getContextData JNDI access to java:comp/env EntityManagerFactory access	SessionContext methods getBusinessObject, getEJBHome, getEJBLocalHome, getEJBObject, getEJBLocalObject, getUserTransaction, getTimerService, lookup, getContextData JNDI access to java:comp/env EntityManagerFactory access

Table 2. Operations Allowed in the Methods of a Stateless Session Bean

Bean method	Bean method can perform the following operations	
	SessionContext methods	SessionContext methods
business method from business interface or from no-interface view or from component interface; business method interceptor method	getBusinessObject, getEJBHome, getEJBLocalHome, getCallerPrincipal, isCallerInRole, getRollbackOnly, setRollbackOnly, getEJBObject, getEJBLocalObject, getTimerService, getInvokedBusinessInterface, wasCancelCalled, getContextDataJNDI access to java:comp/env Resource manager access 	getBusinessObject, getEJBHome, getEJBLocalHome, getCallerPrincipal, isCallerInRole, getEJBObject, getEJBLocalObject, getUserTransaction, getTimerService, getInvokedBusinessInterface, wasCancelCalled, lookup, getContextData UserTransaction methods JNDI access to java:comp/env Resource manager access Enterprise bean access EntityManagerFactory access EntityManager access TimerService and Timer methods
business method from web service endpoint	SessionContext methods getBusinessObject, getEJBHome, getEJBLocalHome, getCallerPrincipal, isCallerInRole, getRollbackOnly, getEJBObject, getEJBLocalObject, getTimerService, lookup, getContextData Message context methods JNDI access to java:comp/env Resource manager access Enterprise bean access EntityManagerFactory access EntityManager access TimerService and Timer methods	SessionContext methods getBusinessObject, getEJBHome, getEJBLocalHome, getCallerPrincipal, isCallerInRole, getEJBObject, getEJBLocalObject, getUserTransaction, getTimerService, lookup, getContextData UserTransaction methods Message context methods JNDI access to java:comp/env Resource manager access Enterprise bean access EntityManagerFactory access EntityManager access TimerService and Timer methods

Bean method	Bean method can perform	Bean method can perform the following operations		
	SessionContext methods	SessionContext methods		
	getBusinessObject,	getBusinessObject,		
	getEJBHome,	getEJBHome,		
	getEJBLocalHome,	getEJBLocalHome,		
	getCallerPrincipal,	getCallerPrincipal,		
	isCallerInRole,	isCallerInRole, getEJBObject,		
	getRollbackOnly,	getEJBLocalObject,		
	setRollbackOnly, getEJBObject,	getUserTransaction,		
timeout callback method	getEJBLocalObject,	getTimerService, lookup,		
	getTimerService, lookup,	getContextData		
	getContextData			
		UserTransaction methods		
	JNDI access to java:comp/env	JNDI access to java:comp/env		
	Resource manager access	Resource manager access		
	Enterprise bean access	Enterprise bean access		
	EntityManagerFactory access	EntityManagerFactory access		
	EntityManager access	EntityManager access		
	TimerService and Timer	TimerService and Timer		
	methods	methods		

Notes:

[A] If a client calls lifecycle callback method through a business interface or a no-interface view, the method is treated like a business method.

Additional restrictions:

• The getRollbackOnly and setRollbackOnly methods of the SessionContext interface should be used only in the session bean methods that execute in the context of a transaction. The container must throw the java.lang.IllegalStateException if the methods are invoked while the instance is not associated with a transaction.

The reasons for disallowing operations in Operations Allowed in the Methods of a Stateless Session Bean:

- Invoking the getBusinessObject method is disallowed if the session bean does not define a business interface or a no-interface view.
- Invoking the getInvokedBusinessInterface method is disallowed if the session bean does not define a business interface or a no-interface view. It is also disallowed if the current business method was not invoked through a business interface or the no-interface view.
- Invoking the getEJBObject and getEJBHome methods is disallowed if the session bean does not define a remote component client view.
- Invoking the getEJBLocalObject and getEJBLocalHome methods is disallowed if the session bean does

not define a local component client view.

- Invoking the getRollbackOnly and setRollbackOnly methods is disallowed in the session bean methods for which the container does not have a meaningful transaction context, and for all session beans with bean-managed transaction demarcation.
- Accessing resource managers, enterprise beans, and the EntityManager is disallowed in the session bean methods for which the container does not have a meaningful transaction context and/or client security context.
- The UserTransaction interface is unavailable to session beans with container-managed transaction demarcation.
- Invoking the wasCancelCalled method is disallowed except when inside the context of the asynchronous methods that declare Future<V> object as the returning type.

4.7.3. Dealing with Exceptions

A RuntimeException that is not an application exception thrown from any method of the enterprise bean class (including the business methods and the lifecycle callback interceptor methods invoked by the container) results in the transition to the "does not exist" state. Exception handling is described in detail in Exception Handling. See the *Jakarta Interceptors* specification [15] for the rules pertaining to lifecycle callback interceptor methods when more than one such method applies to the bean class.

From the client perspective, the session object continues to exist. The client can continue accessing the session object because the container can delegate the client's requests to another instance.

4.8. Singleton Session Beans

A singleton session bean is a session bean component that is instantiated once per application. In cases where the container is distributed over many virtual machines, each application will have one bean instance of the singleton for each JVM.

Once instantiated, a singleton session bean instance lives for the duration of the application in which it is created. It maintains its state between client invocations but its state is not required to survive container shutdown or crash.

A singleton session bean is intended to be shared, and it supports concurrent access.

A singleton session bean must not implement the jakarta.ejb.SessionSynchronization interface or use the session synchronization annotations.

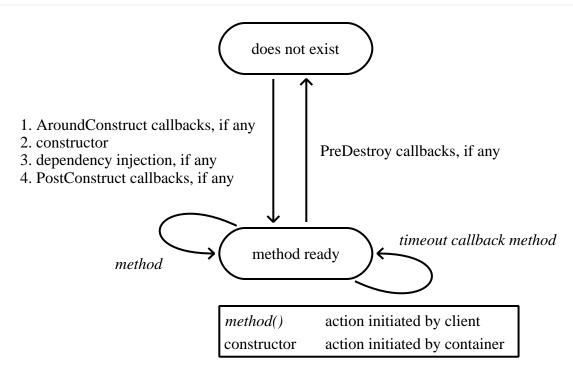


Figure 7. Life Cycle of a Singleton Session Bean

The following steps describe the life cycle of a singleton session bean instance:

- A singleton session bean instance's life starts when the container invokes the session bean class constructor to create the singleton bean instance.^[30] Next, the container performs any dependency injection as specified by the metadata annotations on the bean class or by the deployment descriptor. The container then calls the PostConstruct lifecycle callback interceptor methods for the bean, if any.
- The singleton bean instance is now ready to be delegated a business method call from any client or a call from the container to a timeout callback method.
- When the application is shutting down, the container invokes the PreDestroy lifecycle callback interceptor methods on the singleton session bean instance, if any. This ends the life of the singleton session bean instance.

4.8.1. Singleton Session Bean Initialization

By default, the container is responsible for deciding *when* to initialize a singleton session bean instance. However, the Bean Provider can optionally configure the singleton session bean for eager initialization. If the **Startup** annotation appears on the singleton session bean class or if the singleton session bean has been designated via the deployment descriptor as requiring eager initialization, the container must initialize the singleton session bean instance during the application startup sequence. The container must initialize all such startup-time singleton session beans before any external client requests (that is, client requests originating outside of the application) are delivered to any enterprise bean components in the application.

The following example shows a singleton session bean with startup logic that initializes its shared

state:

```
@Startup
@Singleton
public class SharedBean implements Shared {
    private SharedData state;
    @PostConstruct
    void init() {
        // initialize shared data
        ...
    }
    ....
}
```

In some cases, explicit initialization ordering dependencies exist between multiple singleton session bean components in an application. The DependsOn annotation is used to express these dependencies. A DependsOn dependency is used in cases where one singleton session bean must *initialize* before one or more other singleton session beans. The container ensures that all singleton session beans with which a singleton session bean has a DependsOn relationship have been initialized before the PostConstruct method is called.

Note that if one singleton session bean merely needs to invoke another singleton session bean from its **PostConstruct** method, no explicit ordering metadata is required. In that case, the first singleton session bean would merely use an Enterprise Beans reference to invoke the target singleton session bean. In this case, the acquisition of the Enterprise Beans reference (either through injection or lookup) does not necessarily imply the actual creation of the corresponding singleton session bean instance.

The following examples illustrate the use of DependsOn metadata:

```
@Singleton
public class B { ... }
@DependsOn("B")
@Singleton
public class A { ... }
```

In the above example, the container must guarantee that singleton B is initialized before singleton A. The DependsOn value attribute holds one or more strings, where each specifies the ejb-name of the target singleton session bean.

In the following example, the container must guarantee that singletons B and C are initialized before singleton A. In the case of multiple values, the ordering in which the target ejb-name values are listed is

not preserved at runtime. For example, if singleton B has an ordering dependency on singleton C, it is singleton B's responsibility to explicitly capture that in its own metadata.

```
@Singleton
public class B { ... }
@Singleton(name="Cbean")
public class C { ... }
@DependsOn({"B", "Cbean"})
@Singleton
public class A { ... }
```

The following example illustrates the use of the fully-qualified ejb-name syntax to refer to a singleton session bean packaged within a different module in the same application.

```
// two Singleton components packaged in different ejb-jars within
// the same .ear
// packaged in b.jar
@Singleton
public class B { ... }
// packaged in a.jar
@DependsOn("b.jar#B")
@Singleton
public class A { ... }
```

Circular dependencies within the DependsOn metadata are not permitted. Circular dependencies are not required to be detected by the container but may result in a deployment error.

4.8.2. Singleton Session Bean Destruction

Any singleton session bean instance that successfully completes initialization is removed by the container during application shutdown. At this time the container must invoke the PreDestroy lifecycle callback interceptor methods on the singleton session bean instance, if any. The container ensures that all singleton session beans with which a singleton session bean has a DependsOn relationship are still available during the PreDestroy callback. After the PreDestroy callback completes, the container ends the life of the singleton session bean instance.

4.8.3. Transaction Semantics of Initialization and Destruction

The PostConstruct and PreDestroy methods of singleton session beans with container-managed transaction demarcation can be invoked with or without a transaction. From the Bean Provider's view

there is no client of a PostConstruct or PreDestroy method.

A PostConstruct or PreDestroy method of a singleton session bean with container-managed transaction demarcation is permitted to have transaction attribute REQUIRED, REQUIRES_NEW, or NOT_SUPPORTED (Required, RequiresNew, or NotSupported if the deployment descriptor is used to specify the transaction attribute).

Note that the container must start a new transaction if the REQUIRED (Required) transaction attribute is used. This guarantees, for example, that the transactional behavior of the PostConstruct method is the same regardless of whether the singleton session bean instance is initialized eagerly at container startup time or as a side effect of a first client invocation on the singleton session bean. The REQUIRED transaction attribute value is allowed so that specification of a transaction attribute for the singleton session bean's PostConstruct and PreDestroy methods can be defaulted.

4.8.4. Singleton Session Bean Error Handling

Errors occurring during singleton session bean initialization are considered fatal and must result in the discarding of the singleton session bean instance. Possible initialization errors include injection failure, a system exception thrown from an AroundConstruct or PostConstruct method, or the failure of a PostConstruct method's container-managed transaction to successfully commit. If a singleton session bean fails to initialize, attempted invocations on the singleton session bean result in the jakarta.ejb.NoSuchEJBException exception as defined by Session Bean's Business Interface and Session Bean's No-Interface View.

The same singleton session bean instance must remain active until application shutdown. Unlike instances of other component types, system exceptions thrown from business methods or callbacks of a singleton session bean do *not* result in the destruction of the singleton instance.

4.8.5. Singleton Session Bean Concurrency

From the client's perspective, a singleton session bean always supports concurrent access. In general, the client of a singleton session bean does not have to concern itself with whether other clients might be accessing the singleton session bean at the same time.

From the Bean Provider's perspective, there are two approaches for controlling singleton session bean concurrency behavior:

- container-managed concurrency: the container controls concurrent access to the bean instance based on method-level locking metadata
- bean-managed concurrency: the container allows full concurrent bean instance access and defers state synchronization responsibility to the Bean Provider

When designing a singleton session bean, the bean provider must decide whether the bean will use container-managed or bean-managed concurrency. Typically singleton session beans will be specified to have container-managed concurrency. This is the default if no concurrency management type is specified. A singleton session bean can be designed to use either container-managed concurrency or bean-managed concurrency but it cannot use both.

The lifecycle of any interceptor classes associated with a singleton session bean have the same lifecycle and concurrency behavior as that of the singleton session bean itself. Each interceptor class will be instantiated once per singleton session bean instance. Any state stored in an instance of an interceptor class associated with a singleton session bean should be considered when devising the concurrency plan for the bean.

It is legal to store Jakarta EE objects that do not support concurrent access (e.g. references to Jakarta Persistence entity managers or stateful session beans) within the singleton session bean instance state. However, it is the responsibility of the Bean Provider to ensure such objects are not accessed by more than one thread at a time.

Independent of the bean's concurrency management type, the container must ensure that no concurrent access to the singleton session bean instance occurs until after the instance has successfully completed its initialization sequence, including any PostConstruct lifecycle callback method(s). The container must temporarily block any singleton session bean access attempts that arrive while the singleton session bean is still initializing.

Independent of the bean's concurrency management type, the container must ensure that concurrent access to the SessionContext object is thread-safe.

Singleton session beans support reentrant calls, i.e., where an outbound call from a singleton session bean method results in a loopback call to the singleton session bean on the same thread. Reentrant singleton session beans should be programmed and used with caution. Special locking semantics apply to loopback calls on singleton session beans with container-managed concurrency as described below.

4.8.5.1. Container-Managed Concurrency

With container-managed concurrency, the container is responsible for controlling concurrent access to the bean instance based on method-level locking metadata. Each business method or timeout method is associated with either a read (shared) lock or a write (exclusive) lock.

If the container invokes a method associated with a read lock, any number of other concurrent invocations on methods with read locks are allowed to access the bean instance simultaneously.

If the container invokes a method associated with a write lock, no other concurrent invocations will be allowed to proceed until the method holding the write lock completes its processing.

A concurrent access attempt that is not allowed to proceed due to locking is blocked until it can make forward progress. Timeouts can be specified via metadata so that a blocked request can be rejected if a lock is not acquired within a certain amount of time. If a singleton session bean invocation is rejected due to lock timeout the ConcurrentAccessTimeoutException is thrown to the client.

This specification only mandates the basic read and write locking semantics outlined above. There are many policy decisions that a container could make to affect the performance of the locking scheme for a given application. For example:

- Determining whether to grant forward progress to a read method or write method, when both readers and writers are waiting at the time that a write method completes.
- Determining whether to allow additional readers while one or more readers is active and a writer is waiting.

The exact set of additional read/write locking policy decisions supported by a Container Provider and the configuration requirements for those policies are outside the scope of this specification.

Reentrant Locking Behavior

Special locking semantics apply to loopback calls on singleton session beans with container-managed concurrency.

If a loopback call occurs on a singleton session bean that already holds a write lock on the same thread:

- If the target of the loopback call is a read method, the read lock must always be granted immediately, without releasing the original write lock.
- If the target of the loopback call is a write method, the call must proceed immediately, without releasing the original write lock.

If a loopback call occurs on a singleton session bean that holds a read lock on the same thread (but does not also hold a write lock on the same thread):

- If the target of the loopback call is a read method, the call must proceed immediately, without releasing the original Read lock.
- If the target of the loopback call is a write method, the jakarta.ejb.IllegalLoopbackException must be thrown to the caller.

4.8.5.2. Bean-Managed Concurrency

With bean-managed concurrency, the container allows full concurrent access to the singleton session bean instance. It is the responsibility of the Bean Provider to guard its state as necessary against synchronization errors due to concurrent access. The Bean Provider is permitted to use the Java language level synchronization primitives such as synchronized and volatile for this purpose.

4.8.5.3. Specification of a Concurrency Management Type

By default, a singleton session bean has container-managed concurrency. The Bean Provider of a singleton session bean can use the ConcurrencyManagement annotation on the bean class to declare the bean's concurrency management type.

Alternatively, the Bean Provider can use the deployment descriptor to specify the bean's concurrency management type. If the deployment descriptor is used, it is only necessary to explicitly specify the bean's concurrency management type if bean-managed concurrency is used.

The concurrency management type of a singleton session bean is determined by the Bean Provider. The Application Assembler is not permitted to use the deployment descriptor to override a bean's concurrency management type regardless of whether it has been explicitly specified or defaulted by the Bean Provider. (See Deployment Descriptor for information about the deployment descriptor.)

4.8.5.4. Specification of the Container-Managed Concurrency Metadata for a Bean's Methods

The Bean Provider of a singleton session bean with container-managed concurrency may specify locking metadata for the enterprise bean's methods. By default, the value of the lock associated with a method of a bean with container managed concurrency is a write lock (exclusive lock).

A concurrency locking attribute is a value associated with each of the following methods:

- a method of a bean's business interface
- a method of a bean's no-interface view
- a timeout callback method
- a web service endpoint method

The concurrency locking attribute specifies how the container must manage concurrency when a client invokes the method.

Concurrency locking attributes are specified for the following methods:

- For a bean written to the Enterprise Beans 3.x client view API, the concurrency locking attributes are specified for those methods of the bean class that correspond to the bean's business interface, the direct and indirect superinterfaces of the business interface, methods exposed through the no-interface view, and for timeout callback methods, if any.
- For a bean that provides a web service client view, the concurrency locking attributes are specified for those methods of the bean class that correspond to the bean's web service endpoint methods, and for timeout callback methods, if any.

The following rules apply to the specification of concurrency attributes.

The Lock(READ) and Lock(WRITE) annotations are used to specify concurrency locking attributes.

The concurrency locking attributes for the methods of a bean class may be specified on the class, the business methods of the class, or both.

Specifying the Lock annotation on the bean class means that it applies to all applicable business methods of the class. If the concurrency locking attribute is not specified, it is assumed to be Lock(WRITE). The absence of a concurrency attribute specification on the bean class is equivalent to the specification of Lock(WRITE) on the bean class.

A concurrency locking attribute may be specified on a method of the bean class to override the concurrency locking attribute value explicitly or implicitly specified on the bean class.

If the bean class has superclasses, the following additional rules apply:

- A concurrency locking attribute specified on a superclass S appplies to the business methods defined by S. If a class-level concurrency attribute is not specified on S, it is equivalent to specification of Lock(WRITE) on S.
- A concurrency locking attribute may be specified on a business method M defined by class S to override for method M the concurrency locking attribute value explicitly or implicitly specified on the class S.
- If a method M of class S overrides a business method defined by a superclass of S, the concurrency locking attribute of M is determined by the above rules as applied to class S.

The Bean Provider may use the deployment descriptor as an alternative to metadata annotations to specify the concurrency locking attributes. Concurrency locking attributes specified in the deployment descriptor are assumed to override or supplement concurrency locking attributes specified in annotations. If a concurrency locking attribute value is not specified in the deployment descriptor, it is assumed that the concurrency locking attribute specified in annotations applies, or — in the case that no annotation has been specified —that the value is Write.

The Application Assembler is permitted to override the concurrency locking attribute values using the bean's deployment descriptor. The Deployer is also permitted to override the concurrency locking attribute values at deployment time. Caution should be exercised when overriding the concurrency locking attributes of an application, as the concurrency structure of an application is typically intrinsic to the semantics of the application.

Example:

```
@Lock(READ)
public class SomeClass {
    public void aMethod () { ... }
    public void bMethod () { ... }
    ...
}
@Singleton
public class ABean extends SomeClass implements A {
    public void aMethod () { ... }
    @Lock(WRITE)
    public void cMethod () { ... }
    ...
}
```

Assuming that aMethod, bMethod, cMethod of singleton session bean ABean are methods of business interface A, their concurrency locking attributes are Lock(WRITE), Lock(READ), and Lock(WRITE)

respectively.

4.8.5.5. Concurrent Access Timeouts

A concurrent access attempt that cannot immediately acquire the appropriate lock is blocked until it can make forward progress. The AccessTimeout annotation is used to specify the amount of time the access attempt should be blocked before timing out. Access timeouts only apply to methods eligible for concurrency locks on a singleton session bean with container-managed concurrency. If an access attempt times out, the container throws the jakarta.ejb.ConcurrentAccessTimeoutException to the client.

The AccessTimeout annotation can be specified on a business method or on a bean class (or superclass). An AccessTimeout annotation specified on a class applies the access timeout to all business methods of that class. If the AccessTimeout annotation is specified on both a class and on a business method of that class, the method-level annotation takes precedence.

An AccessTimeout value of -1 indicates that the client request will block indefinitely until forward progress can be made.

An AccessTimeout value of 0 indicates that concurrent access is not allowed. Access attempts on methods with a timeout value of 0 result in the jakarta.ejb.ConcurrentAccessException.

4.8.6. Operations Allowed in the Methods of a Singleton Session Bean

Operations Allowed in the Methods of a Singleton Session Bean defines the methods of a singleton session bean class in which the session bean instances can access the methods of the jakarta.ejb.SessionContext interface, the java:comp/env environment naming context, resource managers, TimerService and Timer methods, the EntityManager and EntityManagerFactory methods, and other enterprise beans.

If a session bean instance attempts to invoke a method of the SessionContext interface, and the access is not allowed in Operations Allowed in the Methods of a Singleton Session Bean, the container must throw the java.lang.IllegalStateException.

If a session bean instance attempts to invoke a method of the TimerService or Timer interface and the access is not allowed in Operations Allowed in the Methods of a Singleton Session Bean, the container must throw the java.lang.IllegalStateException.

If a session bean instance attempts to access a resource manager, an enterprise bean, an entity manager or entity manager factory, and the access is not allowed in Operations Allowed in the Methods of a Singleton Session Bean, the behavior is undefined by the Enterprise Beans architecture.

Bean method	Bean method can perform the following operations	
	Container-managed transaction demarcation	Bean-managed transaction demarcation

Table 3. Operations Allowed in the Methods of a Singleton Session Bean

Bean method	Bean method can perform the following operations	
constructor	-	-
dependency injection methods	SessionContext methods lookup JNDI access to java:comp/env	SessionContext methods lookup JNDI access to java:comp/env
PostConstruct, PreDestroy lifecycle callback interceptor methods Note A	SessionContext methodsgetBusinessObject,getRollbackOnly,setRollbackOnly,getTimerService,lookup,getContextDataJNDI access to java:comp/envResource manager accessEnterprise bean accessEntityManagerFactory accessEntityManager accessTimerServiceandTimerServiceandTimerServiceandTimermethods	SessionContext methods getBusinessObject, getUserTransaction, getTimerService, lookup, getContextData UserTransaction methods JNDI access to java:comp/env Resource manager access Enterprise bean access EntityManager access EntityManagerFactory access TimerService and Timer methods
business method from business interface or from no-interface view; business method interceptor method	SessionContext methodsgetBusinessObject,getCallerPrincipal,isCallerInRole,getRollbackOnly,setRollbackOnly,getTimerService,getInvokedBusinessInterface,wasCancelCalled,lookup,getContextDataJNDI access to java:comp/envResource manager accessEnterprise bean accessEntityManagerFactory accessEntityManager accessTimerServiceandTimerServiceandTimerService	SessionContext methods getBusinessObject, getCallerPrincipal, isCallerInRole, getUserTransaction, getTimerService, getInvokedBusinessInterface, wasCancelCalled, lookup, getContextData UserTransaction methods JNDI access to java:comp/env Resource manager access Enterprise bean access EntityManagerFactory access EntityManager access TimerService and Timer methods

Bean method	Bean method can perform	n the following operations
	SessionContext methods	SessionContext methods
	getBusinessObject,	getBusinessObject,
	getCallerPrincipal,	getCallerPrincipal,
	isCallerInRole,	isCallerInRole,
	getRollbackOnly,	getUserTransaction,
	setRollbackOnly,	getTimerService, lookup,
	getTimerService, lookup,	getContextData
	getContextData	
business method from web		UserTransaction methods
service endpoint	Message context methods	Message context methods
	JNDI access to java:comp/env	JNDI access to java:comp/env
	Resource manager access	Resource manager access
	Enterprise bean access	Enterprise bean access
	EntityManagerFactory access	EntityManagerFactory access
	EntityManager access	EntityManager access
		TimerService and Timer
	methods	methods
	SessionContext methods	SessionContext methods
	getBusinessObject,	getBusinessObject,
	getCallerPrincipal,	getCallerPrincipal,
	isCallerInRole,	isCallerInRole,
	getRollbackOnly,	getUserTransaction,
	setRollbackOnly,	getTimerService, lookup,
	getTimerService, lookup,	getContextData
	getContextData	0
timeout callback method		UserTransaction methods
	JNDI access to java:comp/env	JNDI access to java:comp/env
	Resource manager access	Resource manager access
	Enterprise bean access	Enterprise bean access
	EntityManagerFactory access	EntityManagerFactory access
	EntityManager access	EntityManager access
	TimerService and Timer	TimerService and Timer
	methods	methods

Notes:

[A] If a client calls lifecycle callback method through a business interface or a no-interface view, the method is treated like a business method.

Additional restrictions:

• The getRollbackOnly and setRollbackOnly methods of the SessionContext interface should be used only in the session bean methods that execute in the context of a transaction. The container must

throw the java.lang.IllegalStateException if the methods are invoked while the current business method is not executing in the context of a transaction.

• Invoking the wasCancelCalled method is disallowed except when inside the context of the asynchronous methods that declare Future<V> object as the returning type

The reasons for disallowing operations in Operations Allowed in the Methods of a Singleton Session Bean:

- Invoking the getBusinessObject method is disallowed if the session bean does not define a business interface or a no-interface view.
- Invoking the getInvokedBusinessInterface method is disallowed if the session bean does not define a business interface or a no-interface view. It is also disallowed if the current business method was not invoked through a business interface or the no-interface view.
- Invoking the getEJBObject and getEJBHome methods is disallowed since a singleton session bean does not support the Enterprise Beans 2.x remote client view.
- Invoking the getEJBLocalObject and getEJBLocalHome methods is disallowed since a singleton session bean does not support the Enterprise Beans 2.x local client view.
- Invoking the getRollbackOnly and setRollbackOnly methods is disallowed in the session bean methods for which the container does not have a meaningful transaction context, and for all session beans with bean-managed transaction demarcation.
- Accessing resource managers, enterprise beans, and the EntityManager is disallowed in the session bean methods for which the container does not have a meaningful transaction context and/or client security context.
- The UserTransaction interface is unavailable to session beans with container-managed transaction demarcation.

4.9. The Responsibilities of the Bean Provider

This section describes the responsibilities of the session Bean Provider to ensure that a session bean can be deployed in any Enterprise Beans container. These requirements apply to stateful session beans, stateless session beans, and singleton session beans.

4.9.1. Classes and Interfaces

The session Bean Provider is responsible for providing the following class files:^[31]

- Session bean class.
- Session bean's business interface(s), if the session bean provides an Enterprise Beans 3.x local or remote client view.
- Session bean's remote interface and remote home interface, if the session bean provides an Enterprise Beans 2.1 remote client view.

- Session bean's local interface and local home interface, if the session bean provides an Enterprise Beans 2.1 local client view.
- Session bean's web service endpoint interface, if any.
- Interceptor classes, if any.

The Bean Provider for a session bean that provides a web service client view may also define Jakarta XML Web Services message handlers for the bean. The requirements for such message handlers are defined in [5] and [4].

4.9.2. Session Bean Class

The following are the requirements for the session bean class:

- The class must be defined as public, must not be final, and must not be abstract. The class must be a top level class.
- The class must have a public constructor that takes no parameters. The Enterprise Beans container uses this constructor to create instances of the session bean class.
- The class must not define the finalize() method.
- The class must implement the bean's business interface(s) or the methods of the bean's business interface(s), if any.
- The class must implement the business methods of the bean's Enterprise Beans 2.1 client view interfaces, if any. ^[32]

Optionally:

- The class may have an additional constructor annotated with the Inject annotation (see Relationship to Jakarta Contexts and Dependency Injection and the CDI specification [8]).
- The class may implement, directly or indirectly, the jakarta.ejb.SessionBean interface.^[33]
- If the class is a stateful session bean, it may implement the jakarta.ejb.SessionSynchronization interface or use one or more of the session synchronization annotations.
- The class may implement the session bean's web service endpoint or component interface.
- If the class is a stateless session bean, it may implement the jakarta.ejb.TimedObject interface. See Timer Service.
- The class may implement the ejbCreate method(s).
- The session bean class may have superclasses and/or superinterfaces. If the session bean has superclasses, the business methods, lifecycle callback interceptor methods, the timeout callback methods, the methods implementing the optional session synchronization notifications, the Init or ejbCreate<METHOD> methods, the Remove methods, and the methods of the SessionBean interface may be defined in the session bean class or in any of its superclasses.
- The session bean class is allowed to implement other methods (for example helper methods invoked internally by the business methods) in addition to the methods required by the Enterprise

Beans specification.

4.9.2.1. Session Bean Superclasses

A session bean class is permitted to have superclasses that are themselves session bean classes. However, there are no special rules that apply to the processing of annotations or the deployment descriptor for this case. For the purposes of processing a particular session bean class, all superclass processing is identical regardless of whether the superclasses are themselves session bean classes. In this regard, the use of session bean classes as superclasses merely represents a convenient use of *implementation inheritance*, but does not have *component inheritance* semantics.

For example, the client views exposed by a particular session bean are not inherited by a subclass that also happens to define a session bean.

```
@Stateless
public class A implements Foo { ... }
@Stateless
public class B extends A implements Bar { ... }
```

Assuming Foo and Bar are local business interfaces and there is no associated deployment descriptor, session bean A exposes local business interface Foo and session bean B exposes local business interface Bar, but *not* Foo.

Session bean B would need to explicitly include Foo in its set of exposed views for that interface to apply. For example:

```
@Stateless
public class A implements Foo { ... }
@Stateless
public class B extends A implements Foo, Bar { ... }
```

4.9.3. Lifecycle Callback Interceptor Methods

The AroundConstruct, PostConstruct, PreDestroy, PrePassivate, and PostActivate lifecycle callback interceptor methods may be defined for session beans. If the PrePassivate or PostActivate lifecycle callbacks are defined for stateless session beans or singleton session beans, they are ignored.^[34]

The AroundConstruct lifecycle callback interceptor method may be defined on an interceptor class only. All other lifecycle callback interceptor methods may be defined on the bean class and/or on an interceptor class of the bean. Rules applying to the definition of lifecycle callback interceptor methods are defined in Interceptors for LifeCycle Event Callbacks. Compatibility Note: If the PostConstruct lifecycle callback interceptor method is the ejbCreate method, if the PreDestroy lifecycle callback interceptor method is the ejbRemove method, if the PostActivate lifecycle callback interceptor method is the ejbActivate method, or if the PrePassivate lifecycle callback interceptor method is the ejbPassivate method, these callback methods must be implemented on the bean class itself (or on its superclasses). Except for these cases, the method names can be arbitrary, but must not start with "ejb" to avoid conflicts with the callback methods defined by the jakarta.ejb.EnterpriseBean interfaces.

4.9.4. Session Synchronization Methods

The bean class (or superclass) of a stateful session bean may use one or more of the session synchronization annotations AfterBegin, BeforeCompletion, and AfterCompletion. Each bean has at most one session synchronization method for each of the three annotation types. In the case of method overriding of session synchronization methods declared by annotations, the most derived method takes precedence. The signatures of the session synchronization methods must follow these rules:

- The method must not be declared as final or static.
- The method may have any access type: public, private, protected, or package-level.
- The return type must be void.
- The AfterBegin and BeforeCompletion methods must take 0 arguments.
- The AfterCompletion method must take a single argument of type boolean.

4.9.5. ejbCreate<METHOD> Methods

The session bean class of a session bean that has a home interface may define one or more ejbCreate<METHOD> methods. These ejbCreate methods are intended for use only with components written to the the Enterprise Beans 2.1 and earlier APIs. The signatures of the ejbCreate methods must follow these rules:

- The method name must have ejbCreate as its prefix.
- The method must be declared as public.
- The method must not be declared as final or static.
- The return type must be void.
- The method arguments must be legal types for RMI/IIOP if there is a create<METHOD> corresponding to the ejbCreate<METHOD> method on the session bean's remote home interface.
- A stateless session bean may define only a single **ejbCreate** method, with no arguments.
- The throws clause may define arbitrary application exceptions, possibly including the jakarta.ejb.CreateException.

Compatibility Note: Enterprise Beans 1.0 allowed the ejbCreate method to throw the java.rmi.RemoteException to indicate a non-application exception. This practice was deprecated in Enterprise Beans 1.1— an Enterprise Beans 1.1 or Enterprise Beans 2.0 or later compliant enterprise bean

should throw the jakarta.ejb.EJBException or another RuntimeException to indicate non-application exceptions to the container (see System Exceptions). An Enterprise Beans 2.0 and later compliant enterprise bean should not throw the java.rmi.RemoteException from the ejbCreate method.

4.9.6. Business Methods

The session bean class may define zero or more business methods whose signatures must follow these rules:

- The method names can be arbitrary, but they must not start with "ejb" to avoid conflicts with the callback methods used by the Enterprise Beans architecture.
- The method must be declared as public.
- The method must not be declared as final or static.
- The argument and return value types for the method must be legal types for RMI/IIOP if the method corresponds to a business method on the session bean's remote business interface or remote component interface.
- The argument and return value types for a method must be legal types for Jakarta XML Web Services if the method is a web service method or corresponds to a method on the session bean's web service endpoint.
- The throws clause may define arbitrary application exceptions.

Note: Callback methods are permitted to have public access type. This raises the question of whether a callback method can also be exposed as a business method through one or more client views. Doing so is not prohibited, but should be done with caution. The runtime context (e.g. transaction context, caller principal, operations allowed, etc.) for a method invoked as a callback can differ significantly from the context for the same method when invoked via a client invocation. As a general rule, callback methods should not be exposed as business methods. Therefore, it is recommended that all non-business methods be assigned an access type other than public.

Compatibility Note: Enterprise Beans 1.0 allowed the business methods to throw the java.rmi.RemoteException to indicate a non-application exception. This practice was deprecated in Enterprise Beans 1.1— an Enterprise Beans 1.1 or Enterprise Beans 2.0 or later compliant enterprise bean should throw the jakarta.ejb.EJBException or another RuntimeException to indicate non-application exceptions to the container (see System Exceptions). An Enterprise Beans 2.0 or later compliant enterprise bean should not throw the java.rmi.RemoteException from a business method.

4.9.7. Session Bean's Business Interface

The following are the requirements for the session bean's business interface:

• The interface must not extend the jakarta.ejb.EJBObject or jakarta.ejb.EJBLocalObject interface.

If the business interface is a remote business interface, the argument and return values must be of valid types for RMI/IIOP. The remote business interface is not required or expected to be a java.rmi.Remote interface. The throws clause should not include the java.rmi.RemoteException. The methods of the business interface may only throw the java.rmi.RemoteException if the interface extends java.rmi.Remote.

- The interface is allowed to have superinterfaces.
- If the interface is a remote business interface, its methods must not expose local interface types, timers or timer handles as arguments or results.
- The same business interface cannot be both a local and a remote business interface of the bean.^[35]
- The bean class must implement the interface or the interface must be designated as a local or remote business interface of the bean by means of the Local or Remote annotation or in the deployment descriptor. The following rules apply to the interfaces implemented by the bean class:
 - java.io.Serializable, java.io.Externalizable and the interfaces defined by the jakarta.ejb package are excluded when determining whether the bean class has business interfaces.
 - All business interfaces must be explicitly designated as such if any of the following is true:
 - the bean exposes a no-interface view
 - any interface of the bean class is explicitly designated as a business interface of the bean by either of the following means:
 - using the Local or Remote annotation with a non-empty value on the bean class
 - using the Local or Remote annotation on the interface
 - in the deployment descriptor
 - Otherwise:
 - If the bean class is annotated with the Remote annotation, all implemented interfaces (excluding the interfaces listed above) are assumed to be remote business interfaces of the bean.
 - If the bean class is annotated with the Local annotation, or if the bean class is annotated with neither the Local nor the Remote annotation, all implemented interfaces (excluding the interfaces listed above) are assumed to be local business interfaces of the bean.

Note that while it is expected that the bean class will typically implement its business interface(s), if the bean class uses annotations or the deployment descriptor to designate its business interface(s), it is not required that the bean class also be specified as implementing the interface(s).

The following examples assume that there is no deployment descriptor associated with the bean and neither the Local nor the Remote annotation is specified on the bean class or an interface unless noted.

Example 1: session bean A exposes two local business interfaces, Foo and Bar:

```
public interface Foo { ... }
public interface Bar { ... }
@Stateless
public class A implements Foo, Bar { ... }
```

Example 2: session bean A exposes two local business interfaces, Foo and Bar:

```
public interface Foo { ... }
public interface Bar { ... }
@Local
@Stateless
public class A implements Foo, Bar { ... }
```

Example 3: session bean A exposes two remote business interfaces, Foo and Bar

```
public interface Foo { ... }
public interface Bar { ... }
@Remote
@Stateless
public class A implements Foo, Bar { ... }
```

Example 4: session bean A exposes only one remote business interface Foo

```
@Remote
public interface Foo { ... }
public interface Bar { ... }
@Stateless
public class A implements Foo, Bar { ... }
```

Example 5: session bean A exposes only one remote business interface Foo

```
public interface Foo { ... }
public interface Bar { ... }
@Remote(Foo.class)
@Stateless
public class A implements Foo, Bar { ... }
```

4.9.8. Session Bean's No-Interface View

The following are the requirements for a session bean that exposes a no-interface view:

- The bean class must designate that it exposes a no-interface view via its bean class definition or in the deployment descriptor. The following rules apply:
 - If the bean does not expose any other client views (local, remote, no-interface, 2.x Remote Home, 2.x Local Home, Web Service) and its implements clause is empty, the bean defines a no-interface view.
 - If the bean exposes at least one other client view, the bean designates that it exposes a nointerface view by means of the LocalBean annotation on the bean class or in the deployment descriptor.
 - The following interfaces are excluded when determining whether the bean exposes a nointerface view: java.io.Serializable; java.io.Externalizable; any of the interfaces defined by the jakarta.ejb package.
 - All non-static public methods of the bean class and of any superclasses except java.lang.Object are exposed as business methods through the no-interface view.

Note: This includes callback methods. The Bean Provider should exercise caution when choosing to expose callback methods as business methods through the no-interface view. The runtime context (e.g. transaction context, caller principal, operations allowed, etc.) for a method invoked as a callback can differ significantly from the context for the same method when invoked via a client invocation. In general, callback methods should not be exposed as business methods. Therefore, it is recommended that all non-business methods be assigned an access type other than public.

- The throws clause of a bean class method exposed through the no-interface view must not include the java.rmi.RemoteException.
- Only private methods of the bean class and any superclasses except java.lang.Object may be declared final.

4.9.9. Session Bean's Remote Component Interface

The following are the requirements for the session bean's remote component interface:

- The interface must extend the jakarta.ejb.EJBObject interface.
- The methods defined in this interface must follow the rules for RMI/IIOP. This means that their argument and return values must be of valid types for RMI/IIOP, and their throws clauses must include the java.rmi.RemoteException.
- The remote component interface is allowed to have superinterfaces. Use of interface inheritance is subject to the RMI/IIOP rules for the definition of remote interfaces.
- For each method defined in the remote component interface, there must be a matching method in the session bean's class. The matching method must have:
 - The same name.
 - $\,\circ\,$ The same number and types of arguments, and the same return type.
 - All the exceptions defined in the throws clause of the matching method of the session bean class must be defined in the throws clause of the method of the remote component interface.
- The remote component interface methods must not expose local component interface types, local home interface types, timers or timer handles as arguments or results.

4.9.10. Session Bean's Remote Home Interface

The following are the requirements for the session bean's remote home interface:

- The interface must extend the jakarta.ejb.EJBHome interface.
- The methods defined in this interface must follow the rules for RMI/IIOP. This means that their argument and return values must be of valid types for RMI/IIOP, and that their throws clauses must include the java.rmi.RemoteException.
- The remote home interface is allowed to have superinterfaces. Use of interface inheritance is subject to the RMI/IIOP rules for the definition of remote interfaces.
- A session bean's remote home interface must define one or more create<METHOD> methods. A stateless session bean must define exactly one create method with no arguments.
- Each create method of a stateful session bean must be named create<METHOD>, and it must match one of the Init methods or ejbCreate<METHOD> methods defined in the session bean class. The matching Init method or ejbCreate<METHOD> method must have the same number and types of arguments. (Note that the return type is different.) The create method for a stateless session bean must be named "create" but need not have a matching "ejbCreate" method.
- The return type for a create<METHOD> method must be the session bean's remote component interface type.
- All the exceptions defined in the throws clause of an ejbCreate<METHOD> method of the session bean class must be defined in the throws clause of the matching create<METHOD> method of the remote home interface.
- The throws clause must include jakarta.ejb.CreateException.

4.9.11. Session Bean's Local Component Interface

The following are the requirements for the session bean's local component interface:

- The interface must extend the jakarta.ejb.EJBLocalObject interface.
- The throws clause of a method defined in the local interface must not include the java.rmi.RemoteException.
- The local component interface is allowed to have superinterfaces.
- For each method defined in the local component interface, there must be a matching method in the session bean's class. The matching method must have:
 - The same name.
 - The same number and types of arguments, and the same return type.
 - All the exceptions defined in the throws clause of the matching method of the session bean class must be defined in the throws clause of the method of the local component interface.

4.9.12. Session Bean's Local Home Interface

The following are the requirements for the session bean's local home interface:

- The interface must extend the jakarta.ejb.EJBLocalHome interface.
- The throws clause of a method in the local home interface must not include the java.rmi.RemoteException.
- The local home interface is allowed to have superinterfaces.
- A session bean's local home interface must define one or more create<METHOD> methods. A stateless session bean must define exactly one create method with no arguments.
- Each create method of a stateful session bean must be named create<METHOD>, and it must match one of the Init methods or ejbCreate<METHOD> methods defined in the session bean class. The matching Init method or ejbCreate<METHOD> method must have the same number and types of arguments. (Note that the return type is different.) The create method for a stateless session bean must be named "create" but need not have a matching "ejbCreate" method.
- The return type for a create<METHOD> method must be the session bean's local component interface type.
- All the exceptions defined in the throws clause of an ejbCreate<METHOD> method of the session bean class must be defined in the throws clause of the matching create<METHOD> method of the local home interface.
- The throws clause must include jakarta.ejb.CreateException.

4.9.13. Session Bean's Web Service Endpoint Interface

The Enterprise Beans 3.x API does not require the definition of a web service endpoint interface for

session beans that implement a web service endpoint.

The Jakarta XML Web Services and Jakarta Enterprise Web Services specifications do not require that a separate interface be defined for a web service endpoint. The requirements for web service endpoints under Jakarta XML Web Services and Jakarta Enterprise Web Services are given in [4] and [5].

4.10. The Responsibilities of the Container Provider

This section describes the responsibilities of the Container Provider to support a session bean. The Container Provider is responsible for providing the deployment tools and for managing the session bean instances at runtime.

Because the Enterprise Beans specification does not define the API between deployment tools and the container, we assume that the deployment tools are provided by the Container Provider. Alternatively, the deployment tools may be provided by a different vendor who uses the container vendor's specific API.

4.10.1. Generation of Implementation Classes

The deployment tools provided by the container are responsible for the generation of additional classes when the session bean is deployed. The tools obtain the information that they need for generation of the additional classes by introspecting the classes and interfaces provided by the Bean Provider and by examining the session bean's deployment descriptor.

The deployment tools must generate the following classes:

- A class that implements the session bean's business interface.
- A class that implements the session bean's no-interface view.
- A class that implements the session bean's remote home interface (session EJBHome class).
- A class that implements the session bean's remote component interface (session EJBObject class).
- A class that implements the session bean's local home interface (session EJBLocalHome class).
- A class that implements the session bean's local component interface (session EJBLocalObject class).
- A class that implements the session bean's web service endpoint.
- A class that implements the return value of an asynchronous method with return type Future<V>.

The deployment tools may also generate a class that mixes some container-specific code with the session bean class. This code may, for example, help the container to manage the bean instances at runtime. The tools can use subclassing, delegation, and code generation.

The deployment tools may also allow the generation of additional code that wraps the business methods and is used to customize the business logic to an existing operational environment. For example, a wrapper for a debit function on the AccountManager bean may check that the debited amount does not exceed a certain limit.

4.10.2. Generation of WSDL

Reference [5] describes the generation of a WSDL document for a web service endpoint. The Java to WSDL mapping must adhere to the requirements of Jakarta XML Web Services [4].

4.10.3. Session Business Interface Implementation Class

The container's implementation of the session business interface, which is generated by the deployment tools, implements the business methods specific to the session bean.

The implementation of each business method must activate the instance (if the instance is in the passive state), invoke any business method interceptor methods, and invoke the matching business method on the instance.

The Container Provider is responsible for providing the implementation of the equals and hashCode methods for the business interface, in conformance with the requirements of Session Object Identity.

4.10.4. No-Interface View Reference Class

The container's implementation of the no-interface view reference, which is generated by the deployment tools, implements the business methods that are exposed to the no-interface view client.

The implementation of each business method must activate the instance (if the instance is in the passive state), invoke any business method interceptor methods, and invoke the matching business method on the instance.

The Container Provider is responsible for providing the implementation of the equals and hashCode methods for the no-interface view reference class, in conformance with the requirements of Client view of Session Object's Life Cycle.

4.10.5. Session EJBHome Class

The session EJBHome class, which is generated by the deployment tools, implements the session bean's remote home interface. This class implements the methods of the jakarta.ejb.EJBHome interface and the create<METHOD> methods specific to the session bean.

The implementation of each create<METHOD> method invokes a matching ejbCreate<METHOD> method.

4.10.6. Session EJBObject Class

The session EJBObject class, which is generated by the deployment tools, implements the session bean's remote component interface. It implements the methods of the jakarta.ejb.EJBObject interface and the business methods specific to the session bean.

The implementation of each business method must activate the instance (if the instance is in the passive state), invoke any business method interceptor methods, and invoke the matching business method on the instance.

4.10.7. Session EJBLocalHome Class

The session EJBLocalHome class, which is generated by the deployment tools, implements the session bean's local home interface. This class implements the methods of the jakarta.ejb.EJBLocalHome interface and the create<METHOD> methods specific to the session bean.

The implementation of each create<METHOD> method invokes a matching ejbCreate<METHOD> method.

4.10.8. Session EJBLocalObject Class

The session EJBLocalObject class, which is generated by the deployment tools, implements the session bean's local component interface. It implements the methods of the jakarta.ejb.EJBLocalObject interface and the business methods specific to the session bean.

The implementation of each business method must activate the instance (if the instance is in the passive state), invoke any business method interceptor methods, and invoke the matching business method on the instance.

4.10.9. Web Service Endpoint Implementation Class

The implementation class for a stateless session bean's web service endpoint is generated by the container's deployment tools. This class must handle requests to the web service endpoint, unmarshall the SOAP request, invoke any business method interceptor methods, and invoke the stateless session bean method that matches the web service endpoint method that corresponds to the request.

4.10.10. Asynchronous Client Future<V> Return Value Implementation Class

The object returned from an asynchronous method with return type Future<V> is implemented by the container's deployment tools.

4.10.11. Handle Classes

The deployment tools are responsible for implementing the handle classes for the session bean's remote home and remote component interfaces.

4.10.12. EJBMetaData Class

The deployment tools are responsible for implementing the class that provides metadata to the remote client view contract. The class must be a valid RMI Value class and must implement the jakarta.ejb.EJBMetaData interface.

4.10.13. Non-reentrant Instances

The container must ensure that only one thread can be executing a stateless or stateful session bean instance at any time. Therefore, stateful and stateless session beans do not have to be coded as reentrant. One implication of this rule is that an application cannot make loopback calls to a stateless

or stateful session bean instance.

4.10.14. Transaction Scoping, Security, Exceptions

The container must follow the rules with respect to transaction scoping, security checking, and exception handling, as described in Support for Transactions, Security Management, and Exception Handling, respectively.

4.10.15. Jakarta XML Web Services Message Handlers for Web Service Endpoints

The container must support the use of Jakarta XML Web Services message handlers for web service endpoints. Container requirements for support of message handlers are specified in [4] and [5].

If message handlers are present, they must be invoked before any business method interceptor methods.

4.10.16. SessionContext

The container must implement the SessionContext.getEJBObject method such that the bean instance can use the Java language cast to convert the returned value to the session bean's remote component interface type. Specifically, the bean instance does not have to use the PortableRemoteObject.narrow method for the type conversion.

The container must implement the EJBContext.lookup method such that when the lookup method is used to look up a bean's remote home interface, a bean instance can use the Java language cast to convert the returned value to a session bean's remote home interface type. Specifically, the bean instance does not have to use the PortableRemoteObject.narrow method for the type conversion.

[10] Note that this requirement does not apply to the EntityManager and EntityManagerFactory objects.

[11] The container is not permitted to destroy a stateful session bean instance because it does not meet these requirements.

[12] Note that the Java Serialization protocol dynamically determines whether or not an object is serializable. This means that it is possible to serialize an object of a serializable subclass of a non-serializable declared field type.

[13] Component contract and client view of entity beans are described in the Enterprise Beans Optional Features document [2].

[14] Except for the jakarta.mail.Session resource manager connection factory.

[15] This is to allow the container to swap out an instance's state through techniques other than the Java Serialization protocol. For example, the container's Java Virtual Machine implementation may use a block of memory to keep the instance's variables, and the container swaps the whole memory block to the disk instead of performing Java Serialization on the instance.

[16] Any initialization methods defined for the bean by means of the init-method deployment descriptor element apply in addition to those defined by means of annotations.

[17] Any remove methods defined for the bean by means of the remove-method deployment descriptor element apply in addition to those defined by means of annotations.

[18] The concurrency management type CONTAINER may be specified for stateful session beans, but doing so has no impact on the semantics of concurrency management for such beans.

[19] The jakarta.ejb.ConcurrentAccessException is a subclass of the jakarta.ejb.EJBException. If the business interface is

a remote business interface that extends java.rmi.Remote, the client will receive the java.rmi.RemoteException instead.

[20] Note that the existence of global JNDI names for the local and no-interface client views does not imply that crossapplication access to those entries is required. See Local Clients for more details.

[21] If an AroundConstruct lifecycle callback interceptor is associated with the stateful session bean, the container follows the rules for the AroundConstruct interceptors defined in the *Jakarta Interceptors* specification [15].

[22] If a stateful session bean lifecycle callback interceptor method is invoked in the scope of a transaction, session synchronization callbacks for such transactions are not called on the bean instance — see Session Synchronization Callbacks.

[23] Note that if the Jakarta Persistence is used, the persistence provider will use the beforeCompletion notification to automatically flush any updates to the container-managed persistence context to the database. See [3].

[24] If the business interface is a remote business interface that extends java.rmi.Remote, the java.rmi.NoSuchObjectException is thrown to the client instead.

[25] If the Remove annotation specifies the value of retainIfException as true, and the Remove method throws an application exception, the instance is not removed (and the PreDestroy lifecycle callback interceptor methods are not invoked).

[26] If the business interface is a remote business interface that extends java.rmi.Remote, the java.rmi.NoSuchObjectException is thrown to the client instead.

[27] If the business interface is a remote business interface that extends java.rmi.Remote, the java.rmi.NoSuchObjectException is thrown to the client instead.

[28] If the business interface is a remote business interface that extends java.rmi.Remote, the java.rmi.RemoteException is thrown to the client instead.

[29] If an AroundConstruct lifecycle callback interceptor is associated with the stateless session bean, the container follows the rules for the AroundConstruct interceptors defined in the *Jakarta Interceptors* specification [15].

[30] If an AroundConstruct lifecycle callback interceptor is associated with the singleton session bean, the container follows the rules for the AroundConstruct interceptors defined in the *Jakarta Interceptors* specification [15].

[31] Note that the interfaces provided by the Bean Provider may have been generated by tools.

[32] Note that the Enterprise Beans 2.x client view is not supported for singleton session beans.

[33] Except for singleton session beans.

[34] Note that this might result from the use of default interceptors, for example.

[35] It is also an error if the Local and/or Remote annotations are specified both on the bean class and on the referenced interface and the values differ.

Chapter 5. Message-Driven Bean Component Contract

This chapter specifies the contract between a message-driven bean and its container. It defines the life cycle of the message-driven bean instances.

This chapter defines the developer's view of message-driven bean state management and the container's responsibility for managing message-driven bean state.

5.1. Overview

A message-driven bean is an asynchronous message consumer. A message-driven bean is invoked by the container as a result of the arrival of a message at the destination or endpoint that is serviced by the message-driven bean. A message-driven bean instance is an instance of a message-driven bean class. A message-driven bean is defined for a single messaging type, in accordance with the message listener interface it employs.

To a client, a message-driven bean is a message consumer that implements some business logic running on the server. A client accesses a message-driven bean by sending messages to the destination or endpoint for which the message-driven bean class is the message listener.

Message-driven beans are anonymous. They have no client-visible identity.

Message-driven bean instances have no conversational state. This means that all bean instances are equivalent when they are not involved in servicing a client message.

A message-driven bean instance is created by the container to handle the processing of the messages for which the message-driven bean is the consumer. Its lifetime is controlled by the container.

A message-driven bean instance has no state for a specific client. However, the instance variables of the message-driven bean instance can contain state across the handling of client messages. Examples of such state include an open database connection and a reference to an enterprise bean.

5.2. Goals

The goal of the message-driven bean model is to make developing an enterprise bean that is asynchronously invoked to handle the processing of incoming messages as simple as developing the same functionality in any other message listener.

A further goal of the message-driven bean model is to allow for the concurrent processing of a stream of messages by means of container-provided pooling of message-driven bean instances.

5.3. Client View of a Message-Driven Bean

To a client, a message-driven bean is simply a message consumer. The client sends messages to the destination or endpoint for which the message-driven bean is the message listener just as it would to any other destination or endpoint. The message-driven bean, as a message consumer, handles the processing of the messages.

From the perspective of the client, the existence of a message-driven bean is completely hidden behind the destination or endpoint for which the message-driven bean is the message listener. The following diagram illustrates the view that is provided to a message-driven bean's clients.

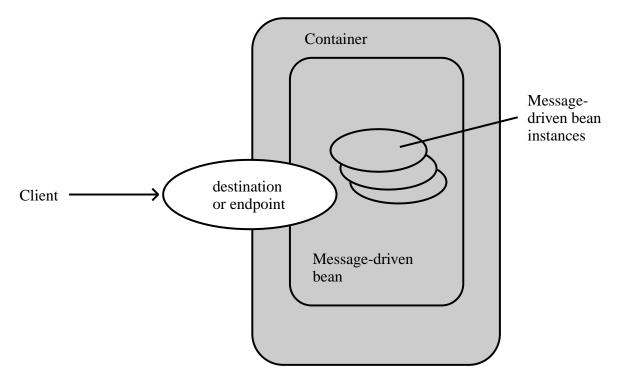


Figure 8. Client view of Message-Driven Beans Deployed in a Container

A client's JNDI name space may be configured to include the destinations or endpoints of messagedriven beans installed in multiple Enterprise Beans containers located on multiple machines on a network. The actual locations of an enterprise bean and Enterprise Beans container are, in general, transparent to the client using the enterprise bean.

References to message destinations can be injected, or they can be looked up in the client's JNDI namespace.

For example, the reference to the queue for a Jakarta Messaging message-driven bean might be injected as follows.

@Resource
Queue stockInfoQueue;

Alternatively, the queue for the StockInfo Jakarta Messaging message-driven bean might be located using the following code segment:

The remainder of this chapter describes the message-driven bean life cycle in detail and the protocol between the message-driven bean and its container.

5.4. Protocol Between a Message-Driven Bean Instance and its Container

From its creation until destruction, a message-driven bean instance lives in a container. The container provides security, concurrency, transactions, and other services for the message-driven bean. The container manages the life cycle of the message-driven bean instances, notifying the instances when bean action may be necessary, and providing a full range of services to ensure that the message-driven bean implementation is scalable and can support the concurrent processing of a large number of messages.

From the Bean Provider's point of view, a message-driven bean exists as long as its container does. It is the container's responsibility to ensure that the message-driven bean comes into existence when the container is started up and that instances of the bean are ready to receive asynchronous message delivery before the delivery of messages is started.

Containers themselves make no actual service demands on the message-driven bean instances. The calls a container makes on a bean instance provide it with access to container services and deliver notifications issued by the container.

Since all instances of a message-driven bean are equivalent, a client message can be delivered to any available instance.

5.4.1. Required MessageDrivenBean Metadata

A message-driven bean must be annotated with the MessageDriven annotation or denoted in the deployment descriptor as a message-driven bean. The MessageDriven annotation is a component-defining annotation and is applied to the bean class.

5.4.2. The Required Message Listener Interface

The message-driven bean class must implement the appropriate message listener interface for the messaging type that the message-driven bean supports or specify the message listener interface using the MessageDriven metadata annotation or the messaging-type deployment descriptor element. The specific message listener interface that is implemented by a message-driven bean class distinguishes

the messaging type that the message-driven bean supports.

The message-driven bean class's implementation of the jakarta.jms.MessageListener interface distinguishes the message-driven bean as a Jakarta Messaging message-driven bean.

The bean's message listener method (e.g., onMessage in the case of jakarta.jms.MessageListener) is called by the container when a message has arrived for the bean to service. The message listener method contains the business logic that handles the processing of the message.

A bean's message listener interface may define more than one message listener method. If the message listener interface contains more than one method, it is the resource adapter that determines which method is invoked. See [16].

If the message-driven bean class implements more than one interface other than java.io.Serializable, java.io.Externalizable, or any of the interfaces defined by the jakarta.ejb package, the message listener interface must be specified by the messageListenerInterface element of the MessageDriven annotation or the messaging-type element of the message-driven deployment descriptor element.

5.4.3. Message-Driven Bean with No-Methods Listener Interface

A message-driven bean is permitted to implement a listener interface with no methods. A bean that implements a no-methods interface, exposes all *non-static* public methods of the bean class and of any superclasses except java.lang.Object as message listener methods.

In this case, when requested by a resource adapter, the container provides a proxy which implements the message listener interface and all message listener methods of the bean. A resource adapter may use the Reflection API to invoke a message listener method on such a proxy. When the resource adapter invokes a method on the proxy, the message listener method on the bean instance and any interceptor methods are invoked as needed. The resource adapter determines which message listener method is invoked according to its implementation logic.

Only public methods of the bean class and of any superclasses except java.lang.Object may be invoked by a resource adapter. Attempted invocations of methods with any other access modifiers on a proxy provided by the container must result in the jakarta.ejb.EJBException.

5.4.4. Dependency Injection

A message-driven bean may use dependency injection mechanisms to acquire references to resources or other objects in its environment (see Enterprise Bean Environment). If a message-driven bean makes use of dependency injection, the container injects these references after the bean instance is created, and before any message-listener methods are invoked on the bean instance. If a dependency on the MessageDrivenContext is declared, or if the bean class implements the optional MessageDrivenBean interface (see The Optional MessageDrivenBean Interface), the MessageDrivenContext is also injected at this time. If dependency injection fails, the bean instance is discarded.

Under the Enterprise Beans 3.x API, the bean class may acquire the MessageDrivenContext interface through dependency injection without having to implement the MessageDrivenBean interface. In this case, the Resource annotation (or resource-env-ref deployment descriptor element) is used to denote the bean's dependency on the MessageDrivenContext. See Enterprise Bean Environment.

5.4.5. The MessageDrivenContext Interface

If the bean specifies a dependency on the MessageDrivenContext interface (or if the bean class implements the MessageDrivenBean interface), the container must provide the message-driven bean instance with a MessageDrivenContext. This gives the message-driven bean instance access to the instance's context maintained by the container. The MessageDrivenContext interface has the following methods:

- The setRollbackOnly method allows the instance to mark the current transaction such that the only outcome of the transaction is a rollback. Only instances of a message-driven bean with container-managed transaction demarcation can use this method.
- The getRollbackOnly method allows the instance to test if the current transaction has been marked for rollback. Only instances of a message-driven bean with container-managed transaction demarcation can use this method.
- The getUserTransaction method returns the jakarta.transaction.UserTransaction interface that the instance can use to demarcate transactions, and to obtain transaction status. Only instances of a message-driven bean with bean-managed transaction demarcation can use this method.
- The getTimerService method returns the jakarta.ejb.TimerService interface.
- The getCallerPrincipal method returns the java.security.Principal that is associated with the invocation.
- The isCallerInRole method is inherited from the EJBContext interface.
- The getEJBHome and getEJBLocalHome methods are inherited from the EJBContext interface. Messagedriven bean instances must not call these methods.
- The lookup method enables the message-driven bean to look up its environment entries in the JNDI naming context.
- The getContextData method enables a message listener method, lifecycle callback method, or timeout method to retrieve or update the interceptor context data associated with its invocation.

5.4.6. Message-Driven Bean Lifecycle Callback Interceptor Methods

The following lifecycle event callbacks are supported for message-driven beans.

• AroundConstruct

- PostConstruct
- PreDestroy

The PostConstruct and PreDestroy callback methods may be defined directly on the bean class or on a separate interceptor class.^[36] The AroundConstruct lifecycle callback interceptor method, if used, must be defined on an interceptor class (see [15]). See Lifecycle Callback Interceptor Methods.

The PostConstruct callback occurs before the first message listener method invocation on the bean. This is at a point after which any dependency injection has been performed by the container.

The PostConstruct lifecycle callback interceptor method executes in an unspecified transaction and security context.

The PreDestroy callback occurs at the time the bean is removed from the pool or destroyed.

The PreDestroy lifecycle callback interceptor method executes in an unspecified transaction and security context.

5.4.7. The Optional MessageDrivenBean Interface

The message-driven bean class is not required to implement the jakarta.ejb.MessageDrivenBean interface.

Compatibility Note: The MessageDrivenBean interface was required by earlier versions of the Enterprise Beans specification. Under the Enterprise Beans 3.x API, the functionality previously provided by the MessageDrivenBean interface is available to the bean class through the use of dependency injection (of the MessageDrivenContext) and optional lifecycle callback methods.

The MessageDrivenBean interface defines two methods, setMessageDrivenContext and ejbRemove.

The setMessageDrivenContext method is called by the bean's container to associate a message-driven bean instance with its context maintained by the container. Typically a message-driven bean instance retains its message-driven context as part of its state.

The ejbRemove notification signals that the instance is in the process of being removed by the container. In the ejbRemove method, the instance releases the resources that it is holding.

Under the Enterprise Beans 3.x API, the bean class may optionally define a PreDestroy callback method for notification of the container's removal of the bean instance.

This specification requires that the <code>ejbRemove</code> and the <code>ejbCreate</code> methods of a message-driven bean be treated as the <code>PreDestroy</code> and <code>PostConstruct</code> lifecycle callback methods, respectively. If the message-driven bean implements the <code>MessageDrivenBean</code> interface, the <code>PreDestroy</code> annotation can only be applied to the <code>ejbRemove</code> method. Similar requirements apply to use of deployment descriptor metadata as an alternative to the use of annotations.

5.4.8. Timeout Callbacks

A message-driven bean can be registered with the Enterprise Beans Timer Service for time-based event notifications. The container invokes the appropriate bean instance timeout callback method when a timer for the bean has expired. See Timer Service.

5.4.9. Message-Driven Bean Creation

Except as noted below, the container creates an instance of a message-driven bean in three steps. First, the container calls the bean class constructor to create a new message-driven bean instance. Second, the container injects the bean's MessageDrivenContext, if applicable, and performs any other dependency injection as specified by metadata annotations on the bean class or by the deployment descriptor. Third, the container calls the instance's PostConstruct lifecycle callback methods, if any. See Lifecycle Callback Interceptor Methods.

If an interceptor associated with the message-driven bean declares an AroundConstruct lifecycle callback interceptor method, the container follows the rules for the AroundConstruct interceptors defined in the *Jakarta Interceptors* specification [15].

Compatibility Note: Enterprise Beans 2.1 required the message-driven bean class to implement the ejbCreate method. This requirement has been removed from the Enterprise Beans 3.x API. If the message-driven bean class implements the ejbCreate method, the ejbCreate method is treated as the bean's PostConstruct method, and the PostConstruct annotation can only be applied to the ejbCreate method.

5.4.10. Message Listener Interceptor Methods for Message-Driven Beans

AroundInvoke interceptor methods are supported for message-driven beans. These interceptor methods may be defined on the bean class or on a interceptor class and apply to the handling of the invocation of the bean's message listener method(s).

Interceptors are described in Interceptors.

5.4.11. Serializing Message-Driven Bean Methods

The container serializes calls to each message-driven bean instance. Most containers will support many instances of a message-driven bean executing concurrently; however, each instance sees only a serialized sequence of method calls. Therefore, a message-driven bean does not have to be coded as reentrant.

The container must serialize all the container-invoked callbacks (e.g., lifecycle callback interceptor methods and timeout callback methods), and it must serialize these callbacks with the message listener method calls.

5.4.12. Concurrency of Message Processing

A container allows many instances of a message-driven bean class to be executing concurrently, thus

allowing for the concurrent processing of a stream of messages. No guarantees are made as to the exact order in which messages are delivered to the instances of the message-driven bean class, although the container should attempt to deliver messages in order when it does not impair the concurrency of message processing. Message-driven beans should therefore be prepared to handle messages that are out of sequence: for example, the message to cancel a reservation may be delivered before the message to make the reservation.

5.4.13. Transaction Context of Message-Driven Bean Methods

A bean's message listener and timeout callback methods are invoked in the scope of a transaction determined by the transaction attribute specified in the bean's metadata annotations or deployment descriptor. If the bean is specified as using container-managed transaction demarcation, either the REQUIRED or the NOT_SUPPORTED transaction attribute must be used for the message listener methods, and either the REQUIRED, REQUIRES_NEW, or the NOT_SUPPORTED transaction attribute for timeout callback methods. See Support for Transactions.

When a message-driven bean using bean-managed transaction demarcation uses the jakarta.transaction.UserTransaction interface to demarcate transactions, the message receipt that causes the bean to be invoked is not part of the transaction. If the message receipt is to be part of the transaction, container-managed transaction demarcation with the REQUIRED transaction attribute must be used.

The bean constructor, the setMessageDrivenContext method, the message-driven bean's dependency injection methods, and lifecycle callback methods are called with an unspecified transaction context. Refer to Handling of Methods that Run with "an unspecified transaction context" for how the container executes methods with an unspecified transaction context.

5.4.14. Security Context of Message-Driven Bean Methods

A caller principal may propagate into a message-driven bean's message listener methods. Whether this occurs is a function of the specific message-listener interface and associated messaging provider, but is not governed by this specification.

The Bean Provider can use the RunAs metadata annotation (or corresponding deployment descriptor element) to define a run-as identity for the enterprise bean. The run-as identity applies to the bean's message listener methods and timeout methods. Run-as identity behavior is further defined in Run-as.

5.4.15. Association of a Message-Driven Bean with a Destination or Endpoint

A message-driven bean is associated with a destination or endpoint when the bean is deployed in the container. It is the responsibility of the Deployer to associate the message-driven bean with a destination or endpoint.

5.4.16. Activation Configuration Properties

The Bean Provider may provide information to the Deployer about the configuration of the message driven bean in its operational environment. This may include information about message acknowledgement modes, message selectors, expected destination or endpoint types, etc.

Activation configuration properties are specified by means of the activationConfig element of the MessageDriven annotation or activation-config deployment descriptor element. Activation configuration properties specified in the deployment descriptor are added to those specified by means of the MessageDriven annotation. If a property of the same name is specified in both, the deployment descriptor value overrides the value specified in the annotation.

5.4.17. Jakarta Messaging Message-Driven Beans

This section describes activation configuration properties specific to the Jakarta Messaging messagedriven beans.

The container may or may not support its built-in Jakarta Messaging provider using a resource adapter. However, it must allow the application to configure a message-driven bean that uses the built-in Jakarta Messaging provider using the activation properties defined by this specification.

Both the container and any Jakarta Messaging resource adapters are free to support activation properties in addition to those listed here. However, applications that use non-standard activation properties will not be portable.

5.4.17.1. Message Acknowledgment

Jakarta Messaging message-driven beans should not attempt to use the Jakarta Messaging API for message acknowledgment. Message acknowledgment is automatically handled by the container. If the message-driven bean uses container-managed transaction demarcation, message acknowledgment is handled automatically as a part of the transaction commit. If bean-managed transaction demarcation is used, the message receipt cannot be part of the bean-managed transaction, and, in this case, the receipt is acknowledged by the container. If bean-managed transaction demarcation is used, the Bean Provider can indicate whether Jakarta Messaging AUTO_ACKNOWLEDGE semantics or DUPS_OK_ACKNOWLEDGE semantics should apply by using the activationConfig element of the MessageDriven annotation or by using the activation-config-property deployment descriptor element. The property name used to specify the acknowledgment mode is acknowledgeMode. If the acknowledgeMode property is not specified, Jakarta Messaging AUTO_ACKNOWLEDGE semantics are assumed. The value of the acknowledgeMode property must be either Auto-acknowledge or Dups-ok-acknowledge for a Jakarta Messaging message-driven bean.

5.4.17.2. Message Selectors

The Bean Provider may declare the Jakarta Messaging message selector to be used in determining which messages a Jakarta Messaging message-driven bean is to receive. If the Bean Provider wishes to restrict the messages that a Jakarta Messaging message-driven bean receives, the Bean Provider can specify the value of the message selector by using the activationConfig element of the MessageDriven

annotation or by using the activation-config-property deployment descriptor element. The property name used to specify the message selector is messageSelector.

For example:

```
<activation-config>
<activation-config-property>
<activation-config-property-name>
messageSelector
</activation-config-property-name>
<activation-config-property-value>
JMSType = 'car' AND color = 'blue' AND
weight > 2500
</activation-config-property-value>
</activation-config-property>
</activation-config-property>
```

The Application Assembler may further restrict, but not replace, the value of the messageSelector property of a Jakarta Messaging message-driven bean.

5.4.17.3. Destination Type

A Jakarta Messaging message-driven bean is associated with a Jakarta Messaging Destination (Queue or Topic) when the bean is deployed in the container. It is the responsibility of the Deployer to associate the message-driven bean with a Queue or Topic.

The Bean Provider may provide advice to the Deployer as to whether a message-driven bean is intended to be associated with a Queue or a Topic by using the activationConfig element of the MessageDriven annotation or by using the activation-config-property deployment descriptor element. The property name used to specify the destination type associated with the bean is destinationType. The value for this property must be either jakarta.jms.Queue or jakarta.jms.Topic for a Jakarta Messaging message-driven bean.

5.4.17.4. Destination Lookup

The Bean Provider or Deployer may specify the Jakarta Messaging queue or topic from which a Jakarta Messaging message-driven bean is to receive messages.

The lookup name of an administratively-defined Queue or Topic object may be specified by using the activationConfig element of the MessageDriven annotation or by using the activation-config-property deployment descriptor element. The property name used to specify the lookup name is destinationLookup.

5.4.17.5. Connection Factory Lookup

The Bean Provider or Deployer may specify the Jakarta Messaging connection factory that will be used to connect to the Jakarta Messaging provider from which a Jakarta Messaging message-driven bean is to receive messages.

The lookup name of an administratively-defined ConnectionFactory object may be specified by using the activationConfig element of the MessageDriven annotation or by using the activation-configproperty deployment descriptor element. The property name used to specify the lookup name is connectionFactoryLookup.

5.4.17.6. Subscription Durability

If the message-driven bean is intended to be used with a topic, the Bean Provider may further indicate whether a durable or non-durable subscription should be used by using the activationConfig element of the MessageDriven annotation or by using the activation-config-property deployment descriptor element. The property name used to specify whether a durable or non-durable subscription should be used is subscriptionDurability. The value for this property must be either Durable or NonDurable for a Jakarta Messaging message-driven bean. If a topic subscription is specified and subscriptionDurability is not specified, a non-durable subscription is assumed.

- Durable topic subscriptions, as well as queues, ensure that messages are not missed even if the Enterprise Beans server is not running. Reliable applications will typically make use of queues or durable topic subscriptions rather than non-durable topic subscriptions.
- If a non-durable topic subscription is used, it is the container's responsibility to make sure that the message-driven bean subscription is active (i.e., that there is a message-driven bean available to service the message) in order to ensure that messages are not missed as long as the Enterprise Beans server is running. Messages may be missed, however, when a bean is not available to service them. This will occur, for example, if the Enterprise Beans server goes down for any period of time.

The Deployer should avoid associating more than one message-driven bean with the same Jakarta Messaging queue. If there are multiple Jakarta Messaging consumers for a queue, Jakarta Messaging does not define how messages are distribued between the queue receivers.

5.4.17.7. Subscription Name

If the message-driven bean is intended to be used with a topic, and the bean provider has indicated that a durable subscription should be used by specifying the subscriptionDurability property to Durable, then the bean provider or deployer may specify the name of the durable subscription.

The name of the subscription may be specified by using the activationConfig element of the

MessageDriven annotation or by using the activation-config-property deployment descriptor element. The property name used to specify the name of the subscription is subscriptionName.

The Bean Provider or Deployer cannot specify whether a shared or unshared subscription will be used.

5.4.17.8. Client Identifier

The Bean Provider or Deployer may specify the Jakarta Messaging client identifier that will be used when connecting to the Jakarta Messaging provider from which a Jakarta Messaging message-driven bean is to receive messages.

The client identifier may be specified by using the activationConfig element of the MessageDriven annotation or by using the activation-config-property deployment descriptor element. The property name used to specify the client identifier is clientId.

5.4.18. Dealing with Exceptions

A message-driven bean's message listener method must not throw the java.rmi.RemoteException.

Message-driven beans should not, in general, throw RuntimeException.

A RuntimeException that is not an application exception thrown from any method of the message-driven bean class (including a message listener method and the callbacks invoked by the container) results in the transition to the "does not exist" state. If a message-driven bean uses bean-managed transaction demarcation and throws a RuntimeException, the container should not acknowledge the message. Exception handling is described in detail in Exception Handling. See the *Jakarta Interceptors* specification [15] for the rules pertaining to lifecycle callback interceptor methods when more than one such method applies to the bean class.

From the client perspective, the message consumer continues to exist. If the client continues sending messages to the destination or endpoint associated with the bean, the container can delegate the client's messages to another instance.

The message listener methods of some messaging types may throw application exceptions. An application exception is propagated by the container to the resource adapter.

5.4.19. Missed PreDestroy Callbacks

The Bean Provider cannot assume that the container will always invoke the PreDestroy callback method (or ejbRemove method) for a message-driven bean instance. The following scenarios result in the PreDestroy callback method not being called on an instance:

- A crash of the Enterprise Beans container.
- A system exception thrown from the instance's method to the container.

If the message-driven bean instance allocates resources in the PostConstruct lifecycle callback method and/or in the message listener method, and releases normally the resources in the PreDestroy method,

these resources will not be automatically released in the above scenarios. The application using the message-driven bean should provide some clean up mechanism to periodically clean up the unreleased resources.

5.4.20. Replying to a Jakarta Messaging Message

In standard Jakarta Messaging usage scenarios, the messaging mode of a message's JMSReplyTo destination (Queue or Topic) is the same as the mode of the destination to which the message has been sent. Although a message-driven bean is not directly dependent on the mode of the Jakarta Messaging destination from which it is consuming messages, it may contain code that depends on the mode of its message's JMSReplyTo destination. In particular, if a message-driven bean replies to a message, the mode of the reply's message producer and the mode of the JMSReplyTo destination must be the same. In order to implement a message-driven bean that is independent of JMSReplyTo mode, the Bean Provider should use instanceOf to test whether a JMSReplyTo destination is a Queue or Topic, and then use a matching message producer for the reply.

5.5. Message-Driven Bean State Diagram

When a client sends a message to a Destination for which a message-driven bean is the consumer, the container selects one of its method-ready instances and invokes the instance's message listener method.

The following figure illustrates the life cycle of a message-driven bean instance.

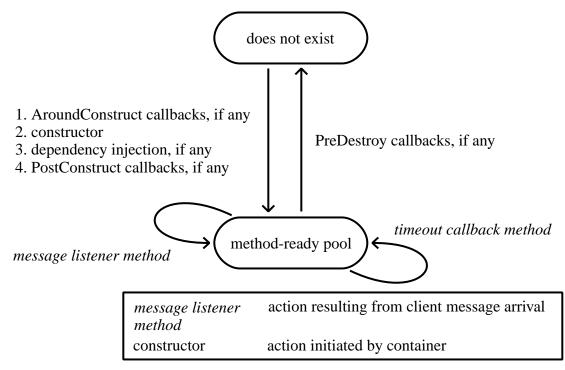


Figure 9. Life Cycle of a Message-Driven Bean

The following steps describe the life cycle of a message-driven bean instance:

A message-driven bean instance's life starts when the container invokes the message-driven bean class constructor to create a new instance.^[37] Next, the container injects the bean's MessageDrivenContext object, if applicable, and performs any other dependency injection as specified by metadata annotations on the bean class or by the deployment descriptor. The container then calls the bean's PostConstruct lifecycle callback methods, if any.

The message-driven bean instance is now ready to be delivered a message sent to its associated destination or endpoint by any client or a call from the container to a timeout callback method.

When the container no longer needs the instance (which usually happens when the container wants to reduce the number of instances in the method-ready pool), the container invokes the PreDestroy lifecycle callback methods for it, if any. This ends the life of the message-driven bean instance.

5.5.1. Operations Allowed in the Methods of a Message-Driven Bean Class

Operations Allowed in the Methods of a Message-Driven Bean defines the methods of a message-driven bean class in which the message-driven bean instances can access the methods of the jakarta.ejb.MessageDrivenContext interface, the java:comp/env environment naming context, resource managers, TimerService and Timer methods, the EntityManager and EntityManagerFactory methods, and other enterprise beans.

If a message-driven bean instance attempts to invoke a method of the MessageDrivenContext interface, and the access is not allowed in Operations Allowed in the Methods of a Message-Driven Bean, the container must throw and log the java.lang.IllegalStateException.

If a message-driven bean instance attempts to invoke a method of the TimerService or Timer interface, and the access is not allowed in Operations Allowed in the Methods of a Message-Driven Bean, the container must throw the java.lang.IllegalStateException.

If a bean instance attempts to access a resource manager, an enterprise bean, or an entity manager or entity manager factory, and the access is not allowed in Operations Allowed in the Methods of a Message-Driven Bean, the behavior is undefined by the Enterprise Beans specification.

Bean method	Bean method can perform the following operations	
	Container-managed transaction demarcation	Bean-managed transaction demarcation
constructor	-	-
	MessageDrivenContext methods	MessageDrivenContext methods
dependency injection methods (e.g., setMessageDrivenContext)	lookup	lookup
	JNDI access to java:comp/env	JNDI access to java:comp/env

Table 4. Operations Allowed in the Methods of a Message-Driven Bean

Bean method	Bean method can perform the following operations	
	MessageDrivenContext methods	MessageDrivenContext methods
PostConstruct, PreDestroy lifecycle callback methods	getTimerService, lookup, getContextData JNDI access to java:comp/env EntityManagerFactory access	getUserTransaction, getTimerService, lookup, getContextData JNDI access to java:comp/env EntityManagerFactory access
message listener method, AroundInvoke interceptor method	MessageDrivenContext methodsgetRollbackOnly, setRollbackOnly, getCallerPrincipal, isCallerInRole, getTimerService, getContextDataJNDI access to java:comp/env Resource manager access Enterprise bean access EntityManagerFactory access EntityManager access Timer service or Timer methods	MessageDrivenContext methods getUserTransaction, getCallerPrincipal, isCallerInRole, getTimerService, lookup, getContextData UserTransaction methods JNDI access to java:comp/env Resource manager access Enterprise bean access Enterprise bean access EntityManagerFactory access EntityManager access Timer service or Timer methods
timeout callback method	MessageDrivenContext methodsgetRollbackOnly, setRollbackOnly, getCallerPrincipal, getTimerService, getContextDataJNDI access to java:comp/env Resource manager access Enterprise bean access EntityManagerFactory access EntityManager access Timer service or Timer methods	MessageDrivenContext methodsgetUserTransaction, getCallerPrincipal, getTimerService, getContextDataUserTransaction methodsJNDI access to java:comp/envResource manager accessEnterprise bean accessEntityManagerFactory accessEntityManager accessTimer service or Timer methods

Additional restrictions:

• The getRollbackOnly and setRollbackOnly methods of the MessageDrivenContext interface should be used only in the message-driven bean methods that execute in the context of a transaction. The container must throw the java.lang.IllegalStateException if the methods are invoked while the instance is not associated with a transaction.

The reasons for disallowing operations in Operations Allowed in the Methods of a Message-Driven Bean:

- Invoking the getRollbackOnly and setRollbackOnly methods is disallowed in the message-driven bean methods for which the container does not have a meaningful transaction context, and for all message-driven beans with bean-managed transaction demarcation.
- The UserTransaction interface is unavailable to message-driven beans with container-managed transaction demarcation.
- Invoking getEJBHome or getEJBLocalHome is disallowed in message-driven bean methods because there are no EJBHome or EJBLocalHome objects for message-driven beans. The container must throw and log the java.lang.IllegalStateException if these methods are invoked.

5.6. The Responsibilities of the Bean Provider

This section describes the responsibilities of the message-driven Bean Provider to ensure that a message-driven bean can be deployed in any Enterprise Beans container.

5.6.1. Classes and Interfaces

The message-driven Bean Provider is responsible for providing the following class files:

- Message-driven bean class.
- Interceptor classes, if any.

5.6.2. Message-Driven Bean Class

The following are the requirements for the message-driven bean class:

- The class must implement, directly or indirectly, the message listener interface required by the messaging type that it supports or the methods of the message listener interface. In the case of Jakarta Messaging, this is the jakarta.jms.MessageListener interface.
- The class must be defined as public, must not be final, and must not be abstract. The class must be a top level class.
- The class must have a public constructor that takes no arguments. The container uses this constructor to create instances of the message-driven bean class.
- The class must not define the finalize method.

Optionally:

- The class may implement, directly or indirectly, the jakarta.ejb.MessageDrivenBean interface.
- The class may implement, directly or indirectly, the jakarta.ejb.TimedObject interface.
- The class may implement the ejbCreate method.
- The class may have an additional constructor annotated with the Inject annotation (see Relationship to Jakarta Contexts and Dependency Injection and the CDI specification [8]).

The message-driven bean class may have superclasses and/or superinterfaces. If the message-driven bean has superclasses, the message listener methods, lifecycle callback interceptor methods, timeout callback methods, the ejbCreate method, and the methods of the MessageDrivenBean interface may be defined in the message-driven bean class or in any of its superclasses.

The message-driven bean class is allowed to implement other methods (for example, helper methods invoked internally by the message listener method) in addition to the methods required by the Enterprise Beans specification.

5.6.3. Message-Driven Bean Superclasses

A message-driven bean class is permitted to have superclasses that are themselves message-driven bean classes. However, there are no special rules that apply to the processing of annotations or the deployment descriptor for this case. For the purposes of processing a particular message-driven bean class, all superclass processing is identical regardless of whether the superclasses are themselves message-driven bean classes. In this regard, the use of message-driven bean classes as superclasses merely represents a convenient use of *implementation inheritance*, but does not have *component inheritance* semantics.

5.6.4. Message Listener Method

The message-driven bean class must define the message listener methods. The signature of a message listener method must follow these rules:

The method must be declared as public.

The method must not be declared as final or static.

5.6.5. Message-Driven Bean with No-Methods Listener Interface

The following additional requirements apply for a message-driven bean with a no-methods interface:

• All *non-static* public methods of the bean class and of any superclasses except java.lang.Object are exposed as message listener methods.

Note: This includes callback methods. The Bean Provider should exercise caution when choosing to expose callback methods as message listener methods. The runtime context (e.g. transaction context, caller principal, operations allowed, etc.) for a method invoked as a callback can differ significantly from the context for the same method when invoked as a message listener. In general, callback methods should

not be exposed as message listener methods. Therefore, it is recommended that all methods other than message listener methods be assigned an access type other than public.

• Only private methods of the bean class and any superclasses except java.lang.Object may be declared final.

5.6.6. Lifecycle Callback Interceptor Methods

PostConstruct and PreDestroy lifecycle callback interceptor methods may be defined for messagedriven beans. If PrePassivate or PostActivate lifecycle callbacks are defined, they are ignored.^[38]

Compatibility Note: If the PostConstruct lifecycle callback interceptor method is the ejbCreate method, or if the PreDestroy lifecycle callback interceptor method is the ejbRemove method, these callback methods must be implemented on the bean class itself (or on its superclasses). Except for these cases, the method names can be arbitrary, but must not start with "ejb" to avoid conflicts with the callback methods defined by the jakarta.ejb.EnterpriseBean interfaces.

Lifecycle callback interceptor methods may be defined on the bean class and/or on an interceptor class of the bean. Rules applying to the definition of lifecycle callback interceptor methods are defined in Interceptors for LifeCycle Event Callbacks.

5.7. The Responsibilities of the Container Provider

This section describes the responsibilities of the Container Provider to support a message-driven bean. The Container Provider is responsible for providing the deployment tools, and for managing the message-driven bean instances at runtime.

Because the Enterprise Beans specification does not define the API between deployment tools and the container, we assume that the deployment tools are provided by the Container Provider. Alternatively, the deployment tools may be provided by a different vendor who uses the container vendor's specific API.

5.7.1. Generation of Implementation Classes

The deployment tools provided by the container are responsible for the generation of additional classes when the message-driven bean is deployed. The tools obtain the information that they need for generation of the additional classes by introspecting the classes and interfaces provided by the Enterprise Bean Provider and by examining the message-driven bean's deployment descriptor.

The deployment tools may generate a class that mixes some container-specific code with the messagedriven bean class. This code may, for example, help the container to manage the bean instances at runtime. Subclassing, delegation, and code generation can be used by the tools.

5.7.2. Deployment of Message-Driven Beans with No-Methods Listener Interface

The Container Provider must support the deployment of a message-driven bean with a no-methods listener interface.

The container's implementation class generated by the deployment tools must implement the message listener interface and implement all *non-static* public methods of the bean class and of any superclasses except java.lang.Object as message listener methods.

5.7.3. Deployment of Jakarta Messaging Message-Driven Beans

The Container Provider must support the deployment of a Jakarta Messaging message-driven bean as the consumer of a Jakarta Messaging queue or topic.

5.7.4. Request/Response Messaging Types

If the message listener supports a request/response messaging type, it is the container's responsibility to deliver the message response.

5.7.5. Non-reentrant Instances

The container must ensure that only one thread can be executing an instance at any time.

5.7.6. Transaction Scoping, Security, Exceptions

The container must follow the rules with respect to transaction scoping, security checking, and exception handling, as described in Support for Transactions, Security Management, and Exception Handling.

[36] If PrePassivate or PostActivate lifecycle callbacks are defined for message-driven beans, they are ignored.

[37] If an AroundConstruct lifecycle callback interceptor is associated with the message-driven bean, the container follows the rules for the AroundConstruct interceptors defined in the *Jakarta Interceptors* specification [15].[38] This might result from the use of default interceptor classes, for example.

Chapter 6. Persistence

The model for persistence and object/relational mapping was considerably revised and enhanced in the Enterprise Beans 3.0 release. The contracts and requirements for persistent entities are defined by the "*Jakarta Persistence*" specification [3], which also contains the full specification of the Jakarta Persistence query language and the metadata for object/relational mapping.

The client view of entity beans under the earlier Enterprise Beans 2.1 programming model, the contracts for Enterprise Beans 2.1 Entity Beans with Container-Managed Persistence, the contracts for the Enterprise Beans QL query language, the contracts for Enterprise Beans 2.1 Entity Beans with Bean-Managed Persistence, and the contracts for Enterprise Beans 1.1 Entity Beans with Container-Managed Persistence are described in the Enterprise Beans Optional Features document [2]. See Chapter 3, Chapter 4, Chapter 5, Chapter 6 and Chapter 7 respectively.

Chapter 7. Interceptors

Interceptors are used to interpose on the business method invocations and lifecycle events that occur on an enterprise bean instance.

7.1. Overview

The general rules for defining Interceptor classes, their lifecycle, and associated metadata are described in the *Jakarta Interceptors* specification [15]. This chapter describes the set of requirements that are specific to the use of interceptors with Enterprise Beans.

For the use of interceptors with Enterprise Beans, the interceptor "target class" is the bean class. Interceptors may be used with session beans and message-driven beans.

The programming restrictions that apply to enterprise bean components apply to interceptors as well. See Programming Restrictions.

It is illegal to associate Jakarta Transactions transactional interceptors (see [17]) with Enterprise Beans. The Enterprise Beans Container should fail deployment of such applications.^[39]

Default interceptors are interceptors that apply to all components within an ejb-jar file or .war file.

7.2. Interceptor Life Cycle

The lifecycle of an interceptor instance is the same as that of the bean instance with which it is associated. In the case of interceptors associated with stateful session beans, the interceptor instances are passivated upon bean instance passivation, and activated when the bean instance is activated. See Stateful Session Beans, Stateless Session Bean Lifecycle State Diagram, and Message-Driven Bean State Diagram.

In addition to the AroundConstruct, PostConstruct and PreDestroy callback support required by the *Jakarta Interceptors* specification [15], interceptors associated with stateful session beans may define PostActivate and PrePassivate callbacks. Both the interceptor instance and the bean instance are created or activated before any of the respective PostConstruct or PostActivate callbacks are invoked. Any PreDestroy and PrePassivate callbacks are invoked before the respective destruction or passivation of either the bean instance or interceptor instance.

The use of an extended persistence context is only supported for interceptors that are associated with stateful session beans.

7.3. Business Method Interceptors

AroundInvoke interceptor methods may be defined for business methods of sessions beans and for the message listener methods of message-driven beans.

Business method interceptor methods may throw runtime exceptions or application exceptions that are allowed in the throws clause of the business method. See section Exception Handling for further details.

7.4. Timer Timeout Method Interceptors

Interceptor methods may be defined for the Enterprise Beans timer timeout methods of session beans and message-driven beans. Such methods are referred to as AroundTimeout methods.

Within an AroundTimeout method, the InvocationContext.getTimer() method returns the jakarta.ejb.Timer object associated with the timeout being intercepted.

AroundTimeout methods may throw system exceptions, but not application exceptions. See Exception Handling for further details.

7.5. Interceptors for LifeCycle Event Callbacks

Lifecycle callback interceptor methods may be defined for session beans and message-driven beans.

The AroundConstruct, PostConstruct, PreDestroy, PostActivate, and PrePassivate annotations are used to define interceptor methods for a lifecycle callback events. An AroundConstruct lifecycle callback interceptor method may be defined on an interceptor class only. All other interceptor methods can be defined on an interceptor class and/or directly on the bean class.

Lifecycle callback interceptor methods are invoked in an unspecified security context. Lifecycle callback interceptor methods are invoked in an unspecified transaction context, except for singleton and stateful session bean PostConstruct and PreDestroy methods and stateful session bean PostActivate, and PrePassivate methods, whose transaction context is based on their respective transaction attributes. See Session Bean Lifecycle Callback Interceptor Methods.

PostActivate, and PrePassivate methods follow requirements for the lifecycle callback interceptor methods defined in the Interceptors specification document [15].

Lifecycle callback interceptor methods may throw system runtime exceptions, but not application exceptions. See Exception Handling for further details.

7.6. InvocationContext

The InvocationContext object provides metadata that enables interceptor methods to control the behavior of the invocation chain. The getContextData method enables an interceptor to retrieve or update the data associated with the invocation by another interceptor, business method, and/or webservices context in the invocation chain. The contextual data is not sharable across separate business method invocations or lifecycle callback events. If interceptors are invoked as a result of the invocation on a web service endpoint, the map returned by the getContextData method will be the Jakarta XML Web Services MessageContext [4]. The lifecycle of the InvocationContext instance is

otherwise unspecified.

7.7. Exception Handling

Interceptor methods are allowed to throw runtime exceptions or any checked exceptions that the method they interpose on allows within its throws clause. Interceptor methods are allowed to catch and suppress exceptions and recover by calling proceed().

Interceptor method invoked in a transaction context, can mark the transaction for rollback by throwing a runtime exception or by calling the EJBContext method setRollbackOnly(). This may be done before or after InvocationContext.proceed() is called.

If a system exception escapes the interceptor chain, the bean instance and any associated interceptor instances are discarded (unless the bean is a singleton session bean ^[40]). The PreDestroy callbacks are not invoked in this case: the interceptor methods in the chain should perform any necessary clean-up operations as the interceptor chain unwinds.

7.8. Specification of Interceptors in the Deployment Descriptor

The deployment descriptor can be used as an alternative to metadata annotations to specify interceptors and their binding to enterprise beans or to override the invocation order of interceptors as specified in annotations.

7.8.1. Specification of Interceptors

The interceptor deployment descriptor element is used to specify the interceptor methods of an interceptor class. The interceptor methods are specified by using the around-invoke, around-timeout, around-construct, post-construct, pre-destroy, pre-passivate, and post-activate elements.

At most one method of a given interceptor class can be designated as an around-invoke method, an around-timeout method, a lifecycle callback interceptor method, regardless of whether the deployment descriptor is used to define interceptors or whether some combination of annotations and deployment descriptor elements is used.

7.8.2. Binding of Interceptors to Target Classes

The interceptor-binding element is used to specify the binding of interceptor classes to target classes and their methods. The subelements of the interceptor-binding element are as follows:

- The target-name element must identify the associated target class or the wildcard value "*" (which is used to define interceptors that are bound to all target classes).
- The interceptor-class element specifies the interceptor class. The interceptor class contained in an interceptor-class element must either be declared in the interceptor deployment descriptor

element or appear in at least one Interceptor annotation on a target class. The interceptor-order element is used as an optional alternative to specify a total ordering over the interceptors defined for the given level and above.

- The exclude-default-interceptors and exclude-class-interceptors elements specify that default interceptors and class interceptors, respectively, are not to be applied to a target class and/or method.
- The method-name element specifies the method name for a method-level interceptor; and the optional method-params elements identify a single method among multiple methods with an overloaded method name.
- The method-name element may be used to bind a constructor-level interceptor using the unqualified name of the bean class as the value; the optional method-params elements identify the constructor if a bean class has a constructor annotated with the Inject annotation in addition to a no-arg constructor.

Default interceptors are bound to all target classes in a module using the wildcard syntax "*". In addition, interceptors may be bound at the level of the target class (class-level interceptors) or methods of the target class (method-level interceptors).

The binding of interceptors to classes is additive. If interceptors are bound at the class level and/or default level as well as at the method level, both class-level and/or default-level as well as method-level interceptors will apply. The deployment descriptor may be used to augment the interceptors and interceptor methods defined by means of annotations. When the deployment descriptor is used to augment the interceptors specified in annotations, the interceptor methods specified in the deployment descriptor will be invoked after those specified in annotations, according to the ordering specified earlier. The interceptor-order deployment descriptor element may be used to override this ordering.

The exclude-default-interceptors element disables default interceptors for the level at which it is specified and lower. That is, exclude-default-interceptors when applied at the class level disables the application of default interceptors for all methods of the class. The exclude-class-interceptors element applied to a method disables the application of class-level interceptors for the given method. Explicitly listing an excluded higher-level interceptor at a lower level causes it to be applied at that level and below.

It is possible to override the ordering of interceptors by using the interceptor-order element to specify a total ordering of interceptors at class level and/or method level. If the interceptor-order element is used, the ordering specified at the given level must be a total order over all interceptor classes that have been defined at that level and above (unless they have been explicitly excluded by means of one of the exclude- elements described above).

There are four possible styles of the interceptor-binding element syntax:

Style 1:

7.8. Specification of Interceptors in the Deployment Descriptor

Specifying the target-name element as the wildcard value "*" designates default interceptors.

Style 2:

This style is used to refer to interceptors associated with the specified target class (class-level interceptors).

Style 3:

```
<interceptor-binding>
     <target-name>TARGETNAME</target-name>
          <interceptor-class>INTERCEPTOR</interceptor-class>
          <method-name>METHOD</method-name>
</interceptor-binding>
```

This style is used to associate a method-level interceptor with the specified method of the specified target class. If there are multiple methods with the same overloaded name, the element of this style refers to all the methods with the overloaded name. Note that the wildcard value "*" cannot be used to specify method-level interceptors.

Style 4:

This style is used to associate a method-level interceptor with the specified method of the specified target class. This style is used to refer to a single method within a set of methods with an overloaded name. The values PARAM-1 through PARAM-n are the fully-qualified Java types of the method's input parameters (if the method has no input arguments, the method-params element contains no method-param elements). Arrays are specified by the array element's type, followed by one or more pair of square brackets (e.g. int[][]).

If both styles 3 and 4 are used to define method-level interceptors for the same bean, the relative ordering of those method-level interceptors is undefined.

7.8.2.1. Examples

Examples of the usage of the interceptor-binding syntax are given below.

Style 1: The following interceptors are default interceptors. They will be invoked in the order specified.

Style 2: The following interceptors are the class-level interceptors of the EmployeeService class. They will be invoked in the order specified after any default interceptors.

Style 3: The following interceptors apply to all the myMethod methods of the EmployeeService class. They will be invoked in the order specified after any default interceptors and class-level interceptors.

The following example illustrates more complex parameter types. The method myMethod(char s, int i, int[] iar, mypackage.MyClass mycl, mypackage.MyClass[][] myclaar) would be specified as:

7.8. Specification of Interceptors in the Deployment Descriptor

The following example illustrates constructor-level interceptors that apply to all constructors of the EmployeeService class. They will be invoked in the order specified after any default interceptors and class-level interceptors.

Style 4: The following interceptor element refers to the myMethod(String firstName, String LastName) method of the EmployeeService class.

The following example illustrates constructor-level interceptors that apply to the specific constructor of the EmployeeService class.

The following example illustrates the total ordering of interceptors using the interceptor-order element:

[39] This restriction may be removed in a future release of this specification.[40] See Singleton Session Bean Error Handling

Chapter 8. Support for Transactions

One of the key features of the Enterprise Beans architecture is support for distributed transactions. The Enterprise Beans architecture allows an application developer to write an application that atomically updates data in multiple databases which may be distributed across multiple sites. The sites may use Enterprise Beans servers from different vendors.

8.1. Overview

This section provides a brief overview of transactions and illustrates a number of transaction scenarios in Enterprise Beans.

8.1.1. Transactions

Transactions are a proven technique for simplifying application programming. Transactions free the application programmer from dealing with the complex issues of failure recovery and multi-user programming. The transactional system ensures that a unit of work either fully completes, or the work is fully rolled back. Furthermore, transactions make it possible for the programmer to design the application as if it ran in an environment that executes units of work serially.

Support for transactions is an essential element of the Enterprise Beans architecture. The Enterprise Bean Provider and the client application programmer are not exposed to the complexity of distributed transactions. The Bean Provider can choose between using programmatic transaction demarcation in the enterprise bean code (this style is called *bean-managed transaction demarcation*) or declarative transaction demarcation performed automatically by the Enterprise Beans container (this style is called *container-managed transaction demarcation*).

With bean-managed transaction demarcation, the enterprise bean code demarcates transactions using the jakarta.transaction.UserTransaction interface. All resource manager accesses between the UserTransaction.begin and UserTransaction.commit calls are part of a transaction.

The terms resource and resource manager used in this chapter refer to the resources declared using the Resource annotation in the enterprise bean class or using the resource-ref element in the enterprise bean's deployment descriptor. This includes not only database resources, but also other resources, such as Jakarta Messaging Connections. These resources are considered to be "managed" by the container.^[41] For a discussion about resources used in Jakarta Persistence that may be "unaware" of the presence of Jakarta Transactions, see [3].

With container-managed transaction demarcation, the container demarcates transactions per instructions provided by the developer in metadata annotations or in the deployment descriptor. These instructions, called *transaction attributes*, tell the container whether it should include the work performed by an enterprise bean method in a client's transaction, run the enterprise bean method in a new transaction started by the container, or run the method with "no transaction" (Refer to Handling

of Methods that Run with "an unspecified transaction context" for the description of the "no transaction" case).

Regardless of whether an enterprise bean uses bean-managed or container-managed transaction demarcation, the burden of implementing transaction management is on the Enterprise Beans Container and Server Provider. The Enterprise Beans container and server implement the necessary low-level transaction protocols, such as the two-phase commit protocol between a transaction manager and a database system or messaging provider, transaction context propagation, and distributed two-phase commit.

Many applications will consist of one or several enterprise beans that all use a single resource manager (typically a relational database management system). The Enterprise Beans container can make use of resource manager local transactions as an optimization technique for enterprise beans for which distributed transactions are not needed. A resource manager local transaction does not involve control or coordination by an external transaction manager. The container's use of local transactions as an optimization technique for enterprise beans an optimization technique for enterprise beans with either container-managed transaction demarcation or bean-managed transaction demarcation is not visible to the enterprise beans. For a discussion of the use of resource manager local transactions as a container optimization strategy, refer to [18] and [16].

8.1.2. Transaction Model

The Enterprise Beans architecture supports flat transactions. A flat transaction cannot have any child (nested) transactions.

Note: The decision not to support nested transactions allows vendors of existing transaction processing and database management systems to incorporate support for Enterprise Beans. If these vendors provide support for nested transactions in the future, Enterprise Beans may be enhanced to take advantage of nested transactions.

8.1.3. Relationship to Jakarta Transactions

The Jakarta® Transactions [17] is a specification of the interfaces between a transaction manager and the other parties involved in a distributed transaction processing system: the application programs, the resource managers, and the application server.

The Java Transaction Service (JTS) [19] API is a Java binding of the CORBA Object Transaction Service (OTS) 1.1 specification. JTS provides transaction interoperability using the standard IIOP protocol for transaction propagation between servers. The JTS API is intended for vendors who implement transaction processing infrastructure for enterprise middleware. For example, an Enterprise Beans server vendor may use a JTS implementation as the underlying transaction manager.

The Enterprise Beans architecture does not require the Enterprise Beans container to support the JTS interfaces. The Enterprise Beans architecture requires that the Enterprise Beans container support the Jakarta Transactions API defined in [17] and the Jakarta Connectors APIs defined in [16].

8.2. Sample Scenarios

This section describes several scenarios that illustrate the distributed transaction capabilities of the *Enterprise Beans architecture.*

8.2.1. Update of Multiple Databases

The Enterprise Beans architecture makes it possible for an application program to update data in multiple databases in a single transaction.

In the following figure, a client invokes the enterprise bean X. Bean X updates data using two database connections that the Deployer configured to connect with two different databases, A and B. Then X calls another enterprise bean, Y. Bean Y updates data in database C. The Enterprise Beans server ensures that the updates to databases A, B, and C are either all committed or all rolled back.

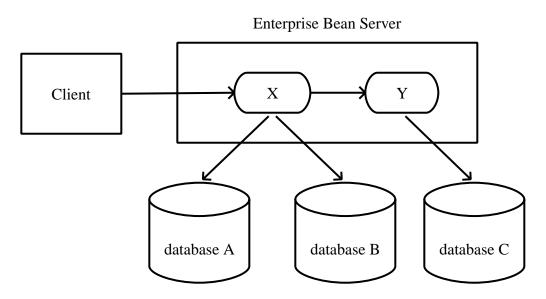


Figure 10. Updates to Simultaneous Databases

The application programmer does not have to do anything to ensure transactional semantics. Behind the scenes, the Enterprise Beans server enlists the database connections as part of the transaction. When the transaction commits, the Enterprise Beans server and the database systems perform a two-phase commit protocol to ensure atomic updates across all three databases.

8.2.2. Messages Sent or Received Over Jakarta Messaging Sessions and Update of Multiple Databases

The Enterprise Beans architecture makes it possible for an application program to send messages to or receive messages from one or more Jakarta Messaging Destinations and/or to update data in one or more databases in a single transaction.

In the following figure, a client invokes the enterprise bean X. Bean X sends a message to a Jakarta Messaging queue A and updates data in a database B using connections that the Deployer configured to

connect with a Jakarta Messaging provider and a database. Then X calls another enterprise bean, Y. Bean Y updates data in database C. The Enterprise Beans server ensures that the operations on A, B, and C are either all committed, or all rolled back.

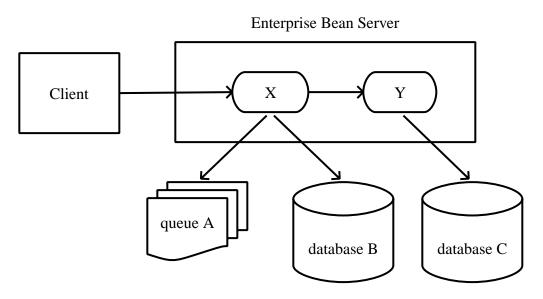


Figure 11. Message Sent to Jakarta Messaging Queue and Updates to Multiple Databases

The application programmer does not have to do anything to ensure transactional semantics. The enterprise beans X and Y perform the message send and database updates using the standard Jakarta Messaging and JDBCTM APIs. Behind the scenes, the Enterprise Beans server enlists the session on the connection to the Jakarta Messaging provider and the database connections as part of the transaction. When the transaction commits, the Enterprise Beans server and the messaging and database systems perform a two-phase commit protocol to ensure atomic updates across all the three resources.

In the following figure, a client sends a message to the Jakarta Messaging queue A serviced by the message-driven bean X. Bean X updates data using two database connections that the Deployer configured to connect with two different databases, B and C. The Enterprise Beans server ensures that the dequeuing of the Jakarta Messaging message, its receipt by bean X, and the updates to databases B and C are either all committed or all rolled back.

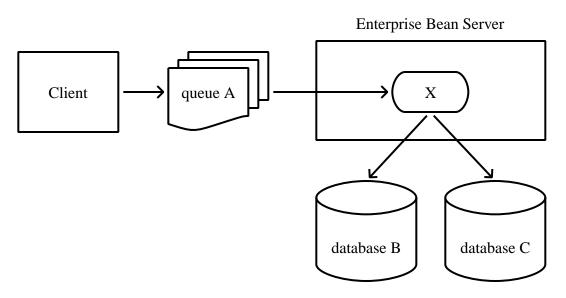


Figure 12. Message Sent to Jakarta Messaging Queue Serviced by Message-Driven Bean and Updates to Multiple Databases

8.2.3. Update of Databases via Multiple Enterprise Beans Servers

The Enterprise Beans architecture allows updates of data at multiple sites to be performed in a single transaction.

In the following figure, a client invokes the enterprise bean X. Bean X updates data in database A, and then calls another enterprise bean Y that is installed in a remote Enterprise Beans server. Bean Y updates data in database B. The Enterprise Beans architecture makes it possible to perform the updates to databases A and B in a single transaction.

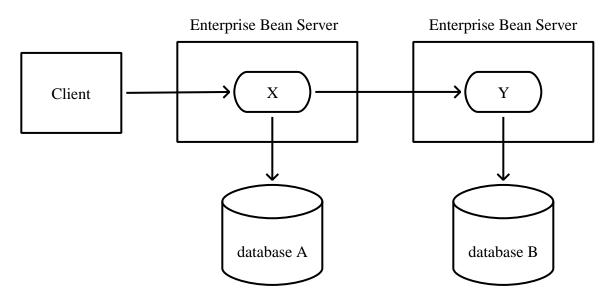


Figure 13. Updates to Multiple Databases in Same Transaction

When X invokes Y, the two Enterprise Beans servers cooperate to propagate the transaction context from X to Y. This transaction context propagation is transparent to the application-level code.

At transaction commit time, the two Enterprise Beans servers use a distributed two-phase commit protocol (if the capability exists) to ensure the atomicity of the database updates.

8.2.4. Client-Managed Demarcation

A Java client can use the jakarta.transaction.UserTransaction interface to explicitly demarcate transaction boundaries. The client program obtains the jakarta.transaction.UserTransaction interface through dependency injection or lookup in the bean's EJBContext or in the JNDI name space.

A client program using explicit transaction demarcation may perform, via enterprise beans, atomic updates across multiple databases residing at multiple Enterprise Beans servers, as illustrated in the following figure.

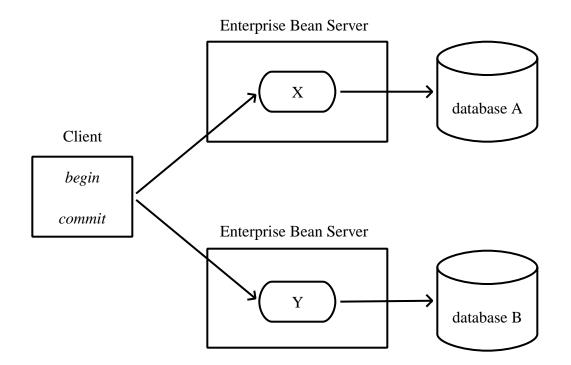


Figure 14. Updates on Multiple Databases on Multiple Servers

The application programmer demarcates the transaction with begin and commit calls. If the enterprise beans X and Y are configured to use a client transaction (i.e., their methods have transaction attributes that either require or support an existing transaction context), the Enterprise Beans server ensures that the updates to databases A and B are made as part of the client's transaction.

8.2.5. Container-Managed Demarcation

Whenever a client invokes a method on an enterprise bean's business interface, on the bean nointerface view, on a home or component interface, or a message listener method, the container interposes on the method invocation. The interposition allows the container to control transaction demarcation declaratively through the transaction attribute set by the developer. (See Specification of the Transaction Attributes for a Bean's Methods for a description of transaction attributes.) For example, if a session bean method is configured with the **REQUIRED** transaction attribute, the container behaves as follows: If the client request is not associated with a transaction context, the container automatically initiates a transaction whenever a client invokes an enterprise bean method that requires a transaction context. If the client request contains a transaction context, the container includes the enterprise bean method in the client transaction.

The following figure illustrates such a scenario. A non-transactional client invokes the enterprise bean X, and the invoked method has the REQUIRED^[42] transaction attribute. Because the invocation from the client does not include a transaction context, the container starts a new transaction before dispatching the method on X. Bean X's work is performed in the context of the transaction. When X calls other enterprise beans (Y in our example), the work performed by the other enterprise beans is also automatically included in the transaction (subject to the transaction attribute of the other enterprise bean).

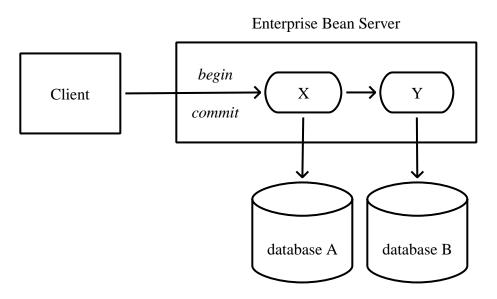


Figure 15. Update of Multiple Databases from Non-Transactional Client

The container automatically commits the transaction at the time X returns a reply to the client.

If a message-driven bean's message listener method is configured with the **REQUIRED** transaction attribute, the container automatically starts a new transaction before the delivery of the message and, hence, before the invocation of the method.^[43]

Jakarta Messaging requires that the transaction be started before the dequeuing of the message. See [20].

The container automatically enlists the resource manager associated with the arriving message and all the resource managers accessed by the message listener method with the transaction.

It is illegal to associate Jakarta Transactions transactional interceptors (see [17]) with Enterprise Beans.

8.3. Bean Provider's Responsibilities

This section describes the Bean Provider's view of transactions and defines the Bean Provider's responsibilities.

8.3.1. Bean-Managed Versus Container-Managed Transaction Demarcation

When designing an enterprise bean, the developer must decide whether the enterprise bean will demarcate transactions programmatically in the business methods (bean-managed transaction demarcation), or whether the transaction demarcation is to be performed by the container based on the transaction attributes specified in metadata annotations or in the deployment descriptor (container-managed transaction demarcation). Typically enterprise beans will be specified to have container-managed transaction demarcation. This is the default if no transaction management type is specified.

A session bean or a message-driven bean can be designed with bean-managed transaction demarcation or with container-managed transaction demarcation. (But it cannot be both at the same time.)

An enterprise bean instance can access resource managers in a transaction only in the enterprise bean's methods in which there is a transaction context available.

8.3.1.1. Non-Transactional Execution

Some enterprise beans may need to access resource managers that do not support an external transaction coordinator. The container cannot manage the transactions for such enterprise beans in the same way that it can for the enterprise beans that access resource managers that support an external transaction coordinator.

If an enterprise bean needs to access a resource manager that does not support an external transaction coordinator, the Bean Provider should design the enterprise bean with container-managed transaction demarcation and assign the NOT_SUPPORTED transaction attribute to the bean class or to all the bean's methods. The Enterprise Beans architecture does not specify the transactional semantics of the enterprise bean methods. See Handling of Methods that Run with "an unspecified transaction context" for how the container implements this case.

8.3.2. Isolation Levels

Transactions not only make completion of a unit of work atomic, but they also isolate the units of work from each other, provided that the system allows concurrent execution of multiple units of work.

The isolation level describes the degree to which the access to a resource manager by a transaction is isolated from the access to the resource manager by other concurrently executing transactions.

The following are guidelines for managing isolation levels in enterprise beans.

- The API for managing an isolation level is resource-manager-specific. (Therefore, the Enterprise Beans architecture does not define an API for managing isolation levels.)
- If an enterprise bean uses multiple resource managers, the Bean Provider may specify the same or different isolation level for each resource manager. This means, for example, that if an enterprise bean accesses multiple resource managers in a transaction, access to each resource manager may be associated with a different isolation level.
- The Bean Provider must take care when setting an isolation level. Most resource managers require that all accesses to the resource manager within a transaction are done with the same isolation level. An attempt to change the isolation level in the middle of a transaction may cause undesirable behavior, such as an implicit sync point (a commit of the changes done so far).
- For session beans and message-driven beans with bean-managed transaction demarcation, the Bean Provider can specify the desirable isolation level programmatically in the enterprise bean's methods, using the resource-manager specific API. For example, the Bean Provider can use the java.sql.Connection.setTransactionIsolation method to set the appropriate isolation level for database access.
- Additional care must be taken if multiple enterprise beans access the same resource manager in the same transaction. Conflicts in the requested isolation levels must be avoided.

8.3.3. Enterprise Beans Using Bean-Managed Transaction Demarcation

This subsection describes the requirements for the Bean Provider of an enterprise bean with beanmanaged transaction demarcation.

The enterprise bean with bean-managed transaction demarcation must be a session bean or a message-driven bean.

An instance that starts a transaction must complete the transaction before it starts a new transaction.

The Bean Provider uses the UserTransaction interface to demarcate transactions. All updates to the resource managers between the UserTransaction.begin and UserTransaction.commit methods are performed in a transaction. While an instance is in a transaction, the instance must not attempt to use the resource-manager specific transaction demarcation API (e.g. it must not invoke the commit or rollback method on the java.sql.Connection interface or on the jakarta.jms.Session interface).^[45]

A stateful session bean instance may, but is not required to, commit a started transaction before a business method returns. If a transaction has not been completed by the end of a business method, the container retains the association between the transaction and the instance across multiple client calls until the instance eventually completes the transaction. A stateful session bean instance must commit a transaction before PostConstruct, PreDestroy, PrePassivate or PostActivate lifecycle callback interceptor method returns.

A stateless session bean instance must commit a transaction before a business method or timeout callback method returns.

A singleton session bean instance must commit a transaction before a business method or timeout callback method or PostConstruct or PreDestroy lifecycle callback interceptor method returns.

A message-driven bean instance must commit a transaction before a message listener method or timeout callback method returns.

If AroundInvoke interceptor methods are applied to the business method or AroundTimeout interceptor methods are applied to the timeout callback method of a singleton or a stateless session bean or a message-driven bean, the transaction must be completed before the last AroundInvoke or AroundTimeout interceptor method completes.

The following code segments illustrate a business method that performs a transaction involving two database connections.

```
@Stateless
@TransactionManagement(BEAN)
public class MySessionBean implements MySession {
    @Resource
    jakarta.transaction.UserTransaction ut;
    @Resource
    javax.sql.DataSource database1;
    @Resource
    javax.sql.DataSource database2;
    public void someMethod(...) {
        java.sql.Connection con1;
        java.sql.Connection con2;
        java.sql.Statement stmt1;
        java.sql.Statement stmt2;
        try {
            // obtain con1 object and set it up for transactions
            con1 = database1.getConnection();
            stmt1 = con1.createStatement();
            // obtain con2 object and set it up for transactions
            con2 = database2.getConnection();
            stmt2 = con2.createStatement();
            // Now do a transaction that involves con1 and con2.
            // start the transaction
            ut.begin();
            // Do some updates to both con1 and con2. The container
```

```
// automatically enlists con1 and con2 with the
            // transaction.
            stmt1.executeQuery(...);
            stmt1.executeUpdate(...);
            stmt2.executeQuery(...);
            stmt2.executeUpdate(...);
            stmt1.executeUpdate(...);
            stmt2.executeUpdate(...);
            // commit the transaction
            ut.commit();
        } catch (...) {
            // handle exceptions
            . . .
        } finally {
            // release connections
            con1.close();
            con2.close();
            . . .
        }
    }
    . . .
}
```

The following code segments illustrate a business method that performs a transaction involving both a database connection and a Jakarta Messaging connection.

```
@Stateless
@TransactionManagement(BEAN)
public class MySessionBean implements MySession {
    @Resource
    jakarta.transaction.UserTransaction ut;
    @Resource
    javax.sql.DataSource database1;
    @Resource
    jakarta.jms.QueueConnectionFactory qcf1;
    @Resource
    jakarta.jms.Queue queue1;
    public void someMethod(...) {
        java.sql.Connection dcon;
        java.sql.Statement stmt;
        jakarta.jms.QueueConnection qcon;
    }
}
```

```
jakarta.jms.QueueSession qsession;
        jakarta.jms.QueueSender gsender;
        jakarta.jms.Message message;
        try {
            // obtain db conn object and set it up for transactions
            dcon = database1.getConnection();
            stmt = dcon.createStatement();
            // obtain jms conn object and set up session for
            // transactions
            gcon = gcf1.createQueueConnection();
            gsession = qcon.createQueueSession(true,0);
            qsender = qsession.createSender(queue1);
            message = gsession.createTextMessage();
            message.setText("some message");
            // Now do a transaction that involves both connections
            // start the transaction
            ut.begin();
            // Do database updates and send message. The container
            // automatically enlists dcon and qsession with the
            // transaction.
            stmt.executeQuery(...);
            stmt.executeUpdate(...);
            stmt.executeUpdate(...);
            qsender.send(message);
            // commit the transaction
            ut.commit();
        } catch (...) {
            // handle exception s
            . . .
        } finally {
            // release connections
            dcon.close();
            qcon.close();
            . . .
        }
    }
    . . .
}
```

The following code segments illustrate a stateful session bean that retains a transaction across three client calls, invoked in the following order: method1, method2, and method3.^[46]

```
@Stateful
@TransactionManagement(BEAN)
public class MySessionBean implements MySession {
    @Resource
    jakarta.transaction.UserTransaction ut;
    @Resource
    javax.sql.DataSource database1;
    @Resource
    javax.sql.DataSource database2;
    java.sql.Connection con1;
    java.sql.Connection con2;
    public void method1(...) {
        java.sql.Statement stmt;
        // start a transaction
        ut.begin();
        // make some updates on con1
        con1 = database1.getConnection();
        stmt = con1.createStatement();
        stmt.executeUpdate(...);
        stmt.executeUpdate(...);
        // The container retains the transaction associated with the
        // instance to the next client call (which is method2(...)).
    }
    public void method2(...) {
        java.sql.Statement stmt;
        con2 = database2.getConnection();
        stmt = con2.createStatement();
        stmt.executeUpdate(...);
        stmt.executeUpdate(...);
        // The container retains the transaction associated with the
       // instance to the next client call (which is method3(...)).
    }
    public void method3(...) {
        java.sql.Statement stmt;
        // make some more updates on con1 and con2
        stmt = con1.createStatement();
```

```
stmt.executeUpdate(...);
stmt = con2.createStatement();
stmt.executeUpdate(...);
try {
    // commit the transaction
    ut.commit();
} finally {
    // release connections
    con1.close();
    con2.close();
    ....
}
....
}
```

It is possible for an enterprise bean to open and close a database connection in each business method (rather than hold the connection open until the end of transaction). The following code segments illustrate a stateful session bean for which the client executes the sequence of methods (method1, method2, method2, and method3). In this scenario, all the database updates done by the multiple invocations of method2 are performed in the scope of the same transaction, which is the transaction started in method1 and committed in method3.

```
@Stateful
@TransactionManagement(BEAN)
public class MySessionBean implements MySession {
    @Resource
    jakarta.transaction.UserTransaction ut;
    @Resource
    javax.sql.DataSource database1;
    public void method1(...) {
        // start a transaction
        ut.begin();
    }
    public void method2(...) {
        java.sql.Connection con;
        java.sql.Statement stmt;
        try {
            // open connection
            con = database1.getConnection();
            // make some updates on con
            stmt = con.createStatement();
            stmt.executeUpdate(...);
            stmt.executeUpdate(...);
        } finally {
            // close the connection
            con.close();
            . . .
        }
    }
    public void method3(...) {
        // commit the transaction
        ut.commit();
    }
    . . .
}
```

8.3.3.1. getRollbackOnly and setRollbackOnly Methods

An enterprise bean with bean-managed transaction demarcation must not use the getRollbackOnly and setRollbackOnly methods of the EJBContext interface.

An enterprise bean with bean-managed transaction demarcation has no need to use these methods, because of the following reasons:

- An enterprise bean with bean-managed transaction demarcation can obtain the status of a transaction by using the getStatus method of the jakarta.transaction.UserTransaction interface.
- An enterprise bean with bean-managed transaction demarcation can rollback a transaction using the rollback method of the jakarta.transaction.UserTransaction interface.

8.3.4. Enterprise Beans Using Container-Managed Transaction Demarcation

This subsection describes the requirements for the Bean Provider of an enterprise bean using container-managed transaction demarcation.

The enterprise bean's business methods, message listener methods, business method interceptor methods, lifecycle callback interceptor methods, or timeout callback methods must not use any resource-manager specific transaction management methods that would interfere with the container's demarcation of transaction boundaries. For example, the enterprise bean methods must not use the following methods of the java.sql.Connection interface: commit, setAutoCommit, and rollback; or the following methods of the jakarta.jms.Session interface: commit and rollback.

The enterprise bean's business methods, message listener methods, business method interceptor methods, lifecycle callback interceptor methods, or timeout callback methods must not attempt to obtain or use the jakarta.transaction.UserTransaction interface.

The following code segments illustrate a business method in an enterprise bean with containermanaged transaction demarcation. The business method updates two databases using $JDBC^{IM}$ connections. The container provides transaction demarcation as specified by the transaction attribute.

```
@Stateless
public class MySessionBean implements MySession {
    . . .
    @TransactionAttribute(REQUIRED)
    public void someMethod(...) {
        java.sql.Connection con1;
        java.sql.Connection con2;
        java.sql.Statement stmt1;
        java.sql.Statement stmt2;
        try {
            // obtain con1 and con2 connection objects
            con1 = ...;
            con2 = ...;
            stmt1 = con1.createStatement();
            stmt2 = con2.createStatement();
            // Perform some updates on con1 and con2. The container
            // automatically enlists con1 and con2 with the
            // container-managed transaction.
            stmt1.executeQuery(...);
            stmt1.executeUpdate(...);
            stmt2.executeQuery(...);
            stmt2.executeUpdate(...);
            stmt1.executeUpdate(...);
            stmt2.executeUpdate(...);
        } finally {
            // release connections
            con1.close();
            con2.close();
            . . .
        }
    }
    . . .
}
```

8.3.4.1. jakarta.ejb.SessionSynchronization Interface

A stateful session bean with container-managed transaction demarcation can optionally implement the jakarta.ejb.SessionSynchronization interface or use the session synchronization annotations. Their use is described in The Session Synchronization Notifications for Stateful Session Beans.

8.3.4.2. jakarta.ejb.EJBContext.setRollbackOnly Method

An enterprise bean with container-managed transaction demarcation can use the setRollbackOnly method of its EJBContext object to mark the transaction such that the transaction can never commit.

Typically, an enterprise bean marks a transaction for rollback to protect data integrity before throwing an application exception, if the application exception class has not been specified to automatically cause the container to rollback the transaction.

For example, an AccountTransfer bean which debits one account and credits another account could mark a transaction for rollback if it successfully performs the debit operation, but encounters a failure during the credit operation.

8.3.4.3. jakarta.ejb.EJBContext.getRollbackOnly method

An enterprise bean with container-managed transaction demarcation can use the getRollbackOnly method of its EJBContext object to test if the current transaction has been marked for rollback. The transaction might have been marked for rollback by the enterprise bean itself, by other enterprise beans, or by other components (outside of the Enterprise Beans specification scope) of the transaction processing infrastructure.

8.3.5. Use of Jakarta Messaging APIs in Transactions

The Bean Provider should not make use of the Jakarta Messaging request/reply paradigm (sending of a Jakarta Messaging message, followed by the synchronous receipt of a reply to that message) within a single transaction. Because a Jakarta Messaging message is typically not delivered to its final destination until the transaction commits, the receipt of the reply within the same transaction will not take place.

Because the container manages the transactional enlistment of Jakarta Messaging sessions on behalf of a bean, the parameters of the createSession(boolean transacted, int acknowledgeMode), createQueueSession(boolean transacted, int acknowledgeMode) and createTopicSession(boolean transacted, int acknowledgeMode) methods are ignored. It is recommended that the Bean Provider specify that a session is transacted, but provide 0 for the value of the acknowledgement mode.

The Bean Provider should not use the Jakarta Messaging acknowledge method either within a transaction or within an unspecified transaction context. Message acknowledgment in an unspecified transaction context is handled by the container. Handling of Methods that Run with "an unspecified transaction context" describes some of the techniques that the container can use for the implementation of a method invocation with an unspecified transaction context.

8.3.6. Specification of a Bean's Transaction Management Type

By default, a session bean or message-driven bean has container managed transaction demarcation if the transaction management type is not specified. The Bean Provider of a session bean or a messagedriven bean can use the TransactionManagement annotation to declare whether the session bean or message-driven bean uses bean-managed or container-managed transaction demarcation. The value of the TransactionManagement annotation is either CONTAINER or BEAN. The TransactionManagement annotation is applied to the enterprise bean class.

Alternatively, the Bean Provider can use the transaction-type deployment descriptor element to

specify the bean's transaction management type. If the deployment descriptor is used, it is only necessary to explicitly specify the bean's transaction management type if bean-managed transaction is used.

The transaction management type of a bean is determined by the Bean Provider. The Application Assembler is not permitted to use the deployment descriptor to override a bean's transaction management type regardless of whether it has been explicitly specified or defaulted by the Bean Provider. (See Deployment Descriptor for information about the deployment descriptor.)

8.3.7. Specification of the Transaction Attributes for a Bean's Methods

The Bean Provider of an enterprise bean with container-managed transaction demarcation may specify the transaction attributes for the enterprise bean's methods. By default, the value of the transaction attribute for a method of a bean with container-managed transaction demarcation is the REQUIRED transaction attribute, and the transaction attribute does not need to be explicitly specified in this case.

A transaction attribute is a value associated with each of the following methods

- a method of a bean's business interface
- a method exposed through the bean class no-interface view
- a message listener method of a message-driven bean
- a timeout callback method
- a stateless or singleton session bean's web service endpoint method
- for beans written to the Enterprise Beans 2.1 and earlier client view, a method of a session bean's home or component interface
- a PostConstruct or PreDestroy lifecycle callback interceptor method of a singleton session bean
- a PostConstruct, PreDestroy, PrePassivate or PostActivate lifecycle callback interceptor method of a stateful session bean

The transaction attribute specifies how the container must manage transactions for a method when a client invokes the method.

Transaction attributes are specified for the following methods:

- For a session bean written to the Enterprise Beans 3.x client view API, the transaction attributes are specified for those methods of the session bean class that correspond to the bean's business interface, the direct and indirect superinterfaces of the business interface, methods exposed through the bean class no-interface view, and for the timeout callback methods, if any.
- For a stateless session bean or singleton session bean that provides a web service client view, the transaction attributes are specified for the bean's web service endpoint methods, and for the timeout callback methods, if any.
- For a singleton session bean, the transaction attributes are specified for the PostConstruct and

PreDestroy lifecycle callback interceptor methods, if any. In order to specify the transaction attribute for a PostConstuct or PreDestroy method of a singleton session bean, the transaction attribute must be specified for the method(s) on the bean class, rather than for a superclass or PostConstruct or PreDestroy interceptor method.

- For a stateful session bean, the transaction attributes are specified for the PostConstruct, PreDestroy, PrePassivate or PostActivate lifecycle callback interceptor methods, if any. In order to specify the transaction attribute for a PostConstruct, PreDestroy, PrePassivate or PostActivate method of a stateful session bean, the transaction attribute must be specified for the method(s) on the bean class, rather than for a superclass or PostConstruct, PreDestroy, PrePassivate or PostActivate interceptor method.
- For a message-driven bean, the transaction attributes are specified for the message listenermethods on the message-driven bean class and for the timeout callback methods, if any.
- For a session bean written to the Enterprise Beans 2.1 and earlier client view, the transaction attributes are specified for the methods of the component interface and all the direct and indirect superinterfaces of the component interface, excluding the methods of the jakarta.ejb.EJBObject or jakarta.ejb.EJBLocalObject interface; and for the timeout callback methods, if any. Transaction attributes must not be specified for the methods of a session bean's home interface.

By default, if a TransactionAttribute annotation is not specified for a method of an enterprise bean with container-managed transaction demarcation, the value of the transaction attribute for the method is defined to be REQUIRED. The rules for the specification of transaction attributes are defined in Specification of Transaction Attributes with Metadata Annotations.

The Bean Provider may use the deployment descriptor as an alternative to metadata annotations to specify the transaction attributes or as a means to supplement or override metadata annotations for transaction attributes. If a transaction attribute value is not specified in the deployment descriptor, it is assumed that the transaction attribute specified in annotations applies, or—in the case that no annotation has been specified—that the value is Required.

The Application Assembler is permitted to override the transaction attribute values using the bean's deployment descriptor. The Deployer is also permitted to override the transaction attribute values at deployment time. Caution should be exercised when overriding the transaction attributes of an application, as the transactional structure of an application is typically intrinsic to the semantics of the application.

Enterprise Beans defines the following values for the TransactionAttribute metadata annotation:

- MANDATORY
- REQUIRED
- REQUIRES_NEW
- SUPPORTS
- NOT_SUPPORTED
- NEVER

The deployment descriptor values that correspond to these annotation values are the following:

- Mandatory
- Required
- RequiresNew
- Supports
- NotSupported
- Never

In this chapter, we use the TransactionAttribute annotation values to refer to transaction attributes. As noted, however, the deployment descriptor may be used.

Refer to Container-Managed Transaction Demarcation for Business Methods for the specification of how the value of the transaction attribute affects the transaction management performed by the container.

For a message-driven bean's message listener methods (or interface), only the REQUIRED and NOT_SUPPORTED transaction attributes may be used.

For an enterprise bean's timeout callback methods, only the REQUIRED, REQUIRES_NEW and NOT_SUPPORTED transaction attributes may be used.

For a session bean's asynchronous business methods, only the REQUIRED, REQUIRES_NEW, and NOT_SUPPORTED transaction attributes may be used.

For a singleton session bean's PostConstruct and PreDestroy lifecycle callback interceptor methods, only the REQUIRED, REQUIRES_NEW, and NOT_SUPPORTED transaction attributes may be used.

For a stateful session bean's PostConstruct, PreDestroy, PrePassivate or PostActivate lifecycle callback interceptor methods, only the REQUIRES_NEW and NOT_SUPPORTED transaction attributes may be used.

If an enterprise bean implements the jakarta.ejb.SessionSynchronization interface or uses any of the session synchronization annotations, only the following values may be used for the transaction attributes of the bean's methods: REQUIRED, REQUIRES_NEW, MANDATORY.^[48]

The above restriction is necessary to ensure that the enterprise bean is invoked only in a transaction. If the bean were invoked without a transaction, the container would not be able to send the transaction synchronization calls.

8.3.7.1. Specification of Transaction Attributes with Metadata Annotations

The following rules apply for the specification of transaction attributes using Java language metadata annotations.

The TransactionAttribute annotation is used to specify a transaction attribute. The value of the

transaction attribute annotation is given by the enum TransactionAttributeType:

```
public enum TransactionAttributeType {
    MANDATORY,
    REQUIRED,
    REQUIRES_NEW,
    SUPPORTS,
    NOT_SUPPORTED,
    NEVER
}
```

The transaction attributes for the methods of a bean class may be specified on the class, the business methods of the class, or both.

Specifying the TransactionAttribute annotation on the bean class means that it applies to all applicable business interface methods of the class. If the transaction attribute type is not specified, it is assumed to be REQUIRED. The absence of a transaction attribute specification on the bean class is equivalent to the specification of TransactionAttribute(REQUIRED) on the bean class.

A transaction attribute may be specified on a method of the bean class to override the transaction attribute value explicitly or implicitly specified on the bean class.

If the bean class has superclasses, the following additional rules apply.

- A transaction attribute specified on a superclass *S* applies to the business methods defined by *S*. If a class-level transaction attribute is not specified on *S*, it is equivalent to specification of TransactionAttribute(REQUIRED) on *S*.
- A transaction attribute may be specified on a business method *M* defined by class *S* to override for method *M* the transaction attribute value explicitly or implicitly specified on the class *S*.
- If a method *M* of class *S* overrides a business method defined by a superclass of *S*, the transaction attribute of *M* is determined by the above rules as applied to class *S*.

Example:

```
@TransactionAttribute(SUPPORTS)
public class SomeClass {
    public void aMethod() {...}
    public void bMethod() {...}
    ...
}
@Stateless
public class ABean extends SomeClass implements A {
    public void aMethod() {...}
    @TransactionAttribute(REQUIRES_NEW)
    public void cMethod() {...}
    ...
}
```

Assuming aMethod, bMethod, cMethod are methods of interface A, their transaction attributes are REQUIRED, SUPPORTS, and REQUIRES_NEW respectively.

8.3.7.2. Specification of Transaction Attributes in the Deployment Descriptor

The following rules apply for the specification of transaction attributes in the deployment descriptor. (See Deployment Descriptor XML Schema for the complete syntax of the deployment descriptor.)

Note that even in the absence of the use of annotations, it is not necessary to explicitly specify transaction attributes for all of the methods listed in Specification of the Transaction Attributes for a Bean's Methods. If a transaction attribute is not specified for a method in an Enterprise Beans deployment descriptor, the transaction attribute defaults to Required.

If the deployment descriptor is used to override annotations, and transaction attributes are not specified for some methods, the values specified in annotations (whether explicit or defaulted) will apply for those methods.

Use of the container-transaction element

The container-transaction element may be used to define the transaction attributes for the following methods:

- business interface methods
- home interface methods
- component interface methods
- message-listener interface methods
- no-interface view methods
- web service endpoint methods

- singleton PostConstruct and PreDestroy methods
- stateful session bean PostConstruct, PreDestroy, PrePassivate or PostActivate methods (see limitations)
- timeout callback methods

Each container-transaction element consists of a list of one or more method elements, and the transattribute element. The container-transaction element specifies that all the listed methods are assigned the specified transaction attribute value. It is required that all the methods specified in a single container-transaction element be methods of the same enterprise bean.

The method element uses the ejb-name, method-intf, method-name, and method-params elements to denote one or more methods.

The optional method-intf element can be used to differentiate between methods with the same name and signature that are multiply defined across the business, component, and home interfaces, web service endpoint, no-interface view, singleton and stateful session bean lifecycle callbacks, and/or timeout callbacks. However, if the same method is a method of a local business interface, local component interface, or no-interface view, the same transaction attribute applies to the method for all of them. Likewise, if the same method is a method of both a remote business interface and the remote component interface, the same transaction attribute applies to the method.

There are three legal styles of composing the **method** element:

Style 1:

```
<method>
<ejb-name>EJBNAME</ejb-name>
<method-name>*</method-name>
</method>
```

This style is used to specify a default value of the transaction attribute for the following methods, if any, of the specified enterprise bean for which there is no Style 2 or Style 3 element specified:

- All methods of the business, home, or component interface
- All no-interface view methods
- All message listener methods
- Web service endpoint methods
- Singleton PostConstruct and PreDestroy methods
- All timeout callback methods

There must be at most one container-transaction element that uses the Style 1 method element for a given enterprise bean, unless the method-intf element is used with this style.

This style may be used for stateful session bean lifecycle callback methods to specify their transaction attributes if used with the method-intf element value LifecycleCallback.

Style 2:

```
<method>
    <ejb-name>EJBNAME</ejb-name>
    <method-name>METHOD</method-name>
</method>
```

This style is used for referring to a specified method of a business, home, or component interface method; no-interface view method; message listener method; web service endpoint method; singleton PostConstruct and PreDestroy methods; or timeout callback method of the specified enterprise bean. If there are multiple methods with the same overloaded name, this style refers to all the methods with the same name.

There must be at most one container-transaction element that uses the Style 2 method element for a given method name, unless the method-intf element is used with this style. If there is also a container-transaction element that uses Style 1 element for the same bean, the value specified by the Style 2 element takes precedence.

This style may be used to refer to stateful session bean PostConstruct, PreDestroy, PrePassivate or PostActivate methods to specify their transaction attributes if any of the following is true:

- There is only one method with this name in the specified enterprise bean
- All overloaded methods with this name in the specified enterprise bean are lifecycle callback methods
- The method-intf element is specified and it contains LifecycleCallback as the value

Style 3:

```
<method>
<ejb-name>EJBNAME</ejb-name>
<method-name>METHOD</method-name>
<method-params>
<method-param>PARAMETER_1</method-param>
...
<method-param>PARAMETER_N</method-param>
</method-params>
```

This style is used to refer to a single method within a set of methods with an overloaded name. If there is also a container-transaction element that uses the Style 2 element for the method name, or the Style 1 element for the bean, the value specified by the Style 3 element takes precedence.

The following is an example of the specification of the transaction attributes in the deployment descriptor. The updatePhoneNumber method of the EmployeeRecord enterprise bean is assigned the transaction attribute Mandatory; all other methods of the EmployeeRecord bean are assigned the attribute Required. All the methods of the enterprise bean AardvarkPayroll are assigned the attribute RequiresNew.

```
<ejb-jar>
    . . .
    <assembly-descriptor>
        . . .
        <container-transaction>
            <method>
                <ejb-name>EmployeeRecord</ejb-name>
                <method-name>*</method-name>
            </method>
            <trans-attribute>Required</trans-attribute>
        </container-transaction>
        <container-transaction>
            <method>
                <ejb-name>EmployeeRecord</ejb-name>
                <method-name>updatePhoneNumber</method-name>
            </method>
            <trans-attribute>Mandatory</trans-attribute>
        </container-transaction>
        <container-transaction>
            <method>
                <ejb-name>AardvarkPayroll</ejb-name>
                <method-name>*</method-name>
            </method>
            <trans-attribute>RequiresNew</trans-attribute>
        </container-transaction>
    </assembly-descriptor>
</ejb-jar>
```

8.4. Application Assembler's Responsibilities

This section describes the view and responsibilities of the Application Assembler.

There is no mechanism for an Application Assembler to affect enterprise beans with bean-managed transaction demarcation. The Application Assembler must not define transaction attributes for an enterprise bean with bean-managed transaction demarcation.

The Application Assembler can use the deployment descriptor transaction attribute mechanism described above to override or change the transaction attributes for enterprise beans using containermanaged transaction demarcation. The Application Assembler should exercise caution in the changing the transaction attributes, as the behavior specified by the transaction attributes is typically an intrinsic part of the semantics of an application.

8.5. Deployer's Responsibilities

The Deployer is permitted to override or change the values of transaction attributes at deployment time.

The Deployer should exercise caution in the changing the transaction attributes, as the behavior specified by the transaction attributes is typically an intrinsic part of the semantics of an application.

Compatibility Note: For applications written to the Enterprise Beans 2.1 specification (and earlier), the Deployer is responsible for ensuring that the methods of the deployed enterprise beans with containermanaged transaction demarcation have been assigned a transaction attribute if this has not be specified in the deployment descriptor.

8.6. Container Provider Responsibilities

This section defines the responsibilities of the Container Provider.

Every client method invocation on a session bean via the bean's business interface (and/or home and component interface), no-interface view, web service endpoint, and every invocation of a message listener method on a message-driven bean is interposed by the container, and every connection to a resource manager used by an enterprise bean is obtained via the container. This managed execution environment allows the container to affect the enterprise bean's transaction management.

This does not imply that the container must interpose on every resource manager access performed by the enterprise bean. Typically, the container interposes only on the resource manager connection factory (e.g. a JDBC data source) JNDI look up by registering the container-specific implementation of the resource manager connection factory object. The resource manager connection factory object allows the container to obtain the javax.transaction.xa.XAResource interface as described in the Jakarta Transactions specification and pass it to the transaction manager. After the set up is done, the enterprise bean communicates with the resource manager without going through the container.

8.6.1. Bean-Managed Transaction Demarcation

This subsection defines the container's responsibilities for the transaction management of enterprise beans with bean-managed transaction demarcation.

Bean-managed transaction demarcation can be used with session and message-driven beans.

The container must manage client invocations to an enterprise bean instance with bean-managed transaction demarcation as follows. When a client invokes a business method via one of the enterprise bean's client views, the container suspends any transaction that may be associated with the client request. If there is a transaction associated with the instance (this would happen if a stateful session bean instance started the transaction in some previous business method), the container associates the method execution with this transaction. If there are interceptor methods associated with the bean instances, these actions are taken before the interceptor methods are invoked.

The container must make the jakarta.transaction.UserTransaction interface available to the enterprise bean's business method, message listener method, interceptor method, or timeout callback method via dependency injection into the enterprise bean class or interceptor class, through lookup via the jakarta.ejb.EJBContext interface, and in the JNDI naming context under java:comp/UserTransaction. When an instance uses the jakarta.transaction.UserTransaction interface to demarcate a transaction, the container must enlist all the resource managers used by the instance between the begin and commit—or rollback—methods with the transaction.^[49] When the instance attempts to commit the transaction, the container is responsible for the global coordination of the transaction commit.^[50]

In the case of a *stateful* session bean, it is possible that the business method or interceptor method that started a transaction completes without committing or rolling back the transaction. In such a case, the container must retain the association between the transaction and the instance across multiple client calls until the instance commits or rolls back the transaction. When the client invokes the next business method, the container must invoke the business method (and any applicable interceptor methods for the bean) in this transaction context.

If a *stateless* or *singleton* session bean instance starts a transaction in a business method or interceptor method, it must commit the transaction before the business method (or all its interceptor methods) returns. The container must detect the case in which a transaction was started, but not completed, in the business method or interceptor method for the business method, and handle it as follows:

- Log this as an application error to alert the System Administrator.
- Roll back the started transaction.
- If this a stateless session bean, discard the bean instance.^[51]
- Throw the jakarta.ejb.EJBException.^[52] If the Enterprise Beans 2.1 client view is used, the container should throw thejava.rmi.RemoteException if the client is a remote client, and the jakarta.ejb.EJBException if the client is a local client.

If a message-driven bean instance starts a transaction in a message listener method or interceptor method, it must commit the transaction before the message listener method (or all its interceptor methods) returns. The container must detect the case in which a transaction was started, but not completed, in a message listener method or interceptor method for the message listener method, and handle it as follows:

- Log this as an application error to alert the System Administrator.
- Roll back the started transaction.

• Discard the instance of the message-driven bean.

If a session bean or message-driven bean instance starts a transaction in a timeout callback method, it must commit the transaction before the timeout callback method returns. The container must detect the case in which a transaction was started, but not completed, in a timeout callback method, and handle it as follows:

- Log this as an application error to alert the System Administrator.
- Roll back the started transaction.
- If this is a stateless session bean or message-driven bean, discard the instance of the bean.

The actions performed by the container for an instance with bean-managed transaction are summarized by the following table. T1 is a transaction associated with a client request, T2 is a transaction that is currently associated with the instance (i.e. a transaction that was started but not completed by a previous business method).

Table 5. Container's Actions for Methods of Beans with Bean-Managed Transaction

Client's transaction	Transaction currently associated with instance	Transaction associated with the method
none	none	none
T1	none	none
none	Τ2	Τ2
T1	T2	Τ2

The following items describe each entry in the table:

- If the client request is not associated with a transaction and the instance is not associated with a transaction, or if the bean is a message-driven bean, the container invokes the instance with an unspecified transaction context.
- If the client request is associated with a transaction T1, and the instance is not associated with a transaction, the container suspends the client's transaction association and invokes the method with an unspecified transaction context. The container resumes the client's transaction association (T1) when the method (together with any associated interceptor methods) completes. This case can never happen for a message-driven bean or for the invocation of a web service endpoint method of a session bean.
- If the client request is not associated with a transaction and the instance is already associated with a transaction T2, the container invokes the instance with the transaction that is associated with the instance (T2). This case can never happen for a stateless session bean, singleton session bean, or a message-driven bean: it can only happen for a stateful session bean.
- If the client is associated with a transaction T1, and the instance is already associated with a transaction T2, the container suspends the client's transaction association and invokes the method with the transaction context that is associated with the instance (T2). The container resumes the

client's transaction association (T1) when the method (together with any associated interceptor methods) completes. This case can never happen for a stateless session bean, singleton session bean, or a message-driven bean: it can only happen for a stateful session bean.

The container must allow the enterprise bean instance to serially perform several transactions in a method.

When an instance attempts to start a transaction using the begin method of the jakarta.transaction.UserTransaction interface while the instance has not committed the previous transaction, the container must throw the jakarta.transaction.NotSupportedException in the begin method.

The container must throw the java.lang.IllegalStateException if an instance of a bean with beanmanaged transaction demarcation attempts to invoke the setRollbackOnly or getRollbackOnly method of the jakarta.ejb.EJBContext interface.

8.6.2. Container-Managed Transaction Demarcation for Session Beans

The container is responsible for providing the transaction demarcation for the session beans declared with container-managed transaction demarcation. For these enterprise beans, the container must demarcate transactions as specified by the transaction attribute values specified using metadata annotations in the bean class or specified in the deployment descriptor.

8.6.2.1. Session Synchronization Callbacks

If a session bean class implements the jakarta.ejb.SessionSynchronization interface or uses the session synchronization annotations, the container must invoke the afterBegin, beforeCompletion, and afterCompletion callbacks on the instance as part of the transaction commit protocol. If a stateful session bean's PostConstruct, PreDestroy, PrePassivate or PostActivate lifecycle callback interceptor methods are invoked in the scope of a transaction, session synchronization callbacks for such transactions are not called on the bean instance.

The container invokes the afterBegin method on an instance before it invokes the first business method in a transaction.

The container invokes the beforeCompletion method to give the enterprise bean instance the last chance to cause the transaction to rollback. The instance may cause the transaction to roll back by invoking the EJBContext.setRollbackOnly method.

The container invokes the afterCompletion(boolean committed) method after the completion of the transaction commit protocol to notify the enterprise bean instance of the transaction outcome.

8.6.3. Container-Managed Transaction Demarcation for Business Methods

The following subsections define the responsibilities of the container for managing the invocation of an enterprise bean business method when the method is invoked via the enterprise bean's business interface (and/or home or component interface), no-interface view, or web service endpoint. The container's responsibilities depend on the value of the transaction attribute.

8.6.3.1. NOT_SUPPORTED

The container invokes an enterprise bean method whose transaction attribute is set to the NOT_SUPPORTED value with an unspecified transaction context.

If a client calls with a transaction context, the container suspends the association of the transaction context with the current thread before invoking the enterprise bean's business method. The container resumes the suspended association when the business method has completed. The suspended transaction context of the client is not passed to the resource managers or other enterprise bean objects that are invoked from the business method.

If the business method invokes other enterprise beans, the container passes no transaction context with the invocation.

Refer to Handling of Methods that Run with "an unspecified transaction context" for more details of how the container can implement this case.

8.6.3.2. **REQUIRED**

The container must invoke an enterprise bean method whose transaction attribute is set to the REQUIRED value with a valid transaction context.

If a client invokes the enterprise bean's method while the client is associated with a transaction context, the container invokes the enterprise bean's method in the client's transaction context, unless the method is an asynchronous method. The client's transaction context does not propagate with an asynchronous method invocation. The semantics of the REQUIRED transaction attribute for an asynchronous method are the same as REQUIRES_NEW.

If the client invokes the enterprise bean's method while the client is not associated with a transaction context, the container automatically starts a new transaction before delegating a method call to the enterprise bean business method. The container automatically enlists all the resource managers accessed by the business method with the transaction. If the business method invokes other enterprise beans, the container passes the transaction context with the invocation. The container attempts to commit the transaction when the business method has completed. The container performs the commit protocol before the method result is sent to the client.

8.6.3.3. SUPPORTS

The container invokes an enterprise bean method whose transaction attribute is set to SUPPORTS as follows.

- If the client calls with a transaction context, the container performs the same steps as described in the REQUIRED case.
- If the client calls without a transaction context, the container performs the same steps as described

in the NOT_SUPPORTED case.

The SUPPORTS transaction attribute must be used with caution. This is because of the different transactional semantics provided by the two possible modes of execution. Only the enterprise beans that will execute correctly in both modes should use the SUPPORTS transaction attribute.

8.6.3.4. REQUIRES_NEW

The container must invoke an enterprise bean method whose transaction attribute is set to REQUIRES_NEW with a new transaction context.

If the client invokes the enterprise bean's method while the client is not associated with a transaction context, the container automatically starts a new transaction before delegating a method call to the enterprise bean business method. The container automatically enlists all the resource managers accessed by the business method with the transaction. If the business method invokes other enterprise beans, the container passes the transaction context with the invocation. The container attempts to commit the transaction when the business method has completed. The container performs the commit protocol before the method result is sent to the client.

If a client calls with a transaction context, the container suspends the association of the transaction context with the current thread before starting the new transaction and invoking the business method. The container resumes the suspended transaction association after the business method and the new transaction have been completed.

8.6.3.5. MANDATORY

The container must invoke an enterprise bean method whose transaction attribute is set to MANDATORY in a client's transaction context. The client is required to call with a transaction context.

- If the client calls with a transaction context, the container performs the same steps as described in the REQUIRED case.
- If the client calls without a transaction context, the container throws the jakarta.ejb.EJBTransactionRequiredException.^[53] If the Enterprise Beans 2.1 client view is used, the container throws the jakarta.transaction.TransactionRequiredException exception if the client is a remote client, and the jakarta.ejb.TransactionRequiredLocalException if the client is a local client.

8.6.3.6. NEVER

The container invokes an enterprise bean method whose transaction attribute is set to NEVER without a transaction context defined by the Enterprise Beans specification. The client is required to call without a transaction context.

• If the client calls with a transaction context, the container throws the jakarta.ejb.EJBException.^[54] If the Enterprise Beans 2.1 client view is used, the container throws the java.rmi.RemoteException exception if the client is a remote client, and the jakarta.ejb.EJBException if the client is a local client.

• If the client calls without a transaction context, the container performs the same steps as described in the NOT_SUPPORTED case.

8.6.3.7. Transaction Attribute Summary

The following table provides a summary of the transaction context that the container passes to the business method and resource managers used by the business method, as a function of the transaction attribute and the client's transaction context. T1 is a transaction passed with the client request, while T2 is a transaction initiated by the container.

Transaction attribute	Client's transaction	Transaction associated with business method	Transaction associated with resource managers
NOT_SUPPORTED	none	none	none
	T1	none	none
REQUIRED	none	T2	T2
	T1	T1 Note A	T1
SUPPORTS	none	none	none
	T1	T1	T1
REQUIRES_NEW	none	T2	T2
	T1	T2	T2
MANDATORY	none	error	N/A
	T1	T1	T1
NEVER	none	none	none
	T1	error	N/A

Notes:

[A] T2 if the method is an asynchronous method.

If the enterprise bean's business method invokes other enterprise beans via their business interfaces or home and component interfaces, the transaction indicated in the column "Transaction associated with business method" will be passed as part of the client context to the target enterprise bean.

See Handling of Methods that Run with "an unspecified transaction context" for how the container handles the "none" case in Transaction Attribute Summary.

8.6.3.8. Handling of setRollbackOnly Method

The container must handle the EJBContext.setRollbackOnly method invoked from a business method executing with the REQUIRED, REQUIRES_NEW, or MANDATORY transaction attribute as follows:

- The container must ensure that the transaction will never commit. Typically, the container instructs the transaction manager to mark the transaction for rollback.
- If the container initiated the transaction immediately before dispatching the business method to the instance (as opposed to the transaction being inherited from the caller), the container must note that the instance has invoked the setRollbackOnly method. When the business method invocation completes, the container must roll back rather than commit the transaction. If the business method has returned normally or with an application exception, the container must pass the method result or the application exception to the client after the container performed the rollback.
- The container must throw the java.lang.IllegalStateException if the EJBContext.setRollbackOnly method is invoked from a business method executing with the SUPPORTS, NOT_SUPPORTED, or NEVER transaction attribute.

8.6.3.9. Handling of getRollbackOnly Method

The container must handle the EJBContext.getRollbackOnly method invoked from a business method executing with the REQUIRED, REQUIRES_NEW, or MANDATORY transaction attribute.

The container must throw the java.lang.IllegalStateException if the EJBContext.getRollbackOnly method is invoked from a business method executing with the SUPPORTS, NOT_SUPPORTED, or NEVER transaction attribute.

8.6.3.10. Handling of getUserTransaction Method

If an instance of an enterprise bean with container-managed transaction demarcation attempts to invoke the getUserTransaction method of the EJBContext interface, the container must throw the java.lang.IllegalStateException.

8.6.3.11. Timing of Return Value Marshalling with Regard to Transaction Boundaries

When demarcating a container-managed transaction for a business method invocation through a remote view or web service view, the container must complete the commit protocol before marshalling the return value.

8.6.4. Container-Managed Transaction Demarcation for Message-Driven Beans

The container is responsible for providing the transaction demarcation for the message-driven beans that the Bean Provider declared as with container-managed transaction demarcation. For these enterprise beans, the container must demarcate transactions as specified by annotations on the bean class or in the deployment descriptor. (See Deployment Descriptor for more information about the deployment descriptor.)

8.6.5. Container-Managed Transaction Demarcation for Message Listener Methods

The following subsections define the responsibilities of the container for managing the invocation of a message-driven bean's message listener method. The container's responsibilities depend on the value of the transaction attribute.

Only the NOT_SUPPORTED and REQUIRED transaction attributes may be used for message-driven bean message listener methods. The use of the other transaction attributes is not meaningful for message-driven bean message listener methods because there is no pre-existing client transaction context (REQUIRES_NEW, SUPPORTS) and no client to handle exceptions (MANDATORY, NEVER).

8.6.5.1. NOT_SUPPORTED

The container invokes a message-driven bean message listener method whose transaction attribute is set to NOT_SUPPORTED with an unspecified transaction context.

If the message listener method invokes other enterprise beans, the container passes no transaction context with the invocation.

8.6.5.2. **REQUIRED**

The container must invoke a message-driven bean message listener method whose transaction attribute is set to **REQUIRED** with a valid transaction context. The resource managers accessed by the message listener method within the transaction are enlisted with the transaction. If the message listener method invokes other enterprise beans, the container passes the transaction context with the invocation. The container attempts to commit the transaction when the message listener method has completed.

Messaging systems may differ in quality of service with regard to reliability and transactionality of the dequeuing of messages.

The requirement for Jakarta Messaging are as follows:

A transaction must be started before the dequeuing of the Jakarta Messaging message and, hence, before the invocation of the message-driven bean's onMessage method. The resource manager associated with the arriving message is enlisted with the transaction as well as all the resource managers accessed by the onMessage method within the transaction. If the onMessage method invokes other enterprise beans, the container passes the transaction context with the invocation. The transaction is committed when the onMessage method has completed. If the onMessage method does not successfully complete or the transaction is rolled back, message redelivery semantics apply.

8.6.5.3. Handling of setRollbackOnly Method

The container must handle the EJBContext.setRollbackOnly method invoked from a message listener method executing with the REQUIRED transaction attribute as follows:

- The container must ensure that the transaction will never commit. Typically, the container instructs the transaction manager to mark the transaction for rollback.
- The container must note that the instance has invoked the setRollbackOnly method. When the method invocation completes, the container must roll back rather than commit the transaction.

The container must throw and log the java.lang.IllegalStateException if the EJBContext.setRollbackOnly method is invoked from a message listener method executing with the NotSupported transaction attribute

8.6.5.4. Handling of getRollbackOnly Method

The container must handle the EJBContext.getRollbackOnly() method invoked from a message listener method executing with the REQUIRED transaction attribute.

The container must throw and log the java.lang.IllegalStateException if the EJBContext.getRollbackOnly method is invoked from a message listener method executing with the NOT_SUPPORTED transaction attribute.

8.6.5.5. Handling of getUserTransaction Method

If an instance of a message-driven bean with container-managed transaction demarcation attempts to invoke the getUserTransaction method of the EJBContext interface, the container must throw and log the java.lang.IllegalStateException.

8.6.6. Local Transaction Optimization

The container may use a local transaction optimization for enterprise beans whose metadata annotations or deployment descriptor indicates that connections to a resource manager are shareable (see Declaration of Resource Manager Connection Factory References in Deployment Descriptor). The container manages the use of the local transaction optimization transparently to the application.

The container may use the optimization for transactions initiated by the container for a bean with container-managed transaction demarcation and for transactions initiated by a bean with beanmanaged transaction demarcation with the UserTransaction interface. The container cannot apply the optimization for transactions imported from a different container.

The use of local transaction optimization approach is discussed in [18] and [16].

8.6.7. Handling of Methods that Run with "an unspecified transaction context"

The term "an unspecified transaction context" is used in the Enterprise Beans specification to refer to the cases in which the Enterprise Beans architecture does not fully define the transaction semantics of

an enterprise bean method execution.

This includes the following cases:

- The execution of a method of an enterprise bean with container-managed transaction demarcation for which the value of the transaction attribute is NOT_SUPPORTED, NEVER, or SUPPORTS.
- The execution of a PostConstruct or PreDestroy callback method of a stateless session bean with container-managed transaction demarcation.^[55]
- The execution of a PostConstruct or PreDestroy callback method of a message-driven bean with container-managed transaction demarcation.^[56]

The Enterprise Beans specification does not prescribe how the container should manage the execution of a method with an unspecified transaction context—the transaction semantics are left to the container implementation. Some techniques for how the container may choose to implement the execution of a method with an unspecified transaction context are as follows (the list is not inclusive of all possible strategies):

- The container may execute the method and access the underlying resource managers without a transaction context.
- The container may treat each call of an instance to a resource manager as a single transaction (e.g. the container may set the auto-commit option on a JDBC connection).
- The container may merge multiple calls of an instance to a resource manager into a single transaction.
- The container may merge multiple calls of an instance to multiple resource managers into a single transaction.
- If an instance invokes methods on other enterprise beans, and the invoked methods are also designated to run with an unspecified transaction context, the container may merge the resource manager calls from the multiple instances into a single transaction.
- Any combination of the above.

Since the enterprise bean does not know which technique the container implements, the enterprise bean must be written conservatively not to rely on any particular container behavior.

A failure that occurs in the middle of the execution of a method that runs with an unspecified transaction context may leave the resource managers accessed from the method in an unpredictable state. The Enterprise Beans architecture does not define how the application should recover the resource managers' state after such a failure.

8.7. Access from Multiple Clients in the Same Transaction Context

This section describes a more complex distributed transaction scenario, and specifies the container's

behavior required for this scenario.

8.7.1. Transaction "Diamond" Scenario with an Entity Object

An entity object ^[57] may be accessed by multiple clients in the same transaction. For example, program A may start a transaction, call program B and program C in the transaction context, and then commit the transaction. If programs B and C access the same entity object, the topology of the transaction creates a diamond.

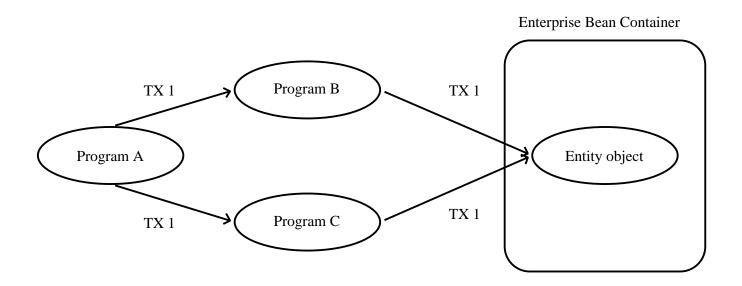


Figure 16. Transaction Diamond Scenario with Entity Object

An example (not realistic in practice) is a client program that tries to perform two purchases at two different stores within the same transaction. At each store, the program that is processing the client's purchase request debits the client's bank account.

It is difficult to implement an Enterprise Beans server that handles the case in which programs B and C access an entity object through different network paths. This case is challenging because many Enterprise Beans servers implement the Enterprise Beans container as a collection of multiple processes, running on the same or multiple machines. Each client is typically connected to a single process. If clients B and C connect to different Enterprise Beans container processes, and both B and C need to access the same entity object in the same transaction, the issue is how the container can make it possible for B and C to see a consistent state of the entity object within the same transaction.^[58]

The above example illustrates a simple diamond. We use the term diamond to refer to any distributed transaction scenario in which an entity object is accessed in the same transaction through multiple network paths.

Note that in the diamond scenario the clients B and C access the entity object serially. Concurrent access to an entity object in the same transaction context would be considered an application programming error, and it would be handled in a container-specific way.

Note that the issue of handling diamonds is not unique to the Enterprise Beans architecture. This issue exists in all distributed transaction processing systems.

The following subsections define the responsibilities of the Enterprise Beans Roles when handling distributed transaction topologies that may lead to a diamond involving an entity object.

8.7.2. Container Provider's Responsibilities

This subsection specifies the Enterprise Beans container's responsibilities with respect to the diamond case involving an entity object.^[57]

The Enterprise Beans specification requires that the container provide support for local diamonds. In a local diamond, components A, B, C, and D are deployed in the same Enterprise Beans container.

The Enterprise Beans specification does not require an Enterprise Beans container to support distributed diamonds. In a distributed diamond, a target entity object is accessed from multiple clients in the same transaction through multiple network paths, and the clients (programs B and C) are not enterprise beans deployed in the same Enterprise Beans container as the target entity object.

If the Container Provider chooses not to support distributed diamonds, and if the container can detect that a client invocation would lead to a diamond, the container should throw the jakarta.ejb.EJBException (or java.rmi.RemoteException if the Enterprise Beans 2.1 remote client view is used).

8.7.3. Bean Provider's Responsibilities

This subsection specifies the Bean Provider's responsibilities with respect to the diamond case involving an entity object.^[57]

The diamond case is transparent to the Bean Provider—the Bean Provider does not have to code the enterprise bean differently for the bean to participate in a diamond. Any solution to the diamond problem implemented by the container is transparent to the bean and does not change the semantics of the bean.

8.7.4. Application Assembler and Deployer's Responsibilities

This subsection specifies the Application Assembler and Deployer's responsibilities with respect to the diamond case involving an entity object.^[57]

The Application Assembler and Deployer should be aware that distributed diamonds might occur. In general, the Application Assembler should try to avoid creating unnecessary distributed diamonds.

If a distributed diamond is necessary, the Deployer should advise the container (using a containerspecific API) that an entity objects of the entity bean may be involved in distributed diamond scenarios.

8.7.5. Transaction Diamonds involving Session Objects

While it is illegal for two clients to access the same session object, it is possible for applications that use session beans to encounter the diamond case. For example, program A starts a transaction and then invokes two different session objects.

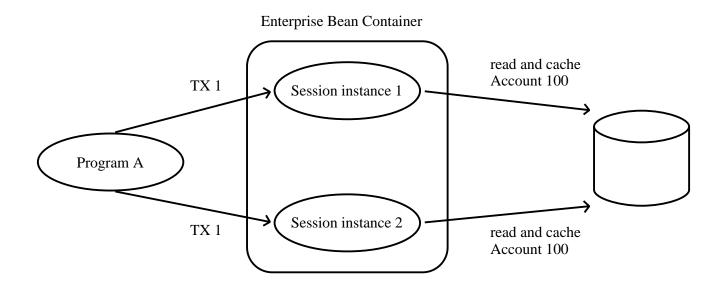


Figure 17. Transaction Diamond Scenario with a Session Bean

If the session bean instances cache the same data item (e.g. the current balance of Account 100) across method invocations in the same transaction, most likely the program is going to produce incorrect results.

The problem may exist regardless of whether the two session objects are the same or different session beans. The problem may exist (and may be harder to discover) if there are intermediate objects between the transaction initiator and the session objects that cache the data.

There are no requirements for the Container Provider because it is impossible for the container to detect this problem.

The Bean Provider and Application Assembler must avoid creating applications that would result in inconsistent caching of data in the same transaction by multiple session objects.

[41] Note that environment entries other than resources are specified with the Resource annotation and/or resource-ref deployment descriptor element as well.

[42] In this chapter we use the TransactionAttribute annotation values to refer to transaction attributes. The deployment descriptor may be used as an overriding mechanism or an alternative to the use of annotations.

[43] The use of the term "container" here encompasses both the container and the messaging provider. When the contracts outlined in [16] are used, it may be the messaging provider that starts the transaction.

[44] This restriction may be removed in a future release of this specification.

[45] However, use of Jakarta Persistence EntityTransaction interface is supported. See [3] for a discussion of resources used in Jakarta Persistence that may be "unaware" of the presence of Jakarta Transactions, and a description of the EntityTransaction interface and its use.

[46] Note that the Bean Provider must use the pre-passivate callback method here to close the connections and set the instance variables for the connection to null.

[47] REQUIRED is the default transaction attribute value for container managed transaction demarcation. The explicit specification of the transaction attribute is therefore not required in this example.

[48] If a stateful session bean's PostConstruct, PreDestroy, PrePassivate or PostActivate lifecycle callback interceptor methods are invoked in the scope of a transaction, SessionSynchronization callbacks for such transactions are not called on the bean instance.

[49] However, use of Jakarta Persistence EntityTransaction interface is supported. See [3] for a discussion of resources used in Jakarta Persistence that may be "unaware" of the presence of Jakarta Transactions, and a description of the EntityTransaction interface and its use.

[50] The container typically relies on a transaction manager that is part of the Enterprise Beans server to perform the two-phase commit across all the enlisted resource managers. If only a single resource manager is involved in the transaction and the deployment descriptor indicates that connection sharing may be used, the container may use the local transaction optimization. See [18] and [16] for further discussion.

[51] Note that if the bean is a singleton session bean, the instance must not be discarded unless the exception occurred in an AroundConstruct, PostConstruct or PreDestroy lifecycle interceptor method.

[52] If the business interface is a remote business interface that extends java.rmi.Remote, the java.rmi.RemoteException is thrown to the client instead.

[53] If the business interface is a remote business interface that extends java.rmi.Remote, the jakarta.transaction.TransactionRequiredException is thrown to the client instead.

[54] If the business interface is a remote business interface that extends java.rmi.Remote, the java.rmi.RemoteException is thrown to the client instead.

[55] See Session Bean Component Contract.

[56] See Message-Driven Bean Component Contract.

[57] Component contract and client view of entity beans are described in the Enterprise Beans Optional Features document [2].

[58] This diamond problem applies only to the case when B and C are in the same transaction.

Chapter 9. Exception Handling

9.1. Overview and Concepts

9.1.1. Application Exceptions

An *application exception* is an exception defined by the Bean Provider as part of the business logic of an application. *Application exceptions* are distinguished from *system exceptions* in this specification.

Enterprise bean business methods use application exceptions to inform the client of abnormal application-level conditions, such as unacceptable values of the input arguments to a business method. A client can typically recover from an application exception. Application exceptions are not intended for reporting system-level problems.

For example, the Account enterprise bean may throw an application exception to report that a debit operation cannot be performed because of an insufficient balance. The Account bean should not use an application exception to report, for example, the failure to obtain a database connection.

An application exception may be defined in the throws clause of a method of an enterprise bean's business interface, no-interface view, home interface, component interface, or web service endpoint, or of a message listener method.

An application exception class can either be a subclass (direct or indirect) of java.lang.Exception (i.e., a "checked exception"), or a subclass of the java.lang.RuntimeException (an "unchecked exception"). An application exception may not be a subclass of the java.rmi.RemoteException. The java.rmi.RemoteException and its subclasses are reserved for system exceptions.

The jakarta.ejb.CreateException and jakarta.ejb.RemoveException and subclasses thereof are considered to be application exceptions. These exceptions are used as standard application exceptions to report errors to the client from the create and remove methods of the EJBHome and/or EJBLocalHome interfaces of components written to the Enterprise Beans 2.1 client view. These exceptions are covered by the rules on application exceptions that are defined in this chapter.

9.1.2. Goals for Exception Handling

The Enterprise Beans specification for exception handling is designed to meet these high-level goals:

- An application exception thrown by an enterprise bean instance should be reported to the client precisely (i.e., the client gets the same exception).^[59]
- An application exception thrown by an enterprise bean instance should not automatically cause a client's transaction to be marked for rollback unless the application exception was defined to cause transaction rollback. The client should typically be given a chance to recover from an application exception.
- An unexpected exception that may have left the instance's state variables and/or underlying

persistent data in an inconsistent state can be handled safely.

9.2. Bean Provider's Responsibilities

This section describes the view and responsibilities of the Bean Provider with respect to exception handling.

9.2.1. Application Exceptions

The Bean Provider defines application exceptions. Application exception that is a checked exception is defined as such by being listed in the throws clause of a method on the bean's business interface, no-interface view, home interface, component interface, or web service endpoint. An application exception that is an unchecked exception is defined as an application exception by annotating it with the ApplicationException metadata annotation, or denoting it in the deployment descriptor with the application-exception element.

Because application exceptions are intended to be handled by the client, and not by the System Administrator, they should be used only for reporting business logic exceptions, not for reporting system level problems.

Certain messaging types may define application exceptions in their message listener interfaces. The resource adapter in use for the particular messaging type determines how the exception is processed. See [16].

The Bean Provider is responsible for throwing the appropriate application exception from the business method to report a business logic exception to the client.

An application exception does not automatically result in marking the transaction for rollback unless the ApplicationException annotation is applied to the exception class and is specified with the rollback element value true or the application-exception deployment descriptor element for the exception specifies the rollback element as true.^[60] The rollback subelement of the application-exception deployment descriptor element may be explicitly specified to override the rollback value specified or defaulted by the ApplicationException annotation.

The Bean Provider must do one of the following to ensure data integrity before throwing an application exception from an enterprise bean instance:

- Ensure that the instance is in a state such that a client's attempt to continue and/or commit the transaction does not result in loss of data integrity. For example, the instance throws an application exception indicating that the value of an input parameter was invalid before the instance performed any database updates.
- If the application exception is not specified to cause transaction rollback, mark the transaction for rollback using the EJBContext.setRollbackOnly method before throwing the application exception. Marking the transaction for rollback will ensure that the transaction can never commit.

The Bean Provider is also responsible for using the standard Enterprise Beans application exceptions (jakarta.ejb.CreateException, jakarta.ejb.RemoveException, jakarta.ejb.FinderException, and subclasses thereof) for beans written to the Enterprise Beans 2.1 and earlier client view as described in Standard Application Exceptions for Entities in Container-Managed Persistence and Standard Application Exceptions for Entities in Bean-Managed Persistence.

Bean Providers may define subclasses of the standard Enterprise Beans application exceptions and throw instances of the subclasses in the enterprise bean methods. A subclass will typically provide more information to the client that catches the exception.

By default, designating an unchecked exception as an application exception also applies to subclasses of that exception. This inheritance behavior can be disabled by setting the inherited element of the ApplicationException annotation to false or by setting the inherited element of the application-exception deployment descriptor element to false.

Example:

```
@ApplicationException(rollback=true)
public class ExceptionA extends RuntimeException { ... }
public class ExceptionB extends ExceptionA { ... }
@ApplicationException(inherited=false, rollback=false)
public class ExceptionC extends ExceptionB { ... }
public class ExceptionD extends ExceptionC { ... }
```

ExceptionA is an application exception that causes the transaction to be marked for rollback.

ExceptionB is an application exception that causes the transaction to be marked for rollback.

ExceptionC is an application exception that does *not* cause the transaction to be marked for rollback.

ExceptionD is not an application exception.

9.2.2. System Exceptions

A system exception is an exception that is a java.rmi.RemoteException (or one of its subclasses) or a RuntimeException that is not an application exception.

This subsection describes how the Bean Provider should handle various system-level exceptions and errors that an enterprise bean instance may encounter during the execution of a session bean business method, a message-driven bean message listener method, an interceptor method, or a callback method (e.g. ejbLoad).

An enterprise bean business method, message listener method, business method interceptor method,

or lifecycle callback interceptor method may encounter various exceptions or errors that prevent the method from successfully completing. Typically, this happens because the exception or error is unexpected, or the exception is expected but the Bean Provider does not know how to recover from it. Examples of such exceptions and errors are: failure to obtain a database connection, JNDI exceptions, unexpected RemoteException from invocation of other enterprise beans,^[61] unexpected RuntimeException, JVM errors, and so on.

If the enterprise bean method encounters a system-level exception or error that does not allow the method to successfully complete, the method should throw a suitable non-application exception that is compatible with the method's throws clause. While the Enterprise Beans specification does not prescribe the exact usage of the exception, it encourages the Bean Provider to follow these guidelines:

- If the bean method encounters a system exception or error, it should simply propagate the error from the bean method to the container (i.e., the bean method does not have to catch the exception).
- If the bean method performs an operation that results in a checked exception ^[62] that the bean method cannot recover, the bean method should throw the jakarta.ejb.EJBException that wraps the original exception.
- Any other unexpected error conditions should be reported using the jakarta.ejb.EJBException.

Note that the jakarta.ejb.EJBException is a subclass of the java.lang.RuntimeException, and therefore it does not have to be listed in the throws clauses of the business methods.

The container catches a non-application exception; logs it (which can result in alerting the System Administrator); and, unless the bean is a message-driven bean, throws the jakarta.ejb.EJBException^[63] or, if the web service client view is used, the java.rmi.RemoteException. If the Enterprise Beans 2.1 client view is used, the container throws the java.rmi.RemoteException (or subclass thereof) to the client if the client is a remote client, or throws the jakarta.ejb.EJBException (or subclass thereof) to the client if the client is a local client. In the case of a message-driven bean, the container logs the exception and then throws a jakarta.ejb.EJBException that wraps the original exception to the resource adapter. (See [16]).

The exception that is seen by the client is described in Container Provider Responsibilities. It is determined both by the exception that is thrown by the container and/or bean and the client view.

The Bean Provider can rely on the container to perform the following tasks when catching a non-application exception:

- The transaction in which the bean method participated will be rolled back.
- Unless the bean is a singleton session bean, no other method will be invoked on an instance that threw a non-application exception.

This means that unless the bean is a singleton session bean, the Bean Provider does not have to perform any cleanup actions before throwing a non-application exception. It is the container that is responsible for the cleanup.

9.3. Container Provider Responsibilities

This section describes the responsibilities of the Container Provider for handling exceptions. The Enterprise Beans architecture specifies the container's behavior for the following exceptions:

- Exceptions from the business methods of session beans, including session bean business method interceptor methods.
- Exceptions from message-driven bean message listener methods and business method interceptor methods.
- Exceptions from timeout callback methods.
- Exceptions from other container-invoked callbacks on the enterprise bean.
- Exceptions from management of container-managed transaction demarcation.

9.3.1. Exceptions from a Session Bean's Business Interface Methods and No-Interface View Methods

Handling of Exceptions Thrown by a Business Interface Method or No-interface View Method of a Bean with Container-Managed Transaction Demarcation specifies how the container must handle the exceptions thrown by the methods of the business interface and no-interface view for beans with container-managed transaction demarcation, including the exceptions thrown by business method interceptor methods. The table specifies the container's action as a function of the condition under which the business method executes and the exception thrown by the method. The table also illustrates the exception that the client will receive and how the client can recover from the exception. (Client's View of Exceptions describes the client's view of exceptions in detail.) The notation "AppException" denotes an application exception.

Table 7. Handling of Exceptions Thrown by a Business Interface Method or No-interface View Method of a Bean with Container-Managed Transaction Demarcation

Method condition	Method exception	Container's action	Client's view
	AppException	Re-throw AppException.	Receives AppException.
Bean method runs in the context of the caller's transaction Note A. This case may happen		Mark the transaction for rollback if the application exception is specified as causing rollback.	Can attempt to continue computation in the transaction, and eventually commit the transaction unless the application exception is specified as causing rollback (the commit would also fail if the instance called setRollbackOnly).
with Required, Mandatory, and Supports attributes.	all other exceptions and errors	Log the exception or error Note B. Mark the transaction for rollback.	Receives jakarta.ejb.EJBTransact ionRolledbackException Continuing transaction is fruitless.
		Discard instance Note C. Throw jakarta.ejb.EJBTransact	15 11 010255.
		ionRolledbackException to client. Note D	

Method condition	Method exception	Container's action	Client's view
Method condition Bean method runs in the context of a transaction that the container started immediately before dispatching the	Method exception AppException	 If the instance called setRollbackOnly(), then rollback the transaction, and re-throw AppException. If the application exception is specified as causing rollback, then rollback the transaction and then re-throw AppException. Otherwise, attempt to 	Client's view Receives AppException. If the client executes in a transaction, the client's transaction is not marked for rollback and client can continue its work.
business method. This case may happen		commit the transaction, and then re-throw AppException.	
with Required and RequiresNew attributes.	all other exceptions	Log the exception or error.	Receives EJBException.
		Rollback the container- started transaction.	If the client executes in a transaction, the client's transaction may or may not be marked
		Discard instance.	for rollback.
		Throw EJBException to client. Note E	

Method condition	Method exception	Container's action	Client's view
	AppException	Re-throw AppException.	Receives AppException.
Bean method runs with an unspecified transaction context. This case may happen			If the client executes in a transaction, the client's transaction is not marked for rollback, and client can continue its work.
with the NotSupported, Never, and Supports	all other exceptions	Log the exception or error.	Receives EJBException.
attributes.		Discard instance.	If the client executes in a transaction, the client's transaction may
		Throw EJBException to client. Note F	or may not be marked for rollback.

[A] The caller can be another enterprise bean or an arbitrary client program.

[B] *Log the exception or error* means that the container logs the exception or error so that the System Administrator is alerted of the problem.

[C] *Discard instance* means that the container must not invoke any business methods or container callbacks on the instance. Discarding does not apply if the bean is a singleton session bean.

[D] If the business interface is a remote business interface that extends java.rmi.Remote, the jakarta.transaction.TransactionRolledbackException is thrown to the client, which will receive this exception.

[E] If the business interface is a remote business interface that extends java.rmi.Remote, the java.rmi.RemoteException is thrown to the client, which will receive this exception.

[F] If the business interface is a remote business interface that extends java.rmi.Remote, the java.rmi.RemoteException is thrown to the client, which will receive this exception.

Handling of Exceptions Thrown by a Business Interface Method or No-Interface View Method of a Session Bean with Bean-Managed Transaction Demarcation specifies how the container must handle the exceptions thrown by the methods of the business interface or no-interface view for beans with bean-managed transaction demarcation, including the exceptions thrown by business method interceptor methods. The table specifies the container's action as a function of the condition under which the business interface method executes and the exception thrown by the method. The table also illustrates the exception that the client will receive and how the client can recover from the exception. (Client's View of Exceptions describes the client's view of exceptions in detail.)

Table 8. Handling of Exceptions Thrown by a Business Interface Method or No-Interface View Method of a Session Bean with Bean-Managed Transaction Demarcation

Bean method condition	Bean method exception	Container action	Client receives
	AppException	Re-throw AppException	Receives AppException.
Bean is a stateful, stateless, or singleton session bean.	all other exceptions	Log the exception or error. Rollback a transaction that has been started, but not yet completed, by the instance. Discard instance. Note A Throw EJBException to client. Note B	Receives EJBException.

[A] Discarding does not apply if the bean is a singleton session bean.

[B] If the business interface is a remote business interface that extends java.rmi.Remote, the java.rmi.RemoteException is thrown to the client, which will receive this exception.

9.3.2. Exceptions from Method Invoked via Session Bean's 2.1 Client View or through Web Service Client View

Business methods in this context are considered to be the methods defined in the enterprise bean's home interface, component interface, or web service endpoint (including superinterfaces of these); and the following session bean methods: ejbCreate<METHOD>, ejbRemove, and ejbHome<METHOD> methods.

Handling of Exceptions Thrown by Methods of Web Service Client View or Enterprise Beans 2.1 Client View of a Bean with Container-Managed Transaction Demarcation specifies how the container must handle the exceptions thrown by the business methods for beans with container-managed transaction demarcation, including the exceptions thrown by business method interceptor methods. The table specifies the container's action as a function of the condition under which the business method executes and the exception thrown by the business method. The table also illustrates the exception that the client will receive and how the client can recover from the exception. (Client's View of Exceptions describes the client's view of exceptions in detail.) The notation "AppException" denotes an application exception.

Table 9. Handling of Exceptions Thrown by Methods of Web Service Client View or Enterprise Beans 2.1 Client View of a Bean with Container-Managed Transaction Demarcation

Method condition	Method exception	Container's action	Client's view
	AppException	Re-throw AppException	Receives AppException.
Bean method runs in the context of the caller's		Mark the transaction for rollback if the application exception is specified as causing rollback.	Can attempt to continue computation in the transaction, and eventually commit the transaction unless the application exception is specified as causing rollback (the commit would also fail if the instance called setRollbackOnly).
transaction Note A. This case may happen with Required, Mandatory, and Supports attributes.	all other exceptions and errors	Log the exception or error Note B. Mark the transaction for rollback. Discard instance Note C.	Receives jakarta.transaction.TransactionRolledbackException or jakarta.ejb.Transaction RolledbackLocalException
		Throw jakarta.transaction.Tra nsactionRolledbackExcep tion to remote client; throw jakarta.ejb.Transaction RolledbackLocalExceptio n to local client.	Continuing transaction is fruitless.

Method condition	Method exception	Container's action	Client's view
Bean method runs in the context of a transaction that the container started immediately before dispatching the business method.	AppException	 If the instance called setRollbackOnly(), then rollback the transaction, and re-throw AppException. If the application exception is specified as causing rollback, then rollback the transaction and then re-throw AppException. Otherwise, attempt to commit the transaction, and then re-throw AppException. 	Receives AppException. If the client executes in a transaction, the client's transaction is not marked for rollback and client can continue its work.
This case may happen with Required and RequiresNew attributes.	all other exceptions	Log the exception or error. Rollback the container- started transaction. Discard instance. Throw RemoteException to remote or web service client Note D; throw EJBException to local client.	Receives RemoteException or EJBException. If the client executes in a transaction, the client's transaction may or may not be marked for rollback.

Method condition	Method exception	Container's action	Client's view
Bean method runs with an unspecified	AppException	Re-throw AppException.	Receives AppException. If the client executes in a transaction, the client's transaction is not marked for rollback, and client can continue its work.
transaction context. This case may happen with the NotSupported, Never, and Supports attributes.	all other exceptions	Log the exception or error. Discard instance. Throw RemoteException to remote or web service client; throw EJBException to local client.	Receives RemoteException or EJBException. If the client executes in a transaction, the client's transaction may or may not be marked for rollback.

[A] The caller can be another enterprise bean or an arbitrary client program. This case is not applicable for methods of the web service endpoint.

[B] *Log the exception or error* means that the container logs the exception or error so that the System Administrator is alerted of the problem.

[C] *Discard instance* means that the container must not invoke any business methods or container callbacks on the instance. Discarding does not apply if the bean is a singleton session bean.

[D] Throw RemoteException to web service client means that the container maps the RemoteException to the appropriate SOAP fault. See [4].

Handling of Exceptions Thrown by a Enterprise Beans 2.1 Client View Business Method of a Session Bean with Bean-Managed Transaction Demarcation specifies how the container must handle the exceptions thrown by the business methods for beans with bean-managed transaction demarcation, including the exceptions thrown by business method interceptor methods. The table specifies the container's action as a function of the condition under which the business method executes and the exception thrown by the business method. The table also illustrates the exception that the client will receive and how the client can recover from the exception. (Client's View of Exceptions describes the client's view of exceptions in detail.)

Table 10. Handling of Exceptions Thrown by a Enterprise Beans 2.1 Client View Business Method of a Session Bean with Bean-Managed Transaction Demarcation

Bean method condition	Bean method exception	Container action	Client receives
	AppException	Re-throw AppException	Receives AppException.
Bean is a stateful, stateless, or singleton session bean.	all other exceptions	 Log the exception or error. Rollback a transaction that has been started, but not yet completed, by the instance. Discard instance. Note A Throw RemoteException to remote or web service client Note B; throw EJBException to local client. 	Receives RemoteException or EJBException.

[A] Discarding does not apply if the bean is a singleton session bean.

[B] Throw RemoteException to web service client means that the container maps the RemoteException to the appropriate SOAP fault. See [4].

9.3.3. Exceptions from AroundConstruct, PostConstruct and PreDestroy Lifecycle Callbacks

Handling of Exceptions Thrown by a PostConstruct or PreDestroy Method of a Stateful, Stateless, Singleton Session Bean or a Message-Driven Bean. specifies how the container must handle the exceptions that escape interceptor chain for the AroundConstruct, PostConstruct and PreDestroy methods for session and message-driven beans.

Table 11. Handling of Exceptions Thrown by a PostConstruct or PreDestroy Method of a Stateful, Stateless, Singleton Session Bean or a Message-Driven Bean.

Bean method condition	Bean method exception	Container action
Bean is a stateful, stateless or singleton session bean, or a message-driven bean	system exceptions	Log the exception or error. If the bean is a singleton or stateful session bean, rollback any container-started transaction. Discard instance.

9.3.4. Exceptions from Message-Driven Bean Message Listener Methods

This section specifies the container's handling of exceptions thrown from a message-driven bean's message listener method.

Handling of Exceptions Thrown by a Message Listener Method of a Message-Driven Bean with Container-Managed Transaction Demarcation. specifies how the container must handle the exceptions thrown by a message listener method of a message-driven bean with container-managed transaction demarcation, including the exceptions thrown by business method interceptor methods which intercept the invocation of message listener methods. The table specifies the container's action as a function of the condition under which the method executes and the exception thrown by the method.

Table 12. Handling of Exceptions Thrown by a Message Listener Method of a Message-Driven Bean with Container-Managed Transaction Demarcation.

Method condition	Method exception	Container's action
Bean method runs in the context of a transaction that the container started immediately before dispatching the method. This case happens with Required	AppException	 Mark the transaction for rollback if the application exception is specified as causing rollback. If the instance called setRollbackOnly, rollback the transaction and re-throw AppException to resource adapter. Otherwise, attempt to commit the transaction unless the application exception is specified as causing rollback and re-throw AppException to resource adapter.
attribute.	system exceptions	Log the exception or error. Note ARollback the container-started transaction.Discard instance. Note BThrow EJBException that wraps the original exception to resource adapter.
	AppException	Re-throw AppException to resource adapter.
Bean method runs with an unspecified transaction context. This case happens with the NotSupported attribute.	system exceptions	Log the exception or error. Discard instance. Throw EJBException that wraps the original exception to resource adapter

[A] *Log the exception or error* means that the container logs the exception or error so that the System Administrator is alerted of the problem.

[B] *Discard instance* means that the container must not invoke any methods on the instance.

Handling of Exceptions Thrown by a Message Listener Method of a Message-Driven Bean with Bean-Managed Transaction Demarcation. specifies how the container must handle the exceptions thrown by a message listener method of a message-driven bean with bean-managed transaction demarcation. The table specifies the container's action as a function of the condition under which the method executes and the exception thrown by the method.

Bean method condition	Bean method exception	Container action
	AppException	Re-throw AppException to resource adapter.
Bean is a message-driven bean	system exceptions	Log the exception or error. Rollback a transaction that has been started, but not yet completed, by the instance. Discard instance. Throw EJBException that wraps the original exception to resource adapter.

Table 13. Handling of Exceptions Thrown by a Message Listener Method of a Message-Driven Bean with Bean-Managed Transaction Demarcation.

9.3.5. Exceptions from an Enterprise Bean's Timeout Callback Method

This section specifies the container's handling of exceptions thrown from an enterprise bean's timeout callback method.

Handling of Exceptions Thrown by a Timeout Callback Method of an Enterprise Bean with Container-Managed Transaction Demarcation. and Handling of Exceptions Thrown by a Timeout Callback Method of an Enterprise Bean with Bean-Managed Transaction Demarcation. specify how the container must handle the exceptions thrown by the timeout callback method of an enterprise bean. The timeout callback method does not throw application exceptions and cannot throw exceptions to the client.

Table 14. Handling of Exceptions Thrown by a Timeout Callback Method of an Enterprise Bean with Container-Managed Transaction Demarcation.

Method condition	Method exception	Container's action
Bean timeout callback method runs in the context of a transaction that the container started immediately before dispatching the method.	system exceptions	Log the exception or error. Note A Rollback the container-started transaction.
		Discard instance. Note B

[A] *Log the exception or error* means that the container logs the exception or error so that the System Administrator is alerted of the problem.

[B] *Discard instance* means that the container must not invoke any methods on the instance. Discarding does not apply if the bean is a singleton session bean.

Table 15. Handling of Exceptions Thrown by a Timeout Callback Method of an Enterprise Bean with Bean-Managed Transaction Demarcation.

Method condition	Method exception	Container's action
The bean timeout callback method may make use of UserTransaction.	system exceptions	Log the exception or error. Note A Rollback a transaction that has been started, but not yet completed, by the instance. Discard instance. Note B

Notes:

[A] *Log the exception or error* means that the container logs the exception or error so that the System Administrator is alerted of the problem.

[B] *Discard instance* means that the container must not invoke any methods on the instance. Discarding does not apply if the bean is a singleton session bean.

9.3.6. Exceptions from Other Container-invoked Callbacks

This subsection specifies the container's handling of exceptions thrown from the other containerinvoked callbacks on the enterprise bean. This subsection applies to the following callback methods:

- Dependency injection methods.
- The PostActivate and PrePassivate callback methods, and/or ejbActivate, ejbPa`ssivate, and setSessionContext methods of the SessionBean interface.
- The setMessageDrivenContext method of the MessageDrivenBean interface.
- The afterBegin, beforeCompletion and afterCompletion session synchroniziation methods.

The container must handle all exceptions or errors from these methods as follows:

- Log the exception or error to bring the problem to the attention of the System Administrator.
- If the instance is in a transaction, mark the transaction for rollback.
- Discard the instance (i.e., the container must not invoke any business methods or container callbacks on the instance).
- If the exception or error happened during the processing of a client invoked method, throw the jakarta.ejb.EJBException.^[64] If the Enterprise Beans 2.1 client view or web service client view is used, throw the java.rmi.RemoteException to the client if the client is a remote client or throw the jakarta.ejb.EJBException to the client if the client is a local client. If the instance executed in the client's transaction, the container should throw the jakarta.ejb.EJBTransactionRolledbackException.
 [^{65]} If the Enterprise Beans 2.1 client view or web service client view is used, the container should throw the jakarta.ejb.TransactionRolledbackException to a remote client or the jakarta.ejb.TransactionRolledbackLocalException to a local client, because it provides more information to the client. (The client knows that it is fruitless to continue the transaction.)

9.3.7. Non-existing Stateful Session Object

If a client makes a call to a stateful session object that has been removed, the container should throw the jakarta.ejb.NoSuchEJBException.^[66] If the Enterprise Beans 2.1 client view is used, the container should throw the java.rmi.NoSuchObjectException (which is a subclass of java.rmi.RemoteException) to a remote client, or the jakarta.ejb.NoSuchObjectLocalException to a local client.

9.3.8. Exceptions from the Management of Container-Managed Transactions

The container is responsible for starting and committing the container-managed transactions, as described in Container-Managed Transaction Demarcation for Business Methods. This subsection specifies how the container must deal with the exceptions that may be thrown by the transaction start and commit operations.

If the container fails to start or commit a container-managed transaction, the container must throw the jakarta.ejb.EJBException.^[67] If the web service client view or Enterprise Beans 2.1 client view is used, the container must throw the java.rmi.RemoteException to a remote or web service client and the jakarta.ejb.EJBException to a local client. In the case where the container fails to start or commit a container-managed transaction on behalf of a message-driven bean or a timeout callback method, the container must throw and log the jakarta.ejb.EJBException.

However, the container should not throw the jakarta.ejb.EJBException or java.rmi.RemoteException if the container performs a transaction rollback because the transaction has been marked for rollback and no EJBException or RemoteException would otherwise be thrown according to Exceptions from a Session Bean's Business Interface Methods and No-Interface View Methods through Non-existing Stateful Session Object. In this case, the container must rollback the transaction and pass the business method result or the application exception thrown by the business method to the client. Note that some implementations of the container may retry a failed transaction transparently to the client and enterprise bean code. Such a container would throw the jakarta.ejb.EJBException or java.rmi.RemoteException or after a number of unsuccessful tries.

9.3.9. Release of Resources

When the container discards an instance because of a system exception, the container should release all the resources held by the instance that were acquired through the resource factories declared in the enterprise bean environment (See Resource Manager Connection Factory References).

Note: While the container should release the connections to the resource managers that the instance acquired through the resource factories declared in the enterprise bean environment, the container cannot, in general, release "unmanaged" resources that the instance may have acquired through the JDK APIs. For example, if the instance has opened a TCP/IP connection, most container implementations will not be able to release the connection. The connection will be eventually released by the JVM garbage collector mechanism.

9.3.10. Support for Deprecated Use of java.rmi.RemoteException

The Enterprise Beans 1.0 specification allowed the business methods, ejbCreate, ejbPostCreate, ejbFind<METHOD>, ejbRemove, and the container-invoked callbacks (i.e., the methods defined in the SessionBean and SessionSynchronization interfaces) implemented in the enterprise bean class to use the java.rmi.RemoteException to report non-application exceptions to the container.

This use of the java.rmi.RemoteException was deprecated in Enterprise Beans 1.1—enterprise beans written for the Enterprise Beans 1.1 specification should use the jakarta.ejb.EJBException instead, and enterprise beans written for the Enterprise Beans 2.0 or later specification must use the jakarta.ejb.EJBException instead.

The Enterprise Beans 1.1 and Enterprise Beans 2.0 or later specifications require that a container support the deprecated use of the java.rmi.RemoteException. The container should treat the java.rmi.RemoteException thrown by an enterprise bean method in the same way as it is specified for the jakarta.ejb.EJBException.

9.4. Client's View of Exceptions

This section describes the client's view of exceptions received from an enterprise bean invocation.

A client accesses an enterprise bean either through the enterprise bean's business interface (whether local or remote), through the enterprise bean's no-interface view, through the enterprise bean's remote home and remote component interfaces, through the enterprise bean's local home and local component interfaces, or through the enterprise bean's web service client view depending on whether the client is written to the Enterprise Beans 3.x API or earlier API and whether the client is a remote client, a local client, or a web service client.

The methods of the business interface typically do not throw the java.rmi.RemoteException, regardless

of whether the interface is a remote or local interface.

The remote home interface and the remote component interface are Java RMI interfaces, and therefore the throws clauses of all their methods (including those inherited from superinterfaces) include the mandatory java.rmi.RemoteException. The throws clauses may include an arbitrary number of application exceptions.

The local home and local component interfaces are both Java local interfaces, and the throws clauses of all their methods (including those inherited from superinterfaces) must not include the java.rmi.RemoteException. The throws clauses may include an arbitrary number of application exceptions.

The no-interface view is a local view, and the throws clauses of all its methods must not include the java.rmi.RemoteException. The throws clauses may include an arbitrary number of application exceptions.

9.4.1. Application Exception

9.4.1.1. Local and Remote Clients

If a client program receives an application exception from an enterprise bean invocation, the client can continue calling the enterprise bean. An application exception does not result in the removal of the Enterprise Beans object.

Although the container does not automatically mark for rollback a transaction because of a thrown application exception, the transaction might have been marked for rollback by the enterprise bean instance before it threw the application exception or the application exception may have been specified to require the container to rollback the transaction. There are two ways to learn if a particular application exception results in transaction rollback or not:

- Statically. Programmers can check the documentation of the enterprise bean's client view interface. The Bean Provider may have specified (although he or she is not required to) the application exceptions for which the enterprise bean marks the transaction for rollback before throwing the exception.^[68]
- Dynamically. Clients that are enterprise beans with container-managed transaction demarcation can use the getRollbackOnly method of the jakarta.ejb.EJBContext object to learn if the current transaction has been marked for rollback; other clients may use the getStatus method of the jakarta.transaction.UserTransaction interface to obtain the transaction status.

9.4.1.2. Web Service Clients

If a stateless session bean throws an application exception from one of its web service methods, it is the responsibility of the container to map the exception to the SOAP fault specified in the WSDL that describes the port type that the stateless session bean implements. For Java clients, the exceptions received by the client are described by the mapping rules in [4].

9.4.2. java.rmi.RemoteException and jakarta.ejb.EJBException

As described above, a client receives the jakarta.ejb.EJBException or the java.rmi.RemoteException as an indication of a failure to invoke an enterprise bean method or to properly complete its invocation. The exception can be thrown by the container or by the communication subsystem between the client and the container.

If the client receives the jakarta.ejb.EJBException or the java.rmi.RemoteException exception from a method invocation, the client, in general, does not know if the enterprise bean's method has been completed or not.

If the client executes in the context of a transaction, the client's transaction may, or may not, have been marked for rollback by the communication subsystem or target bean's container.

For example, the transaction would be marked for rollback if the underlying transaction service or the target bean's container doubted the integrity of the data because the business method may have been partially completed. Partial completion could happen, for example, when the target bean's method returned with a RuntimeException exception, or if the remote server crashed in the middle of executing the business method.

The transaction may not necessarily be marked for rollback. This might occur, for example, when the communication subsystem on the client-side has not been able to send the request to the server.

When a client executing in a transaction context receives an EJBException or a RemoteException from an enterprise bean invocation, the client may use either of the following strategies to deal with the exception:

- Discontinue the transaction. If the client is the transaction originator, it may simply rollback its transaction. If the client is not the transaction originator, it can mark the transaction for rollback or perform an action that will cause a rollback. For example, if the client is an enterprise bean, the enterprise bean may throw a RuntimeException which will cause the container to rollback the transaction.
- Continue the transaction. The client may perform additional operations on the same or other enterprise beans, and eventually attempt to commit the transaction. If the transaction was marked for rollback at the time the EJBException or RemoteException was thrown to the client, the commit will fail.

If the client chooses to continue the transaction, the client can first inquire about the transaction status to avoid fruitless computation on a transaction that has been marked for rollback. A client that is an enterprise bean with container-managed transaction demarcation can use the EJBContext.getRollbackOnly method to test if the transaction has been marked for rollback; a client that is an enterprise bean with bean-managed transaction demarcation, and other client types, can use the UserTransaction.getStatus method to obtain the status of the transaction.

Some implementations of Enterprise Beans servers and containers may provide more detailed exception reporting by throwing an appropriate subclass of the jakarta.ejb.EJBException or

java.rmi.RemoteException to the client. The following subsections describe the several subclasses of the jakarta.ejb.EJBException and java.rmi.RemoteException that may be thrown by the container to give the client more information.

9.4.2.1. jakarta.ejb.EJBTransactionRolledbackException, jakarta.ejb.TransactionRolledbackLocalException, and jakarta.transaction.TransactionRolledbackException

The jakarta.ejb.EJBTransactionRolledbackException and jakarta.ejb.TransactionRolledbackLocalException are subclasses of the jakarta.ejb.EJBException. The jakarta.transaction.TransactionRolledbackException is a subclass of the java.rmi.RemoteException. It is defined in the Jakarta Transactions standard extension.

If a client receives one of these exceptions, the client knows for certain that the transaction has been marked for rollback. It would be fruitless for the client to continue the transaction because the transaction can never commit.

9.4.2.2. jakarta.ejb.EJBTransactionRequiredException, jakarta.ejb.TransactionRequiredLocalException, and jakarta.transaction.TransactionRequiredException

The jakarta.ejb.EJBTransactionRequiredException and jakarta.ejb.TransactionRequiredLocalException are subclasses of the jakarta.ejb.EJBException. The jakarta.transaction.TransactionRequiredException is a subclass of the java.rmi.RemoteException. It is defined in the Jakarta Transactions standard extension.

The jakarta.ejb.EJBTransactionRequiredException , jakarta.ejb.TransactionRequiredLocalException , or jakarta.transaction.TransactionRequiredException informs the client that the target enterprise bean must be invoked in a client's transaction, and that the client invoked the enterprise bean without a transaction context.

This error usually indicates that the application was not properly formed.

9.4.2.3. jakarta.ejb.NoSuchEJBException, jakarta.ejb.NoSuchObjectLocalException, and java.rmi.NoSuchObjectException

The jakarta.ejb.NoSuchEJBException is a subclass of the jakarta.ejb.EJBException. It is thrown to the client of a session bean's business interface if a local business method cannot complete because the Enterprise Beans object no longer exists.

The jakarta.ejb.NoSuchObjectLocalException and the java.rmi.NoSuchObjectException apply to the business methods of the Enterprise Beans 2.1 local and remote client views respectively.

The jakarta.ejb.NoSuchObjectLocalException is a subclass of the jakarta.ejb.EJBException. It is thrown to the client if a local business method cannot complete because the Enterprise Beans object no longer exists.

The java.rmi.NoSuchObjectException is a subclass of the java.rmi.RemoteException. It is thrown to the client if a remote business method cannot complete because the Enterprise Beans object no longer exists.

9.5. System Administrator's Responsibilities

The System Administrator is responsible for monitoring the log of the non-application exceptions and errors logged by the container, and for taking actions to correct the problems that caused these exceptions and errors.

[59] This may not be the case where web services protocols are used. See [4].

[60] If a transaction had been marked for rollback, the value of the rollback element has no effect.

[61] Note that the enterprise bean business method may attempt to recover from a RemoteException. The text in this subsection applies only to the case when the business method does not wish to recover from the RemoteException.

[62] A checked exception is one that is not a subclass of java.lang.RuntimeException.

[63] If the business interface is a remote business interface that extends java.rmi.Remote, the java.rmi.RemoteException is thrown to the client instead.

[64] If the business interface is a remote business interface that extends java.rmi.Remote, the java.rmi.RemoteException is thrown to the client instead.

[65] If the business interface is a remote business interface that extends java.rmi.Remote, the jakarta.transaction.TransactionRolledbackException is thrown to the client instead.

[66] If the business interface is a remote business interface that extends java.rmi.Remote, the java.rmi.NoSuchObjectException is thrown to the client instead.

[67] If the business interface is a remote business interface that extends java.rmi.Remote, the java.rmi.RemoteException is thrown to the client instead.

[68] If a transaction had been marked for rollback, the setting on the application exception has no effect.

Chapter 10. Enterprise Bean Environment

This chapter specifies how enterprise beans declare dependencies on external resources and other objects in their environment, and how those items can be injected into enterprise beans or accessed in the JNDI naming context.

10.1. Overview

The Application Assembler and Deployer should be able to customize an enterprise bean's business logic without accessing the enterprise bean's source code.

In addition, ISVs typically develop enterprise beans that are, to a large degree, independent from the operational environment in which the application will be deployed. Most enterprise beans must access resource managers and external information. The key issue is how enterprise beans can locate external information without prior knowledge of how the external information is named and organized in the target operational environment. The JNDI naming context and Java language metadata annotations provide this capability.

The enterprise bean environment mechanism attempts to address both of the above issues.

This chapter is organized as follows:

- Enterprise Bean's Environment as a JNDI Naming Context defines the general rules for the use of the JNDI naming context and its interaction with Java language annotations that reference entries in the naming context.
- Responsibilities by Enterprise Beans Role defines the general responsibilities for each of the Enterprise Beans roles, such as Bean Provider, Application Assembler, Deployer, and Container Provider.
- Simple Environment Entries defines the basic mechanisms and interfaces that specify and access the enterprise bean's environment. The section illustrates the use of the enterprise bean's environment for generic customization of the enterprise bean's business logic.
- Enterprise Bean References defines the means for obtaining the business interface, no-interface view, or home interface of another enterprise bean using an *enterprise bean reference*. An enterprise bean reference is a special entry in the enterprise bean's environment.
- Web Service References defines the means for obtaining the web service interface using a *web service reference*. A web service reference is a special entry in the enterprise bean's environment.
- Resource Manager Connection Factory References defines the means for obtaining a resource manager connection factory using a resource manager connection factory reference. A resource manager connection factory reference is a special entry in the enterprise bean's environment.
- Resource Environment References defines the means for obtaining an administered object that is associated with a resource (e.g., a CCI InteractionSpec) using a *resource environment reference*. A resource environment reference is a special entry in the enterprise bean's environment.

- Message Destination References defines the means for obtaining a message destination associated with a resource using a *message destination reference*. Message destination references allow the flow of messages within an application to be specified. A message destination reference is a special entry in the enterprise bean's environment.
- Persistence Unit References describes the means for obtaining an entity manager factory using a *persistence unit reference*.
- Persistence Context References describes the means for obtaining an entity manager using a *persistence context reference*.
- UserTransaction Interface describes the use by eligible enterprise beans of references to a UserTransaction object in the bean's environment to start, commit, and rollback transactions.
- ORB References describes the use of references to a CORBA ORB object in the enterprise bean's environment.
- TimerService References describes the means for obtaining a TimerService object.
- EJBContext References describes the means for obtaining a bean's EJBContext object.
- Support for Other Resources and Configuration Parameters describes the requirements for other resources and configuration parameters.

10.2. Enterprise Bean's Environment as a JNDI Naming Context

The enterprise bean's environment is a mechanism that allows customization of the enterprise bean's business logic during deployment or assembly. The enterprise bean's environment allows the enterprise bean to be customized without the need to access or change the enterprise bean's source code.

Annotations and deployment descriptors are the main vehicles for conveying access information to the Application Assembler and Deployer about beans' requirements for customization of business logic and access to external information.

The container implements the enterprise bean's environment, and provides it as a JNDI naming context. The enterprise bean's environment is used as follows:

- 1. The enterprise bean makes use of entries from the environment. Entries from the environment may be injected by the container into the bean's fields or methods, or the methods of the bean may access the environment using the EJBContext lookup method or the JNDI interfaces. The Bean Provider declares in Java language metadata annotations or in the deployment descriptor all the environment entries that the enterprise bean expects to be provided in its environment at runtime.
- 2. The container provides an implementation of the JNDI naming context that stores the enterprise bean environment. The container also provides the tools that allow the Deployer to create and manage the environment of each enterprise bean.
- 3. The Deployer uses the tools provided by the container to create and initialize the environment

entries that are declared by means of the enterprise bean's annotations or deployment descriptor. The Deployer can set and modify the values of the environment entries.

- 4. The container injects entries from the environment into the enterprise bean's fields or methods as specified by the bean's metadata annotations or the deployment descriptor.
- 5. The container makes the environment naming context available to the enterprise bean instances at runtime. The enterprise bean's instances can use the EJBContext lookup method or the JNDI interfaces to obtain the values of the environment entries.

The container must make an enterprise bean's environment available to any interceptor class and any Jakarta XML Web Services message handler for the bean as well. The interceptor and web service handler classes for an enterprise bean share that bean's environment. Within the context of this chapter, the term "bean" should be construed as including a bean's interceptor and handler classes unless otherwise noted.

10.2.1. Sharing of Environment Entries

For enterprise beans packaged in a standalone ejb-jar file or in an ejb-jar file within an .ear file, each enterprise bean defines its own set of environment entries. In this case, all instances of an enterprise bean share the same environment entries; the environment entries are not shared with other enterprise beans.

In a .war file, there is only a single naming environment shared between all the components in the module. For enterprise beans packaged in a .war file, all enterprise beans share this single naming environment. The enterprise beans share their environment entries with all other enterprise bean components and web components in the .war file.

Enterprise bean instances are not allowed to modify the bean's environment at runtime.

Compatibility Note: If an enterprise bean written to the Enterprise Beans 2.1 API specification is deployed multiple times in the same container, each deployment results in the creation of a distinct home. The Deployer may set different values for the enterprise bean environment entries for each home.

In general, lookups of objects in the JNDI java: namespace are required to return a new instance of the requested object every time. Exceptions are allowed for the following:

- The container knows the object is immutable (for example, objects of type java.lang.String), or knows that the application can't change the state of the object.
- The object is defined to be a singleton, such that only one instance of the object may exist in the JVM.
- The name used for the lookup is defined to return an instance of the object that might be shared. The name java:comp/ORB is such a name.

In these cases, a shared instance of the object may be returned. In all other cases, a new instance of the

requested object must be returned on each lookup. Note that, in the case of resource adapter connection objects, it is the resource adapter's ManagedConnectionFactory implementation that is responsible for satisfying this requirement.

Each injection of an object corresponds to a JNDI lookup. Whether a new instance of the requested object is injected, or whether a shared instance is injected, is determined by the rules described above.

Terminology warning: The enterprise bean's "environment" should not be confused with the "environment properties" defined in the JNDI documentation.

10.2.2. Annotations for Environment Entries

A field or method of a bean class may be annotated to request that an entry from the bean's environment be injected. Any of the types of resources or other environment entries ^[69] described in this chapter may be injected. Injection may also be requested using entries in the deployment descriptor corresponding to each of these resource types. The field or method may have any access qualifier (public, private, etc.) but must not be static.

- A field of the bean class may be the target of injection. The field must not be final. By default, the name of the field is combined with the name of the class in which the annotation is used and is used directly as the name in the bean's naming context. For example, a field named myDatabase in the class MySessionBean in the package com.acme.example would correspond to the JNDI name java:comp/env/com.acme.example.MySessionBean/myDatabase. The annotation also allows the JNDI name to be specified explicitly.
- Environment entries may also be injected into the bean through bean methods that follow the naming conventions for JavaBeans[™] properties. The annotation is applied to the set method for the property, which is the method that is called to inject the environment entry. The JavaBeans property name (not the method name) is used as the default JNDI name. For example, a method named setMyDatabase in the same MySessionBean class would correspond to the JNDI name java:comp/env/com.example.MySessionBean/myDatabase.
- When a deployment descriptor entry is used to specify injection, the JNDI name and the instance variable name or property name are both specified explicitly. Note that the JNDI name is always relative to the java:comp/env naming context.

Each resource may only be injected into a single field or method of the bean. Requesting injection of the java:comp/env/com.example.MySessionBean/myDatabase resource into both the setMyDatabase method and the myDatabase instance variable is an error. Note, however, that either the field or the method could request injection of a resource of a different (non-default) name. By explicitly specifying the JNDI name of a resource, a single resource may be injected into multiple fields or methods of multiple classes.

Annotations may also be applied to the bean class itself. These annotations declare an entry in the bean's environment, but do not cause the resource to be injected. Instead, the bean is expected to use the EJBContext lookup method or the methods of the JNDI API to lookup the entry. When the annotation is applied to the bean class, the JNDI name and the environment entry type must be explicitly

specified.

Annotations may appear on the bean class, or on any superclass. A resource annotation on any class in the inheritance hierarchy defines a resource needed by the bean. However, injection of such resources follows the Java language overriding rules for the visibility of fields and methods. A method definition that overrides a method on a superclass defines the resource, if any, to be injected into that method. An overriding method may request injection of a different resource than is requested by the superclass, or it may request no injection even though the superclass method requests injection.

In addition, fields or methods that are not visible in or are hidden (as opposed to overridden) by a subclass may still request injection. This allows, for example, a private field to be the target of injection and that field to be used in the implementation of the superclass, even though the subclass has no visibility into that field and doesn't know that the implementation of the superclass is using an injected resource. Note that a declaration of a field in a subclass with the same name as a field in a superclass always causes the field in the superclass to be hidden.

10.2.3. Annotations and Deployment Descriptors

Environment entries may be declared by the use of annotations, without need for any deployment descriptor entries. Environment entries may also be declared by deployment descriptor entries, without need for any annotations. The same environment entry may be declared using both an annotation and a deployment descriptor entry. In this case, the information in the deployment descriptor entry may be used to override some of the information provided in the annotation. This approach may be used by an Application Assembler to override information provided by the Bean Provider. Deployment descriptor entries should not be used to request injection of a resource into a field or method that has not been designed for injection.

The following rules apply to how a deployment descriptor entry may override a **Resource** annotation:

- The relevant deployment descriptor entry is located based on the JNDI name used with the annotation (either defaulted or provided explicitly).
- The type specified in the deployment descriptor must be assignable to the type of the field or property or the type specified in the Resource annotation.
- The description, if specified, overrides the description element of the annotation.
- The injection target, if specified, must name exactly the annotated field or property method.
- The mapped-name element, if specified, overrides the mappedName element of the annotation.
- The res-sharing-scope element, if specified, overrides the shareable element of the annotation. In general, the Application Assembler or Deployer should never change the value of this element, as doing so is likely to break the application.
- The res-auth element, if specified, overrides the authenticationType element of the annotation. In general, the Application Assembler or Deployer should never change the value of this element, as doing so is likely to break the application.
- The lookup-name element, if specified, overrides the lookup element of the annotation.

Restrictions on the overriding of environment entry values depend on the type of environment entry.

The rules for how a deployment descriptor entry may override an Enterprise Beans annotation are described in Enterprise Bean References. The rules for how a deployment descriptor entry may override a PersistenceUnit or PersistenceContext annotation are described in Persistence Unit References and Persistence Context References. The rules for web services references and how a deployment descriptor entry may override a WebServiceRef annotation are included in the Jakarta Enterprise Web Services specification[5].

10.3. Responsibilities by Enterprise Beans Role

This section describes the responsibilities of the various Enterprise Beans roles with regard to the specification and handling of environment entries. The sections that follow describe the responsibilities that are specific to the different types of objects that may be stored in the naming context.

10.3.1. Bean Provider's Responsibilities

The Bean Provider may use Java language annotations or deployment descriptor entries to request injection of a resource from the naming context, or to declare entries that are needed in the naming context. The Bean Provider may also use the EJBContext lookup method or the JNDI APIs to access entries in the naming context. Deployment descriptor entries may also be used by the Bean Provider to override information provided by annotations.

When using JNDI interfaces directly, an enterprise bean instance creates a javax.naming.InitialContext object by using the constructor with no arguments, and looks up the environment naming via the InitialContext under the name java:comp/env.

The enterprise bean's environment entries are stored directly in the environment naming context, or in any of its direct or indirect subcontexts.

The value of an environment entry is of the Java type declared by the Bean Provider in the metadata annotation or deployment descriptor, or the type of the instance variable or setter method parameter of the method with which the metadata annotation is associated.

10.3.2. Application Assembler's Responsibility

The Application Assembler is allowed to modify the values of the environment entries set by the Bean Provider, and is allowed to set the values of those environment entries for which the Bean Provider has not specified any initial values. The Application Assembler uses the deployment descriptor to override settings made by the Bean Provider, whether these were defined by the Bean Provider in the deployment descriptor or in the source code using annotations.

10.3.3. Deployer's Responsibility

The Deployer must ensure that the values of all the environment entries declared by an enterprise bean are created and/or set to meaningful values.

The Deployer can modify the values of the environment entries that have been previously set by the Bean Provider and/or Application Assembler, and must set the values of those environment entries for which no value has been specified.

The description elements provided by the Bean Provider or Application Assembler help the Deployer with this task.

10.3.4. Container Provider Responsibility

The Container Provider has the following responsibilities:

- Provide a deployment tool that allows the Deployer to set and modify the values of the enterprise bean's environment entries.
- Implement the java:comp/env, java:module, java:app and java:global environment naming contexts, and provide them to the enterprise bean instances at runtime. The naming context must include all the environment entries declared by the Bean Provider, with their values supplied in the deployment descriptor or set by the Deployer. The environment naming context must allow the Deployer to create subcontexts if they are needed by an enterprise bean.
- Inject entries from the naming environment, as specified by annotations or by the deployment descriptor.
- The container must ensure that the enterprise bean instances have only read access to their environment variables. The container must throw the javax.naming.OperationNotSupportedException from all the methods of the javax.naming.Context interface that modify the environment naming context and its subcontexts.

10.4. Simple Environment Entries

A simple environment entry is a configuration parameter used to customize an enterprise bean's business logic. The environment entry values may be one of the following Java types: String, Character, Byte, Short, Integer, Long, Boolean, Double, Float, Class, and any subclass of Enum.

The following subsections describe the responsibilities of each Enterprise Beans role.

10.4.1. Bean Provider's Responsibilities

This section describes the Bean Provider's view of the bean's environment, and defines his or her responsibilities. The first subsection describes annotations for injecting simple environment entries; the second describes the API for accessing simple environment entries; and the third describes syntax for declaring the environment entries in a deployment descriptor.

10.4.1.1. Injection of Simple Environment Entries Using Annotations

The Bean Provider uses the Resource annotation to annotate a field or method of the bean class as a target for the injection of a simple environment entry. The name of the environment entry is as described in Annotations for Environment Entries; the type is as described in Simple Environment Entries. Note that the container will unbox the environment entry as required to match it to a primitive type used for the injection field or method. The authenticationType and shareable elements of the Resource annotation must not be specified: simple environment entries are not shareable and do not require authentication.

The following code example illustrates how an enterprise bean uses annotations for the injection of environment entries.

```
@Stateless
public class EmployeeServiceBean implements EmployeeService {
// The maximum number of tax exemptions, configured by Deployer
@Resource
int maxExemptions;
// The minimum number of tax exemptions, configured by Deployer
@Resource
int minExemptions;
public void setTaxInfo(int numberOfExemptions,...)
          throws InvalidNumberOfExemptionsException {
 . . .
// Use the environment entries to customize business logic.
if (numberOfExemptions > maxExemptions
        numberOfExemptions < minExemptions)</pre>
    throw new InvalidNumberOfExemptionsException();
}
}
```

The following code example illustrates how an environment entry can be assigned a value by referring to another entry, potentially in a different namespace.

```
// an entry that gets its value from an application-wide entry
@Resource(lookup="java:app/env/timeout")
int timeout;
```

10.4.1.2. Programming Interfaces for Accessing Simple Environment Entries

In addition to the use of injection as described above, an enterprise bean may access environment entries dynamically. This may be done by means of the EJBContext lookup method or by direct use of

the JNDI interfaces. The environment entries are declared by the Bean Provider by means of annotations on the bean class or in the deployment descriptor.

When the JNDI interfaces are used directly, the bean instance creates a javax.naming.InitialContext object by using the constructor with no arguments, and looks up the naming environment via the InitialContext under the name java:comp/env. The bean's environmental entries are stored directly in the environment naming context, or its direct or indirect subcontexts.

The following code example illustrates how an enterprise bean accesses its environment entries when the JNDI APIs are used directly. In this example, the names under which the entries are accessed are defined by the deployment descriptor, as shown in the example of Declaration of Simple Environment Entries in the Deployment Descriptor.

```
@Stateless
public class EmployeeServiceBean implements EmployeeService {
 . . .
 public void setTaxInfo(int numberOfExemptions, ...)
          throws InvalidNumberOfExemptionsException {
 . . .
// Obtain the enterprise bean's environment naming context.
Context initCtx = new InitialContext();
Context myEnv = (Context)initCtx.lookup("java:comp/env");
// Obtain the maximum number of tax exemptions
// configured by the Deployer.
Integer maxExemptions = (Integer)myEnv.lookup("maxExemptions");
// Obtain the minimum number of tax exemptions
// configured by the Deployer.
Integer minExemptions = (Integer)myEnv.lookup("minExemptions");
// Use the environment entries to customize business logic.
 if (numberOfExeptions > maxExemptions
        || numberOfExemptions < minExemptions)</pre>
    throw new InvalidNumberOfExemptionsException();
// Get some more environment entries. These environment
// entries are stored in subcontexts.
String val1 = (String)myEnv.lookup("foo/name1");
 Boolean val2 = (Boolean)myEnv.lookup("foo/bar/name2");
// The enterprise bean can also lookup using full pathnames.
Integer val3 = (Integer)initCtx.lookup("java:comp/env/name3");
Integer val4 = (Integer)initCtx.lookup("java:comp/env/foo/name4");
 . . .
}
}
```

10.4.1.3. Declaration of Simple Environment Entries in the Deployment Descriptor

The Bean Provider must declare all the simple environment entries accessed from the enterprise bean's code. The simple environment entries are declared either using annotations in the bean class code or using the env-entry elements in the deployment descriptor.

Each env-entry deployment descriptor element describes a single environment entry. The env-entry element consists of an optional description of the environment entry, the environment entry name relative to the java:comp/env context, the expected Java type of the environment entry value (i.e., the type of the object returned from the EJBContext or JNDI lookup method), and an optional environment entry value.

See Sharing of Environment Entries for environment entry name scoping rules.

If the Bean Provider provides a value for an environment entry using the env-entry-value element, the value can be changed later by the Application Assembler or Deployer. The value must be a string that is valid for the constructor of the specified type that takes a single String parameter, or for java.lang.Character, a single character.

The following example is the declaration of environment entries used by the EmployeeServiceBean whose code was illustrated in the previous subsection.

```
<enterprise-beans>
 <session>
  . . .
 <ejb-name>EmployeeService</ejb-name>
 <ejb-class>com.wombat.empl.EmployeeServiceBean</ejb-class>
  . . .
 <env-entry>
   <description>
      The maximum number of tax exemptions
      allowed to be set.
   </description>
   <env-entry-name>maxExemptions</env-entry-name>
   <env-entry-type>java.lang.Integer</env-entry-type>
    <env-entry-value>15</env-entry-value>
 </env-entry>
 <env-entry>
   <description>
      The minimum number of tax exemptions
      allowed to be set.
   </description>
   <env-entry-name>minExemptions</env-entry-name>
   <env-entry-type>java.lang.Integer</env-entry-type>
    <env-entry-value>1</env-entry-value>
 </env-entry>
 <env-entry>
   <env-entry-name>foo/name1</env-entry-name>
   <env-entry-type>java.lang.String</env-entry-type>
    <env-entry-value>value1</env-entry-value>
 </env-entry>
 <env-entry>
   <env-entry-name>foo/bar/name2</env-entry-name>
   <env-entry-type>java.lang.Boolean</env-entry-type>
   <env-entry-value>true</env-entry-value>
 </env-entry>
 <env-entry>
   <description>Some description.</description>
    <env-entry-name>name3</env-entry-name>
   <env-entry-type>java.lang.Integer</env-entry-type>
 </env-entry>
 <env-entry>
   <env-entry-name>foo/name4</env-entry-name>
   <env-entry-type>java.lang.Integer</env-entry-type>
   <env-entry-value>10</env-entry-value>
 </env-entry>
  . . .
 </session>
</enterprise-beans>
```

Injection of environment entries may also be specified using the deployment descriptor, without need for Java language annotations. The following is an example of the declaration of environment entries corresponding to the example of Injection of Simple Environment Entries Using Annotations.

```
<enterprise-beans>
 <session>
    . . .
    <ejb-name>EmployeeService</ejb-name>
   <ejb-class>com.wombat.empl.EmployeeServiceBean</ejb-class>
    . . .
   <env-entry>
      <description>
      The maximum number of tax exemptions
      allowed to be set.
      </description>
      <env-entry-name>
        com.wombat.empl.EmployeeService/maxExemptions
      </env-entry-name>
      <env-entry-type>java.lang.Integer</env-entry-type>
      <env-entry-value>15</env-entry-value>
      <injection-target>
        <injection-target-class>
          com.wombat.empl.EmployeeServiceBean
        </injection-target-class>
        <injection-target-name>maxExemptions</injection-target-name>
      </injection-target>
    </env-entry>
   <env-entry>
      <description>
        The minimum number of tax exemptions
        allowed to be set.
      </description>
      <env-entry-name>
        com.wombat.empl.EmployeeService/minExemptions
      </env-entry-name>
      <env-entry-type>java.lang.Integer</env-entry-type>
      <env-entry-value>1</env-entry-value>
      <injection-target>
        <injection-target-class>
          com.wombat.empl.EmployeeServiceBean
        </injection-target-class>
        <injection-target-name>minExemptions</injection-target-name>
      </injection-target>
    </env-entry>
    . . .
 </session>
</enterprise-beans>
```

It is often convenient to declare a field as an injection target, but to specify a default value in the code, as illustrated in the following example.

```
// The maximum number of tax exemptions, configured by the Deployer.
@Resource
int maxExemptions = 4; // defaults to 4
```

To support this case, the container must only inject a value for the environment entry if the Application Assembler or Deployer has specified a value to override the default value. The env-entry-value element in the deployment descriptor is optional when an injection target is specified. If the element is not specified, no value will be injected. In addition, if the element is not specified, the named resource is not initialized in the naming context, and explicit lookups of the named resource will fail.

The deployment descriptor equivalent of the lookup element of the Resource annotation is lookup-name. The following deployment descriptor fragment is equivalent to the earlier example that used lookup.

```
<env-entry>
  <env-entry-name>
    com.wombat.empl.EmployeeServiceBean/timeout
  </env-entry-name>
    <env-entry-name>
    <env-entry-type>java.lang.Integer</env-entry-type>
    <injection-target>
        <injection-target-class>
            com.wombat.empl.EmployeeServiceBean
        </injection-target-class>
            <injection-target-class>
            <injection-target-class>
            <injection-target-class>
            <injection-target-name>timeout</injection-target-name>
        </injection-target-name>timeout</injection-target-name>
        </injection-target>
        </env-entry>
```

It is an error for both the env-entry-value and lookup-name elements to be specified for a given enventry element. If either element exists, an eventual lookup element of the corresponding Resource annotation (if any) must be ignored. In other words, assignment of a value to an environment entry via a deployment descriptor, either directly (env-entry-value) or indirectly (lookup-name), overrides any assignments made via annotations.

10.4.2. Application Assembler's Responsibility

The Application Assembler is allowed to modify the values of the simple environment entries set by the Bean Provider, and is allowed to set the values of those environment entries for which the Bean Provider has not specified any initial values. The Application Assembler may use the deployment descriptor to override settings made by the Bean Provider, whether in the deployment descriptor or using annotations.

10.4.3. Deployer's Responsibility

The Deployer must ensure that the values of all the simple environment entries declared by an enterprise bean are set to meaningful values.

The Deployer can modify the values of the environment entries that have been previously set by the Bean Provider and/or Application Assembler, and must set the values of those environment entries for which no value has been specified.

The description elements provided by the Bean Provider or Application Assembler help the Deployer with this task.

10.4.4. Container Provider Responsibility

The Container Provider has the following responsibilities:

- Provide a deployment tool that allows the Deployer to set and modify the values of the enterprise bean's environment entries.
- Implement the java:comp/env, java:module, java:app and java:global environment naming contexts, and provide them to the enterprise bean instances at runtime. The naming context must include all the environment entries declared by the Bean Provider, with their values supplied in the deployment descriptor or set by the Deployer. The environment naming context must allow the Deployer to create subcontexts if they are needed by an enterprise bean.
- Inject entries from the naming environment into the bean instance, as specified by the annotations on the bean class or by the deployment descriptor.
- The container must ensure that the enterprise bean instances have only read access to their environment variables. The container must throw the javax.naming.OperationNotSupportedException from all the methods of the javax.naming.Context interface that modify the environment naming context and its subcontexts.

10.5. Enterprise Bean References

This section describes the programming and deployment descriptor interfaces that allow the Bean Provider to refer to the business interfaces, no-interface views, or home interfaces of other enterprise beans using "logical" names called *enterprise bean references*. The enterprise bean references are special entries in the enterprise bean's environment. The Deployer binds the enterprise bean references to the enterprise bean business interfaces, no-interface views, or home interfaces in the target operational environment, as appropriate.

The deployment descriptor also allows the Application Assembler to link an enterprise bean reference declared in one enterprise bean to another enterprise bean contained in the same ejb-jar file, or in another ejb-jar file in the same Jakarta EE application unit. The link is an instruction to the tools used by the Deployer that the enterprise bean reference should be bound to the business interface, no-interface view, or home interface of the specified target enterprise bean. This linking can also be

specified by the Bean Provider using annotations in the source code of the bean class.

10.5.1. Bean Provider's Responsibilities

This section describes the Bean Provider's view and responsibilities with respect to enterprise bean references. The first subsection describes annotations for injecting enterprise bean references; the second describes the API for accessing enterprise bean references; and the third describes syntax for declaring the enterprise bean references in a deployment descriptor.

10.5.1.1. Injection of Enterprise Bean References

The Bean Provider uses the EJB annotation to annotate a field or setter property method of the bean class as a target for the injection of an enterprise bean reference.

EJB annotation contains the following elements:

- The name element refers to the name by which the resource is to be looked up in the environment.
- The beanInterface element is the referenced interface type. The reference may be to a session bean's business interface, to a session bean's no-interface view, or to the local home interface or remote home interface of a session bean or an entity bean.^[70]
- The beanName element references the value of the name element of the Stateful or Stateless annotation (or ejb-name element, if the deployment descriptor was used to define the name of th bean). The beanName element allows disambiguation if multiple session beans in the ejb-jar implement the same interface.
- The mappedName element is a product-specific name that the bean reference should be mapped to. Applications that use mapped names may not be portable.
- The lookup element is a portable lookup string containing the JNDI name for the target enterprise bean component.

Either the beanName or the lookup element can be used to resolve the enterprise bean dependency to the target component. It is an error to specify values for both beanName and lookup.

The following example illustrates how an enterprise bean uses the EJB annotation to reference another enterprise bean. The enterprise bean reference will have the name java:comp/env/com.acme.example.ExampleBean/myCart in the referencing bean's naming context, where ExampleBean is the name of the class of the referencing bean and com.acme.example its package. The target of the reference must be resolved by the Deployer, unless there is only one session bean component within the same application that exposes a client view type which matches the enterprise bean reference.

```
package com.acme.example;
@Stateless
public class ExampleBean implements Example {
    ...
@EJB
private ShoppingCart myCart;
    ...
}
```

The following example illustrates use of almost all portable elements of the EJB annotation. In this case, the enterprise bean reference would have the name java:comp/env/ejb/shopping-cart in the referencing bean's naming context. This reference is linked to a bean named cart1.

```
@EJB(
  name="ejb/shopping-cart",
  beanInterface=ShoppingCart.class,
  beanName="cart1",
  description="The shopping cart for this application"
)
private ShoppingCart myCart;
```

As an alternative to beanName, a reference to an enterprise bean can use a session bean JNDI name by means of the lookup annotation element. The following example uses a JNDI name in the application namespace.

```
@EJB(
  lookup="java:app/cartModule/ShoppingCart",
  description="The shopping cart for this application"
)
private ShoppingCart myOtherCart;
```

If the ShoppingCart bean were instead written to the Enterprise Beans 2.1 client view, the enterprise bean reference would be to the bean's home interface. For example:

```
@EJB(
  name="ejb/shopping-cart",
  beanInterface=ShoppingCartHome.class,
  beanName="cart1",
  description="The shopping cart for this application"
)
private ShoppingCartHome myCartHome;
```

If the ShoppingCart bean were instead written to the no-interface client view and was implemented by bean class ShoppingCartBean.class, the EJB reference would have type ShoppingCartBean.class. For example:

```
@EJB(
   name="ejb/shopping-cart",
   beanInterface=ShoppingCartBean.class,
   beanName="cart1",
   description="The shopping cart for this application"
)
private ShoppingCartBean myCart;
```

10.5.1.2. Enterprise Bean Reference Programming Interfaces

The Bean Provider may use enterprise bean references to locate the business interfaces, no-interface views, or home interfaces of other enterprise beans as follows.

- Assign an entry in the enterprise bean's environment to the reference. (See Declaration of Enterprise Bean References in Deployment Descriptor for information on how enterprise bean references are declared in the deployment descriptor.)
- The Enterprise Beans specification recommends, but does not require, that all references to other enterprise beans be organized in the ejb subcontext of the bean's environment (i.e., in the java:comp/env/ejb JNDI context). Note that enterprise bean references declared by means of annotations will not, by default, be in any subcontext.
- Look up the business interface, no-interface view, or home interface of the referenced enterprise bean in the enterprise bean's environment using the EJBContext lookup method or the JNDI API.

The following example illustrates how an enterprise bean uses an enterprise bean reference to locate the remote home interface of another enterprise bean using the JNDI APIs.

```
@EJB(name="ejb/EmplRecord", beanInterface=EmployeeRecordHome.class)
@Stateless
public class EmployeeServiceBean
        implements EmployeeService {
 public void changePhoneNumber(...) {
 // Obtain the default initial JNDI context.
Context initCtx = new InitialContext();
// Look up the home interface of the EmployeeRecord
// enterprise bean in the environment.
Object result = initCtx.lookup(
      "java:comp/env/ejb/EmplRecord");
// Convert the result to the proper type.
 EmployeeRecordHome emplRecordHome = (EmployeeRecordHome)
       javax.rmi.PortableRemoteObject.narrow(result,
                EmployeeRecordHome.class);
 . . .
}
}
```

In the example, the Bean Provider of the EmployeeServiceBean enterprise bean assigned the environment entry ejb/EmplRecord as the enterprise bean reference name to refer to the remote home of another enterprise bean.

10.5.1.3. Declaration of Enterprise Bean References in Deployment Descriptor

Although the enterprise bean reference is an entry in the enterprise bean's environment, the Bean Provider must not use a env-entry element to declare it. Instead, the Bean Provider must declare all the enterprise bean references using the ejb-ref and ejb-local-ref elements of the deployment descriptor. This allows the ejb-jar consumer (i.e. Application Assembler or Deployer) to discover all the enterprise bean references used by the enterprise bean. Deployment descriptor entries may also be used to specify injection of an enterprise bean reference into a bean.

Each ejb-ref or ejb-local-ref element describes the interface requirements that the referencing enterprise bean has for the referenced enterprise bean. The ejb-ref element is used for referencing an enterprise bean that is accessed through its remote business interface or remote home and component interfaces. The ejb-local-ref element is used for referencing an enterprise bean that is accessed through its local business interface, no-interface view, local home and component interfaces.

The ejb-ref element contains the description, ejb-ref-name, ejb-ref-type, home, remote, ejb-link, and lookup-name elements.

The ejb-local-ref element contains the description, ejb-ref-name, ejb-ref-type, local-home, local, ejb-

link, and lookup-name elements.

The ejb-ref-name element specifies the enterprise bean reference name: its value is the environment entry name used in the enterprise bean code. The ejb-ref-name must be specified.

The optional ejb-ref-type element specifies the expected type of the enterprise bean: its value must be either Entity ^[71] or Session.

The home and remote or local-home and local elements specify the expected Java types of the referenced enterprise bean's interface(s). If the reference is to an Enterprise Beans 2.1 remote client view interface, the home element is required. Likewise, if the reference is to an Enterprise Beans 2.1 local client view interface, the local-home element is required. The remote element of the ejb-ref element refers to either the remote business interface type or the remote component interface, depending on whether the reference is to a bean's Enterprise Beans 3.x or Enterprise Beans 2.1 remote client view. Likewise, the local element of the ejb-local-ref element refers to either the reference is to a bean's Enterprise Beans 3.x or Enterprise Beans 2.1 remote client view. Likewise, the local element of the ejb-local-ref element refers to either the reference is to a bean's Enterprise Beans 3.x local business interface type, depending on whether the reference is to a bean's Enterprise Beans 3.x local business interface, no-interface view, or Enterprise Beans 2.1 local client view respectively.

The ejb-link element is used to like an enterprise bean reference to a target bean, and is described in Application Assembler's Responsibilities below.

The lookup-name element specifies the JNDI name of the enterprise bean reference's target session bean, and is described further in Application Assembler's Responsibilities below.

See Sharing of Environment Entries for the name scoping rules of enterprise bean references.

The following example illustrates the declaration of enterprise bean references in the deployment descriptor.

```
. . .
<enterprise-beans>
 <session>
 . . .
 <ejb-name>EmployeeService</ejb-name>
 <ejb-class>com.wombat.empl.EmployeeServiceBean</ejb-class>
 . . .
 <ejb-ref>
   <description>
       This is a reference to an Enterprise Beans 2.1 session
       bean that encapsulates access to employee records.
   </description>
   <ejb-ref-name>ejb/EmplRecord</ejb-ref-name>
   <ejb-ref-type>Session</ejb-ref-type>
   <home>com.wombat.empl.EmployeeRecordHome</home>
   <remote>com.wombat.empl.EmployeeRecord</remote>
 </ejb-ref>
 <ejb-local-ref>
   <description>
       This is a reference to the local business interface
       of an Enterprise Beans 3.0 session bean that provides a payroll
       service.
   </description>
   <ejb-ref-name>ejb/Payroll</ejb-ref-name>
   <local>com.aardvark.payroll.Payroll</local>
 </ejb-local-ref>
 <ejb-local-ref>
   <description>
       This is a reference to the local business interface
       of an Enterprise Beans 3.0 session bean that provides a pension
       plan service.
   </description>
   <ejb-ref-name>ejb/PensionPlan</ejb-ref-name>
   <local>com.wombat.empl.PensionPlan</local>
 </ejb-local-ref>
 . . .
 </session>
 . . .
</enterprise-beans>
. . .
```

10.5.2. Application Assembler's Responsibilities

The Application Assembler can use the ejb-link element in the deployment descriptor to link an enterprise bean reference to a target enterprise bean within the same application.

The Application Assembler specifies the link between two enterprise beans as follows:

- The Application Assembler uses the optional ejb-link element of the ejb-ref or ejb-local-ref element of the referencing enterprise bean. The value of the ejb-link element is the name of the target enterprise bean. (This is the bean name as defined by metadata annotation (or default) in the bean class or in the ejb-name element of the target enterprise bean.) The target enterprise bean can be in any ejb-jar file or .war file in the same Jakarta EE application as the referencing application component.
- Alternatively, to avoid the need to rename enterprise beans to have unique names within an entire Jakarta EE application, the Application Assembler may use either of the following two syntaxes in the ejb-link element of the referencing application component.^[72]
 - The Application Assembler specifies the module name of the ejb-jar file or .war file containing the referenced enterprise bean and appends the ejb-name of the target bean separated by /. The module name is the name of the module in which the enterprise bean is packaged, with no filename extension, unless the module-name element is specified in the module's deployment descriptor.
 - The Application Assembler specifies the path name of the ejb-jar file or .war file containing the referenced enterprise bean and appends the ejb-name of the target bean separated from the path name by #. The path name is relative to the referencing application component jar file. In this manner, multiple beans with the same ejb-name may be uniquely identified when the Application Assembler cannot change ejb-names.
- Rather than using ejb-link to resolve the enterprise bean reference, the Application Assembler may use the lookup-name element to reference the target enterprise bean component by means of one of its JNDI names. It is an error for both ejb-link and lookup-name to be specified within an ejb-ref or ejb-local-ref element.
- The Application Assembler must ensure that the target enterprise bean is type-compatible with the declared enterprise bean reference. This means that the target enterprise bean must be of the type indicated in the ejb-ref-type element, if present, and that the business interface, bean class, or home and component interfaces of the target enterprise bean must be Java type-compatible with the type declared in the enterprise bean reference.

The following illustrates the use of an ejb-link in the deployment descriptor.

```
. . .
<enterprise-beans>
  <session>
    . . .
    <ejb-name>EmployeeService</ejb-name>
    <ejb-class>com.wombat.empl.EmployeeServiceBean</ejb-class>
    . . .
    <ejb-ref>
      <ejb-ref-name>ejb/EmplRecord</ejb-ref-name>
      <ejb-ref-type>Session</ejb-ref-type>
      <home>com.wombat.empl.EmployeeRecordHome</home>
      <remote>com.wombat.empl.EmployeeRecord</remote>
      <ejb-link>EmployeeRecord</ejb-link>
    </ejb-ref>
    . . .
  </session>
  . . .
  <session>
    <ejb-name>EmployeeRecord</ejb-name>
    <home>com.wombat.empl.EmployeeRecordHome</home>
    <remote>com.wombat.empl.EmployeeRecord</remote>
    . . .
  </session>
  . . .
</enterprise-beans>
. . .
```

The Application Assembler uses the ejb-link element to indicate that the enterprise bean reference EmplRecord declared in the EmployeeService enterprise bean has been linked to the EmployeeRecord enterprise bean.

The following example illustrates using the ejb-link element to indicate an enterprise bean reference to the ProductEJB enterprise bean that is in the same Jakarta EE application unit but in a different ejb-jar file.

```
<session>
...
<ejb-name>OrderEJB</ejb-name>
<ejb-class>com.wombat.orders.OrderBean</ejb-class>
...
<ejb-ref>
<ejb-ref-name>ejb/Product</ejb-ref-name>
<ejb-ref-type>Session</ejb-ref-type>
<home>com.acme.orders.ProductHome</home>
<remote>com.acme.orders.Product</remote>
<ejb-link>../products/product.jar#ProductEJB</ejb-link>
</ejb-ref>
...
</session>
```

The following example illustrates using the ejb-link element to indicate an enterprise bean reference to the ShoppingCart enterprise bean that is in the same Jakarta EE application unit but in a different ejb-jar file. The reference was originally declared in the bean's code using an annotation. The Application Assembler provides only the link to the bean.

```
...
<ejb-ref>
    <ejb-ref-name>ShoppingService/myCart</ejb-ref-name>
    <ejb-link>product/ShoppingCart</ejb-link>
</ejb-ref>
...
```

The same effect can be obtained with the lookup-name element instead, using an appropriate JNDI name for the target bean.

```
...
<ejb-ref>
    <ejb-ref-name>ShoppingService/myCart</ejb-ref-name>
    <lookup-name>java:app/products/ShoppingCart</lookup-name>
</ejb-ref>
...
```

10.5.2.1. Overriding Rules

The following rules apply to how a deployment descriptor entry may override an EJB annotation:

• The relevant deployment descriptor entry is located based on the JNDI name used with the annotation (either defaulted or provided explicitly).

- The type specified in the deployment descriptor via the remote , local , remote-home , or local-home element and any bean referenced by the ejb-link element must be assignable to the type of the field or property or the type specified by the beanInterface element of the EJB annotation.
- The description, if specified, overrides the description element of the annotation.
- The injection target, if specified, must name exactly the annotated field or property method.

10.5.3. Deployer's Responsibility

The Deployer is responsible for the following:

- The Deployer must ensure that all the declared enterprise bean references are bound to the business interfaces, no-interface views, or home interfaces of enterprise beans that exist in the operational environment. For session beans, the Deployer may use the information provided by the Bean Provider in the mappedName element of the EJB annotation or the mapped-name element of the ejb-ref or ejb-local-ref deployment descriptor element in creating this binding. Access in the Global JNDI Namespace describes the syntax for session bean portable global JNDI names. The Deployer may also use, for example, the JNDI LinkRef mechanism to create a symbolic link to the actual JNDI name of the target enterprise bean.
- The Deployer must ensure that the target enterprise bean is type-compatible with the types declared for the enterprise bean reference. This means that the target enterprise bean must be of the type indicated by the use of the EJB annotation, by the ejb-ref-type element (if specified), and that the business interface, no-interface view, and/or home and component interfaces of the target enterprise bean must be Java type-compatible with the type of the injection target or the types declared in the enterprise bean reference.
- If an EJB annotation includes the beanName element or the ejb-ref or ejb-local-ref element includes the ejb-link element, the Deployer should bind the enterprise bean reference to the enterprise bean specified as the target.
- If an EJB annotation includes the lookup element or the the ejb-ref or ejb-local-ref element includes the lookup-name element, the Deployer should bind the enterprise bean reference to the enterprise bean specified as the target. It is an error for an enterprise bean reference declaration to include both an ejb-link and a lookup-name element.

The following example illustrates the use of the lookup-name element to bind an enterprise bean reference to a target enterprise bean in the operational environment. The reference was originally declared in the bean's code using an annotation. The target enterprise bean has ejb-name ShoppingCart and is deployed in the stand-alone module products.jar.

```
...
<ejb-ref>
    <ejb-ref-name>ShoppingService/myCart</ejb-ref-name>
    <lookup-name>java:global/products/ShoppingCart</lookup-name>
</ejb-ref>
```

10.5.4. Container Provider's Responsibility

The Container Provider must provide the deployment tools that allow the Deployer to perform the tasks described in the previous subsection. The deployment tools provided by the Container Provider must be able to process the information supplied in the ejb-ref and ejb-local-ref elements in the deployment descriptor.

At the minimum, the tools must be able to:

- Preserve the application assembly information in annotations or in the ejb-link elements by binding an enterprise bean reference to the business interface, no-interface view, or the home interface of the specified target bean.
- Inform the Deployer of any unresolved enterprise bean references, and allow him or her to resolve an enterprise bean reference by binding it to a specified compatible target bean.

10.6. Web Service References

Web service references allow the Bean Provider to refer to external web services. The web service references are special entries in the enterprise bean's environment. The Deployer binds the web service references to the web service classes or interfaces in the target operational environment.

The specification of web service references and their usage is defined in the *Jakarta XML Web Services* [4] and *Jakarta Enterprise Web Services* specifications[5].

See Sharing of Environment Entries for the name scoping rules of web service references.

The Enterprise Beans specification recommends, but does not require, that all references to web services be organized in the service subcontext of the bean's environment (i.e., in the java:comp/env/service JNDI context).

10.7. Resource Manager Connection Factory References

A resource manager connection factory is an object that is used to create connections to a resource manager. For example, an object that implements the javax.sql.DataSource interface is a resource manager connection factory for java.sql.Connection objects that implement connections to a database management system.

This section describes the metadata annotations and deployment descriptor elements that allow the enterprise bean code to refer to resource factories using logical names called *resource manager connection factory references*. The resource manager connection factory references are special entries in the enterprise bean's environment. The Deployer binds the resource manager connection factory references to the actual resource manager connection factories that are configured in the container. Because these resource manager connection factories allow the container to affect resource management, the connections acquired through the resource manager connection factory references are called *managed resources* (e.g., these resource manager connection factories allow the container to

implement connection pooling and automatic enlistment of the connection with a transaction).

10.7.1. Bean Provider's Responsibilities

This subsection describes the Bean Provider's view of locating resource factories and defines his or her responsibilities. The first subsection describes annotations for injecting references to resource manager connection factories; the second describes the API for accessing resource manager connection references; and the third describes syntax for declaring the resource manager connection references in a deployment descriptor.

10.7.1.1. Injection of Resource Manager Connection Factory References

A field or a method of an enterprise bean may be annotated with the Resource annotation. The name and type of the factory are as described above in Annotations for Environment Entries. The authenticationType and shareable elements of the Resource annotation may be used to control the type of authentication desired for the resource and the shareability of connections acquired from the factory, as described in the following sections.

The following code example illustrates how an enterprise bean uses annotations to declare resource manager connection factory references.

```
//The employee database.
@Resource
javax.sql.DataSource employeeAppDB;
...
public void changePhoneNumber(...) {
    ...
    // Invoke factory to obtain a resource. The security
    // principal for the resource is not given, and
    // therefore it will be configured by the Deployer.
    java.sql.Connection con = employeeAppDB.getConnection();
    ...
}
```

The same resource manager can be declared using the JNDI name of an entry to which the resource being defined will be bound.

```
// The customer database, looked up in the application environment.
@Resource(lookup="java:app/env/employeeAppDB")
javax.sql.DataSource employeeAppDB;
```

10.7.1.2. Programming Interfaces for Resource Manager Connection Factory References

The Bean Provider must use resource manager connection factory references to obtain connections to

resources as follows.

- Assign an entry in the enterprise bean's environment to the resource manager connection factory reference. (See Declaration of Resource Manager Connection Factory References in Deployment Descriptor for information on how resource manager connection factory references are declared in the deployment descriptor.)
- The Enterprise Beans specification recommends, but does not require, that all resource manager connection factory references be organized in the subcontexts of the bean's environment, using a different subcontext for each resource manager type. For example, all JDBC data source references might be declared in the java:comp/env/jdbc subcontext, and all Jakarta Messaging connection factories in the java:comp/env/jms subcontext. Also, all Jakarta® Mail connection factories might be declared in the java:comp/env/mail subcontext and all URL connection factories in the java:comp/env/mail subcontext and all URL connection factories in the java:comp/env/url subcontext. Note that resource manager connection factory references declared via annotations will not, by default, appear in any subcontext.
- Lookup the resource manager connection factory object in the enterprise bean's environment using the EJBContext lookup method or using the JNDI API.
- Invoke the appropriate method on the resource manager connection factory to obtain a connection to the resource. The factory method is specific to the resource type. It is possible to obtain multiple connections by calling the factory object multiple times.

The Bean Provider can control the shareability of the connections acquired from the resource manager connection factory. By default, connections to a resource manager are shareable across other enterprise beans in the application that use the same resource in the same transaction context. The Bean Provider can specify that connections obtained from a resource manager connection factory reference are not shareable by specifying the value of the shareable annotation element to false or the value of the res-sharing-scope deployment descriptor element to be Unshareable . The sharing of connections to a resource manager allows the container to optimize the use of connections and enables the container's use of local transaction optimizations.

The Bean Provider has two choices with respect to dealing with associating a principal with the resource manager access:

- Allow the Deployer to set up principal mapping or resource manager sign-on information. In this case, the enterprise bean code invokes a resource manager connection factory method that has no security-related parameters.
- Sign on to the resource manager from the bean code. In this case, the enterprise bean invokes the appropriate resource manager connection factory method that takes the sign-on information as method parameters.

The Bean Provider uses the authenticationType annotation element or the res-auth deployment descriptor element to indicate which of the two resource manager authentication approaches is used.

We expect that the first form (i.e., letting the Deployer set up the resource manager sign-on information) will be the approach used by most enterprise beans.

The following code sample illustrates obtaining a JDBC connection when the EJBContext lookup method is used.

```
@Resource(name="jdbc/EmployeeAppDB", type=javax.sql.DataSource)
@Stateless
public class EmployeeServiceBean implements EmployeeService {
@Resource
SessionContext ctx;
 public void changePhoneNumber(...) {
 . . .
// use context lookup to obtain resource manager
// connection factory
javax.sql.DataSource ds = (javax.sql.DataSource)
      ctx.lookup("jdbc/EmployeeAppDB");
// Invoke factory to obtain a connection. The security
// principal is not given, and therefore
// it will be configured by the Deployer.
java.sql.Connection con = ds.getConnection();
 . . .
}
}
```

The following code sample illustrates obtaining a JDBC connection when the JNDI APIs are used directly.

```
@Resource(name="jdbc/EmployeeAppDB", type=javax.sql.DataSource)
@Stateless
public class EmployeeServiceBean implements EmployeeService {
EJBContext ejbContext;
public void changePhoneNumber(...) {
 . . .
// obtain the initial JNDI context
Context initCtx = new InitialContext();
// perform JNDI lookup to obtain resource manager
 // connection factory
javax.sql.DataSource ds = (javax.sql.DataSource)
      initCtx.lookup("java:comp/env/jdbc/EmployeeAppDB");
// Invoke factory to obtain a connection. The security
// principal is not given, and therefore
// it will be configured by the Deployer.
java.sql.Connection con = ds.getConnection();
 . . .
}
}
```

10.7.1.3. Declaration of Resource Manager Connection Factory References in Deployment Descriptor

Although a resource manager connection factory reference is an entry in the enterprise bean's environment, the Bean Provider must not use an env-entry element to declare it.

Instead, if metadata annotations are not used, the Bean Provider must declare all the resource manager connection factory references in the deployment descriptor using the resource-ref elements. This allows the ejb-jar consumer (i.e. Application Assembler or Deployer) to discover all the resource manager connection factory references used by an enterprise bean. Deployment descriptor entries may also be used to specify injection of a resource manager connection factor reference into a bean.

See Section "Declaration of Resource Manager Connection Factory References in Deployment Descriptor" in the Jakarta EE Platform specification [18] for the description of the resource-ref element.

See Sharing of Environment Entries for the name scoping rules of resource manager connection factory references.

The type declaration allows the Deployer to identify the type of the resource manager connection factory.

Note that the indicated type is the Java type of the resource factory, not the Java type of the resource.

The following example is the declaration of resource manager connection factory references used by the EmployeeService enterprise bean illustrated in the previous subsection.

```
. . .
<enterprise-beans>
  <session>
    . . .
    <ejb-name>EmployeeService</ejb-name>
    <ejb-class>com.wombat.empl.EmployeeServiceBean</ejb-class>
    . . .
    <resource-ref>
      <description>
        A data source for the database in which
        the EmployeeService enterprise bean will
        record a log of all transactions.
      </description>
      <res-ref-name>jdbc/EmployeeAppDB</res-ref-name>
      <res-type>javax.sql.DataSource</res-type>
      <res-auth>Container</res-auth>
      <res-sharing-scope>Shareable</res-sharing-scope>
    </resource-ref>
    . . .
  </session>
</enterprise-beans>
. . .
```

The following example illustrates the declaration of Jakarta Messaging resource manager connection factory references.

```
. . .
<enterprise-beans>
  <session>
    . . .
    <resource-ref>
      <description>
        A queue connection factory used by the
        MySession enterprise bean to send
        notifications.
      </description>
      <res-ref-name>jms/qConnFactory</res-ref-name>
      <res-type>jakarta.jms.QueueConnectionFactory</res-type>
      <res-auth>Container</res-auth>
      <res-sharing-scope>Unshareable</res-sharing-scope>
    </resource-ref>
    . . .
  </session>
</enterprise-beans>
. . .
```

10.7.1.4. Standard Resource Manager Connection Factory Types

The Bean Provider must use the javax.sql.DataSource resource manager connection factory type for obtaining JDBC connections, and the jakarta.jms.ConnectionFactory, jakarta.jms.QueueConnectionFactory, or jakarta.jms.TopicConnectionFactory for obtaining Jakarta Messaging connections.

The Bean Provider must use the jakarta.mail.Session resource manager connection factory type for obtaining Jakarta Mail connections, and the java.net.URL resource manager connection factory type for obtaining URL connections.

It is recommended that the Bean Provider names JDBC data sources in the java:comp/env/jdbc subcontext, and Jakarta Messaging connection factories in the java:comp/env/jms subcontext. It is also recommended that the Bean Provider name all Jakarta Mail connection factories in the java:comp/env/mail subcontext, and all URL connection factories in the java:comp/env/url subcontext. Note that resource manager connection factory references declared via annotations will not, by default, appear in any subcontext.

Jakarta® Connectors [16] allows an enterprise bean to use the API described in this section to obtain resource objects that provide access to additional back-end systems.

10.7.2. Deployer's Responsibility

The Deployer uses deployment tools to bind the resource manager connection factory references to the actual resource factories configured in the target operational environment.

The Deployer must perform the following tasks for each resource manager connection factory reference declared in the metadata annotations or deployment descriptor:

- Bind the resource manager connection factory reference to a resource manager connection factory that exists in the operational environment. The Deployer may use, for example, the JNDI LinkRef mechanism to create a symbolic link to the actual JNDI name of the resource manager connection factory. The resource manager connection factory type must be compatible with the type declared in the source code or in the res-type element.
- Provide any additional configuration information that the resource manager needs for opening and managing the resource. The configuration mechanism is resource-manager specific, and is beyond the scope of this specification.
- If the value of the Resource annotation authenticationType element is AuthenticationType.CONTAINER or the deployment descriptor res-auth element is Container, the Deployer is responsible for configuring the sign-on information for the resource manager. This is performed in a manner specific to the Enterprise Beans container and resource manager; it is beyond the scope of this specification.

For example, if principals must be mapped from the security domain and principal realm used at the enterprise beans application level to the security domain and principal realm of the resource manager, the Deployer or System Administrator must define the mapping. The mapping is performed in a manner specific to the Enterprise Beans container and resource manager; it is beyond the scope of the current Enterprise Beans specification.

10.7.3. Container Provider Responsibility

The Container Provider is responsible for the following:

- Provide the deployment tools that allow the Deployer to perform the tasks described in the previous subsection.
- Provide the implementation of the resource manager connection factory classes for the resource managers that are configured with the Enterprise Beans container.
- If the Bean Provider sets the authenticationType element of the Resource annotation to AuthenticationType.APPLICATION or the res-auth deployment descriptor entry for a resource manager connection factory reference to Application, the container must allow the bean to perform explicit programmatic sign-on using the resource manager's API.
- If the Bean Provider sets the shareable element of the Resource annotation to false or sets the ressharing-scope deployment descriptor entry for a resource manager connection factory reference to Unshareable, the container must not attempt to share the connections obtained from the resource manager connection factory reference.^[73] If the Bean Provider sets the res-sharing-scope of a resource manager connection factory reference to Shareable or does not specify res-sharing-scope, the container must share the connections obtained from the resource manager connection factory according to the requirements defined in [18].
- The container must provide tools that allow the Deployer to set up resource manager sign-on

information for the resource manager references whose annotation element authenticationType is set to AuthenticationType.CONTAINER or whose res-auth deployment descriptor element element is set to Container. The minimum requirement is that the Deployer must be able to specify the user/password information for each resource manager connection factory reference declared by the enterprise bean, and the container must be able to use the user/password combination for user authentication when obtaining a connection to the resource by invoking the resource manager connection factory.

Although not required by the Enterprise Beans specification, we expect that containers will support some form of a single sign-on mechanism that spans the application server and the resource managers. The container will allow the Deployer to set up the resource managers such that the Enterprise Beans caller principal can be propagated (directly or through principal mapping) to a resource manager, if required by the application.

While not required by the Enterprise Beans specification, most Enterprise Beans Container Providers also provide the following features:

- A tool to allow the System Administrator to add, remove, and configure a resource manager for the Enterprise Beans server.
- A mechanism to pool connections to the resources for the enterprise beans and otherwise manage the use of resources by the container. The pooling must be transparent to the enterprise beans.

10.7.4. System Administrator's Responsibility

The System Administrator is typically responsible for the following:

• Add, remove, and configure resource managers in the Enterprise Beans server environment.

In some scenarios, these tasks can be performed by the Deployer.

10.8. Resource Environment References

This section describes the programming and deployment descriptor interfaces that allow the Bean Provider to refer to administered objects that are associated with resources (e.g., a Jakarta Connectors CCI InteractionSpec instance) by using "logical" names called *resource environment references*. Resource environment references are special entries in the enterprise bean's environment. The Deployer binds the resource environment references to administered objects in the target operational environment.

10.8.1. Bean Provider's Responsibilities

This subsection describes the Bean Provider's view and responsibilities with respect to resource environment references.

10.8.1.1. Injection of Resource Environment References

A field or a method of a bean may be annotated with the Resource annotation to request injection of a resource environment reference. The name and type of the resource environment reference are as described in Annotations for Environment Entries. The authenticationType and shareable elements of the Resource annotation must not be specified; resource environment entries are not shareable and do not require authentication. The use of the Resource annotation to declare a resource environment references only in that the type of a resource environment reference is not one of the Java language types used for simple environment references.

10.8.1.2. Resource Environment Reference Programming Interfaces

The Bean Provider must use resource environment references to locate administered objects that are associated with resources, as follows:

- Assign an entry in the enterprise bean's environment to the reference. (See Declaration of Resource Environment References in Deployment Descriptor for information on how resource environment references are declared in the deployment descriptor.)
- The Enterprise Beans specification recommends, but does not require, that all resource environment references be organized in the appropriate subcontext of the bean's environment for the resource type. Note that the resource environment references declared via annotations will not, by default, appear in any subcontext.
- Look up the administered object in the enterprise bean's environment using the EJBContext lookup method or the JNDI API.

10.8.1.3. Declaration of Resource Environment References in Deployment Descriptor

Although the resource environment reference is an entry in the enterprise bean's environment, the Bean Provider must not use a env-entry element to declare it. Instead, the Bean Provider must declare all references to administered objects associated with resources using either annotations in the bean's source code or the resource-env-ref elements of the deployment descriptor. This allows the ejb-jar consumer to discover all the resource environment references used by the enterprise bean. Deployment descriptor entries may also be used to specify injection of a resource environment reference into a bean.

See Section "Declaration of Resource Environment References in Deployment Descriptor" in the Jakarta EE Platform specification [18] for the description of the resource-env-ref element.

See Sharing of Environment Entries for the name scoping rules of resource environment references.

10.8.2. Deployer's Responsibility

The Deployer is responsible for the following:

• The Deployer must ensure that all the declared resource environment references are bound to

administered objects that exist in the operational environment. The Deployer may use, for example, the JNDI LinkRef mechanism to create a symbolic link to the actual JNDI name of the target object.

• The Deployer must ensure that the target object is type-compatible with the type declared for the resource environment reference. This means that the target object must be of the type indicated in the Resource annotation or the resource-env-ref-type element.

10.8.3. Container Provider's Responsibility

The Container Provider must provide the deployment tools that allow the Deployer to perform the tasks described in the previous subsection. The deployment tools provided by the Container Provider must be able to process the information supplied in the class file annotations and resource-env-ref elements in the deployment descriptor.

At the minimum, the tools must be able to inform the Deployer of any unresolved resource environment references, and allow him or her to resolve a resource environment reference by binding it to a specified compatible target object in the environment.

10.9. Message Destination References

This section describes the programming and deployment descriptor interfaces that allow the Bean Provider to refer to message destination objects by using "logical" names called *message destination references*. Message destination references are special entries in the enterprise bean's environment. The Deployer binds the message destination references to administered message destinations in the target operational environment.

10.9.1. Bean Provider's Responsibilities

This subsection describes the Bean Provider's view and responsibilities with respect to message destination references.

10.9.1.1. Injection of Message Destination References

A field or a method of a bean may be annotated with the **Resource** annotation to request injection of a message destination reference. The name and type of the resource environment reference are as described in Annotations for Environment Entries. The authenticationType and shareable elements of the **Resource** annotation must not be specified.

Note that when using the Resource annotation to declare a message destination reference it is not possible to link the reference to other references to the same message destination, or to specify whether the destination is used to produce or consume messages. The deployment descriptor entries described in Declaration of Message Destination References in Deployment Descriptor provide a way to associate multiple message destination reference is used to produce, consume, or both produce and consume messages, so that the entire message flow of an application may be specified. The

Application Assembler may use these message destination links to link together message destination references that have been declared using the **Resource** annotation. A message destination reference declared via the **Resource** annotation is assumed to be used to both produce and consume messages; this default may be overridden using a deployment descriptor entry.

The following example illustrates how an enterprise bean uses the **Resource** annotation to request injection of a message destination reference.

@Resource jakarta.jms.Queue stockQueue;

10.9.1.2. Message Destination Reference Programming Interfaces

The Bean Provider uses message destination references to locate message destinations, as follows.

- Assign an entry in the enterprise bean's environment to the reference. (See Declaration of Message Destination References in Deployment Descriptor for information on how message destination references are declared in the deployment descriptor.)
- The Enterprise Beans specification recommends, but does not require, that all message destination references be organized in the appropriate subcontext of the bean's environment for the messaging resource type (e.g. in the java:comp/env/jms JNDI context for Jakarta Messaging Destinations). Note that message destination references declared via annotations will not, by default, appear in any subcontext.
- Look up the destination in the enterprise bean's environment using the EJBContext lookup method or the JNDI APIs.

The following example illustrates how an enterprise bean uses a message destination reference to locate a Jakarta Messaging Destination.

```
@Resource(name="jms/StockQueue", type=jakarta.jms.Queue)
@Stateless
public class StockServiceBean implements StockService {
    @Resource
    SessionContext ctx;
    public void processStockInfo(...) {
    ...
    // Look up the Jakarta Messaging StockQueue in the environment.
    Object result = ctx.lookup("jms/StockQueue");
    // Convert the result to the proper type.
    jakarta.jms.Queue queue = (jakarta.jms.Queue)result;
    }
}
```

In the example, the Bean Provider of the StockServiceBean enterprise bean has assigned the environment entry jms/StockQueue as the message destination reference name to refer to a Jakarta Messaging queue.

If the JNDI APIs were used directly, the example would be as follows.

10.9.1.3. Declaration of Message Destination References in Deployment Descriptor

Although the message destination reference is an entry in the enterprise bean's environment, the Bean

Provider must not use a env-entry element to declare it. Instead, the Bean Provider should declare all references to message destinations using either the Resource annotation in the bean's code or the the message-destination-ref elements of the deployment descriptor. This allows the ejb-jar consumer to discover all the message destination references used by the enterprise bean. Deployment descriptor entries may also be used to specify injection of a message destination reference into a bean.

Each message-destination-ref element describes the requirements that the referencing enterprise bean has for the referenced destination. The message-destination-ref element contains optional description, message-destination-type, and message-destination-usage elements, and the mandatory message-destination-ref-name element.

The message-destination-ref-name element specifies the message destination reference name: its value is the environment entry name used in the enterprise bean code. The name of the message destination reference is relative to the java:comp/env context (e.g., the name should be jms/StockQueue rather than java:comp/env/jms/StockQueue).

The message-destination-type element specifies the expected type of the referenced destination. For example, in the case of a Jakarta Messaging Destination, its value might be jakarta.jms.Queue. The message-destination-type element is optional if an injection target is specified for the message destination reference; in this case the message-destination-type defaults to the type of the injection target.

The message-destination-usage element specifies whether messages are consumed from the message destination, produced for the destination, or both. If the message-destination-usage element is not specified, messages are assumed to be both consumed and produced.

See Sharing of Environment Entries for the name scoping rules of message destination references.

The following example illustrates the declaration of message destination references in the deployment descriptor.

```
. . .
<message-destination-ref>
 <description>
    This is a reference to a Jakarta Messaging queue used in processing Stock info
 </description>
 <message-destination-ref-name>
    jms/StockInfo
 </message-destination-ref-name>
 <message-destination-type>
    jakarta.jms.Queue
 </message-destination-type>
 <message-destination-usage>
    Produces
 </message-destination-usage>
</message-destination-ref>
. . .
```

10.9.2. Application Assembler's Responsibilities

By means of linking message consumers and producers to one or more common logical destinations specified in the deployment descriptor, the Application Assembler can specify the flow of messages within an application. The Application Assembler uses the message-destination element, the message-destination-link element of the message-destination-ref element, and the message-destination-link element of the message-destination references to a common logical destination.

The Application Assembler specifies the link between message consumers and producers as follows:

- The Application Assembler uses the message-destination element to specify a logical message destination within the application. The message-destination element defines a message-destination-name, which is used for the purpose of linking.
- The Application Assembler uses the message-destination-link element of the message-destinationref element of an enterprise bean that produces messages to link it to the target destination. The value of the message-destination-link element is the name of the target destination, as defined in the message-destination-name element of the message-destination element. The message-destination element can be in any module in the same Jakarta EE application as the referencing component. The Application Assembler uses the message-destination-usage element of the message-destinationref element to indicate that the referencing enterprise bean produces messages to the referenced destination.
- If the consumer of messages from the common destination is a message-driven bean, the Application Assembler uses the message-destination-link element of the message-driven element to reference the logical destination. If the Application Assembler links a message-driven bean to its source destination, he or she should use the message-destination-type element of the message-driven element to specify the expected destination type.

- If an enterprise bean is otherwise a message consumer, the Application Assembler uses the message-destination-link element of the message-destination-ref element of the enterprise bean that consumes messages to link to the common destination. In the latter case, the Application Assembler uses the message-destination-usage element of the message-destination-ref element to indicate that the enterprise bean consumes messages from the referenced destination.
- To avoid the need to rename message destinations to have unique names within an entire Jakarta EE application, the Application Assembler may use the following syntax in the message-destinationlink element of the referencing application component. The Application Assembler specifies the path name of the ejb-jar file containing the referenced message destination and appends the message-destination-name of the target destination separated from the path name by #. The path name is relative to the referencing application component jar file. In this manner, multiple destinations with the same message-destination-name may be uniquely identified.
- When linking message destinations, the Application Assembler must ensure that the consumers and producers for the destination require a message destination of the same or compatible type, as determined by the messaging system.

The following example illustrates the use of message destination linking in the deployment descriptor.

```
. . .
<enterprise-beans>
 <session>
    . . .
    <ejb-name>EmployeeService</ejb-name>
    <ejb-class>com.wombat.empl.EmployeeServiceBean</ejb-class>
    . . .
    <message-destination-ref>
      <message-destination-ref-name>
        jms/EmployeeReimbursements
      </message-destination-ref-name>
      <message-destination-type>
        jakarta.jms.Queue
      </message-destination-type>
      <message-destination-usage>
        Produces
      </message-destination-usage>
      <message-destination-link>
        ExpenseProcessingQueue
      </message-destination-link>
    </message-destination-ref>
 </session>
  . . .
 <message-driven>
   <ejb-name>ExpenseProcessing</ejb-name>
    <ejb-class>com.wombat.empl.ExpenseProcessingBean</ejb-class>
    <messaging-type>jakarta.jms.MessageListener</messaging-type>
```

```
. . .
    <message-destination-type>
      jakarta.jms.Queue
    </message-destination-type>
    <message-destination-link>
      ExpenseProcessingQueue
    </message-destination-link>
    . . .
 </message-driven>
  . . .
</enterprise-beans>
. . .
<assembly-descriptor>
  . . .
 <message-destination>
    <message-destination-name>
      ExpenseProcessingQueue
    </message-destination-name>
 </message-destination>
  . . .
</assembly-descriptor>
```

The Application Assembler uses the message-destination-link element to indicate that the message destination reference EmployeeReimbursement declared in the EmployeeService enterprise bean is linked to the ExpenseProcessing message-driven bean by means of the common destination ExpenseProcessingQueue.

The following example illustrates using the message-destination-link element to indicate an enterprise bean reference to the ExpenseProcessingQueue that is in the same Jakarta EE application unit but in a different ejb-jar file.

```
<session>
 <ejb-name>EmployeeService</ejb-name>
 <ejb-class>com.wombat.empl.EmployeeServiceBean</ejb-class>
  . . .
 <message-destination-ref>
    <message-destination-ref-name>
      jms/EmployeeReimbursements
    </message-destination-ref-name>
    <message-destination-type>
      jakarta.jms.Queue
   </message-destination-type>
    <message-destination-usage>
      Produces
    </message-destination-usage>
    <message-destination-link>
      finance.jar#ExpenseProcessingQueue
    </message-destination-link>
 </message-destination-ref>
</session>
```

10.9.3. Deployer's Responsibility

The Deployer is responsible for the following:

- The Deployer must ensure that all the declared message destination references are bound to destination objects that exist in the operational environment. The Deployer may use, for example, the JNDI LinkRef mechanism to create a symbolic link to the actual JNDI name of the target object.
- The Deployer must ensure that the target object is type-compatible with the type declared for the message destination reference.
- The Deployer must observe the message destination links specified by the Application Assembler.

10.9.4. Container Provider's Responsibility

The Container Provider must provide the deployment tools that allow the Deployer to perform the tasks described in the previous subsection. The deployment tools provided by the Container Provider must be able to process the information supplied in the message-destination-ref and message-destination-link elements in the deployment descriptor.

The tools must be able to inform the Deployer of the message flow between consumers and producers sharing common message destinations. The tools must also be able to inform the Deployer of any unresolved message destination references, and allow him or her to resolve a message destination reference by binding it to a specified compatible target object in the environment.

10.10. Persistence Unit References

This section describes the metadata annotations and deployment descriptor elements that allow the enterprise bean code to refer to the entity manager factory for a persistence unit using a logical name called a *persistence unit reference*. Persistence unit references are special entries in the enterprise bean's environment. The Deployer binds the persistence unit references to entity manager factories that are configured in accordance with the persistence.xml specification for the persistence unit, as described in the *Jakarta Persistence* specification[3].

10.10.1. Bean Provider's Responsibilities

This subsection describes the Bean Provider's view of locating the entity manager factory for a persistence unit and defines his or her responsibilities. The first subsection describes annotations for injecting references to an entity manager factory for a persistence unit; the second describes the API for accessing an entity manager factory using a persistence unit reference; and the third describes syntax for declaring persistence unit references in a deployment descriptor.

10.10.1.1. Injection of Persistence Unit References

A field or a method of an enterprise bean may be annotated with the PersistenceUnit annotation. The name element specifies the name under which the entity manager factory for the referenced persistence unit may be located in the JNDI naming context. The optional unitName element specifies the name of the persistence unit as declared in the persistence.xml file that defines the persistence unit.

The following code example illustrates how an enterprise bean uses annotations to declare persistence unit references.

```
@PersistenceUnit
EntityManagerFactory emf;
@PersistenceUnit(unitName="InventoryManagement")
EntityManagerFactory inventoryEMF;
```

10.10.1.2. Programming Interfaces for Persistence Unit References

The Bean Provider must use persistence unit references to obtain references to entity manager factories as follows:

- Assign an entry in the enterprise bean's environment to the persistence unit reference. (See Declaration of Persistence Unit References in Deployment Descriptor for information on how persistence unit references are declared in the deployment descriptor.)
- The Enterprise Beans specification recommends, but does not require, that all persistence unit references be organized in the java:comp/env/persistence subcontexts of the bean's environment.
- Lookup the entity manager factory for the persistence unit in the enterprise bean's environment

using the EJBContext lookup method or using the JNDI API.

The following code sample illustrates obtaining an entity manager factory when the EJBContext lookup method is used.

```
@PersistenceUnit(name="persistence/InventoryAppDB")
@Stateless
public class InventoryManagerBean implements InventoryManager {
    @Resource
    SessionContext ctx;
    public void updateInventory(...) {
    ...
    // use context lookup to obtain entity manager factory
    EntityManagerFactory emf = (EntityManagerFactory)
        ctx.lookup("persistence/InventoryAppDB");
    // use factory to obtain application-managed entity manager
    EntityManager em = emf.createEntityManager();
    ...
    }
}
```

The following code sample illustrates obtaining an entity manager factory when the JNDI APIs are used directly.

```
@PersistenceUnit(name="persistence/InventoryAppDB")
@Stateless
public class InventoryManagerBean implements InventoryManager {
EJBContext ejbContext;
 public void updateInventory(...) {
 . . .
// obtain the initial JNDI context
 Context initCtx = new InitialContext();
// perform JNDI lookup to obtain entity manager factory
 EntityManagerFactory emf = (EntityManagerFactory)
     initCtx.lookup("java:comp/env/persistence/InventoryAppDB");
// use factory to obtain application-managed entity manager
EntityManager em = emf.createEntityManager();
 . . .
 }
}
```

10.10.1.3. Declaration of Persistence Unit References in Deployment Descriptor

Although a persistence unit reference is an entry in the enterprise bean's environment, the Bean Provider must not use an env-entry element to declare it.

Instead, if metadata annotations are not used, the Bean Provider must declare all the persistence unit references in the deployment descriptor using the persistence-unit-ref elements. This allows the ejbjar consumer (i.e. Application Assembler or Deployer) to discover all the persistence unit references used by an enterprise bean. Deployment descriptor entries may also be used to specify injection of a persistence unit reference into a bean.

Each persistence-unit-ref element describes a single entity manager factory reference for the persistence unit. The persistence-unit-ref element consists of the optional description and persistence-unit-name elements, and the mandatory persistence-unit-ref-name element.

The persistence-unit-ref-name element contains the name of the environment entry used in the enterprise bean's code. The name of the environment entry is relative to the java:comp/env context (e.g., the name should be persistence/InventoryAppDB rather than java:comp/env/persistence/InventoryAppDB). The optional persistence-unit-name element is the name of the persistence unit, as specified in the persistence.xml file for the persistence unit.

The following example is the declaration of a persistence unit reference used by the InventoryManager enterprise bean illustrated in the previous subsection.

```
. . .
<enterprise-beans>
  <session>
    . . .
    <ejb-name>InventoryManagerBean</ejb-name>
    <eib-class>
      com.wombat.empl.InventoryManagerBean
    </ejb-class>
    . . .
    <persistence-unit-ref>
      <description>
        Persistence unit for the inventory management
        application.
      </description>
      <persistence-unit-ref-name>
        persistence/InventoryAppDB
      </persistence-unit-ref-name>
      <persistence-unit-name>
        InventoryManagement
      </persistence-unit-name>
    </persistence-unit-ref>
    . . .
  </session>
</enterprise-beans>
. . .
```

10.10.2. Application Assembler's Responsibilities

The Application Assembler can use the persistence-unit-name element in the deployment descriptor to specify a reference to a persistence unit. The Application Assembler (or Bean Provider) may use the following syntax in the persistence-unit-name element of the referencing application component to avoid the need to rename persistence units to have unique names within a Jakarta EE application. The Application Assembler specifies the path name of the root of the referenced persistence unit and appends the name of the persistence unit separated from the path name by **#**. The path name is relative to the referencing application component jar file. In this manner, multiple persistence units with the same persistence unit name may be uniquely identified when persistence unit names cannot be changed.

For example,

```
. . .
<enterprise-beans>
  <session>
    . . .
    <ejb-name>InventoryManagerBean</ejb-name>
    <ejb-class>
      com.wombat.empl.InventoryManagerBean
    </ejb-class>
    . . .
    <persistence-unit-ref>
      <description>
        Persistence unit for the inventory management
        application.
      </description>
      <persistence-unit-ref-name>
        persistence/InventoryAppDB
      </persistence-unit-ref-name>
      <persistence-unit-name>
        ../lib/inventory.jar#InventoryManagement
      </persistence-unit-name>
    </persistence-unit-ref>
    . . .
  </session>
</enterprise-beans>
. . .
```

The Application Assembler uses the persistence-unit-name element to link the persistence unit name InventoryManagement declared in the InventoryManagerBean to the persistence unit named InventoryManagement defined in inventory.jar.

10.10.2.1. Overriding Rules

The following rules apply to how a deployment descriptor entry may override a PersistenceUnit annotation:

The relevant deployment descriptor entry is located based on the JNDI name used with the annotation (either defaulted or provided explicitly).

The persistence-unit-name overrides the unitName element of the annotation. The Application Assembler or Deployer should exercise caution in changing this value, if specified, as doing so is likely to break the application.

The injection target, if specified, must name exactly the annotated field or property method.

10.10.3. Deployer's Responsibility

The Deployer uses deployment tools to bind a persistence unit reference to the actual entity manager factory configured for the persistence in the target operational environment.

The Deployer must perform the following tasks for each persistence unit reference declared in the metadata annotations or deployment descriptor:

- Bind the persistence unit reference to an entity manager factory configured for the persistence unit that exists in the operational environment. The Deployer may use, for example, the JNDI LinkRef mechanism to create a symbolic link to the actual JNDI name of the entity manager factory.
- If the persistence unit name is specified, the Deployer should bind the persistence unit reference to the entity manager factory for the persistence unit specified as the target.
- Provide any additional configuration information that the entity manager factory needs for managing the persistence unit, as described in [3].

10.10.4. Container Provider Responsibility

The Enterprise Beans Container Provider is responsible for the following:

- Provide the deployment tools that allow the Deployer to perform the tasks described in the previous subsection.
- Provide the implementation of the entity manager factory classes for the persistence units that are configured with the Enterprise Beans container. The implementation of the entity manager factory classes may be provided by the container directly or by the container in conjunction with a third-party persistence provider, as described in [3].

10.10.5. System Administrator's Responsibility

The System Administrator is typically responsible for the following:

• Add, remove, and configure entity manager factories in the Enterprise Beans server environment.

In some scenarios, these tasks can be performed by the Deployer.

10.11. Persistence Context References

This section describes the metadata annotations and deployment descriptor elements that allow the enterprise bean code to refer to a container-managed entity manager of a specified persistence context type using a logical name called a *persistence context reference*. Persistence context references are special entries in the enterprise bean's environment. The Deployer binds the persistence context references to container-managed entity managers for persistence contexts of the specified type and configured in accordance with their persistence unit, as described in the *Jakarta Persistence* specification[3].

10.11.1. Bean Provider's Responsibilities

This subsection describes the Bean Provider's view of locating container-managed entity managers and defines his or her responsibilities. The first subsection describes annotations for injecting references to container-managed entity managers; the second describes the API for accessing references to container-managed entity managers; and the third describes syntax for declaring these references in a deployment descriptor.

10.11.1.1. Injection of Persistence Context References

A field or a method of an enterprise bean may be annotated with the PersistenceContext annotation. The name element specifies the name under which a container-managed entity manager for the referenced persistence unit may be located in the JNDI naming context. The optional unitName element specifies the name of the persistence unit as declared in the persistence.xml file that defines the persistence unit. The optional type element specifies whether a transaction-scoped or extended persistence context is to be used. If the type is not specified, a transaction-scoped persistence context will be used. References to container-managed entity managers with extended persistence contexts can only be injected into stateful session beans. The optional properties element specifies configuration properties to be passed to the persistence provider when the entity manager is created.

The following code example illustrates how an enterprise bean uses annotations to declare persistence context references.

@PersistenceContext(type=EXTENDED)
EntityManager em;

10.11.1.2. Programming Interfaces for Persistence Context References

The Bean Provider must use persistence context references to obtain references to a containermanaged entity manager configured for a persistence unit as follows:

- Assign an entry in the enterprise bean's environment to the persistence context reference. (See Declaration of Persistence Context References in Deployment Descriptor for information on how persistence context references are declared in the deployment descriptor.)
- The Enterprise Beans specification recommends, but does not require, that all persistence context references be organized in the java:comp/env/persistence subcontexts of the bean's environment.
- Lookup the container-managed entity manager for the persistence unit in the enterprise bean's environment using the EJBContext lookup method or using the JNDI API.

The following code sample illustrates obtaining an entity manager for a persistence context when the EJBContext lookup method is used.

```
@PersistenceContext(name="persistence/InventoryAppMgr")
@Stateless
public class InventoryManagerBean implements InventoryManager {
    @Resource
    SessionContext ctx;
    public void updateInventory(...) {
    ...
    // use context lookup to obtain container-managed entity manager
    EntityManager em = (EntityManager)
        ctx.lookup("persistence/InventoryAppMgr");
    ...
    }
}
```

The following code sample illustrates obtaining an entity manager when the JNDI APIs are used directly.

```
@PersistenceContext(name="persistence/InventoryAppMgr")
@Stateless
public class InventoryManagerBean implements InventoryManager {
    EJBContext ejbContext;
    public void updateInventory(...) {
    ...
    // obtain the initial JNDI context
    Context initCtx = new InitialContext();
    // perform JNDI lookup to obtain container-managed entity manager
    EntityManager em = (EntityManager)
        initCtx.lookup("java:comp/env/persistence/InventoryAppMgr");
    ...
    }
}
```

10.11.1.3. Declaration of Persistence Context References in Deployment Descriptor

Although a persistence context reference is an entry in the enterprise bean's environment, the Bean Provider must not use an env-entry element to declare it.

Instead, if metadata annotations are not used, the Bean Provider must declare all the persistence context references in the deployment descriptor using the persistence-context-ref elements. This allows the ejb-jar consumer (i.e. Application Assembler or Deployer) to discover all the persistence

context references used by an enterprise bean. Deployment descriptor entries may also be used to specify injection of a persistence context reference into a bean.

Each persistence-context-ref element describes a single container-managed entity manager reference. The persistence-context-ref element consists of the optional description, persistence-unit-name, persistence-context-type, persistence-context-synchronization, and persistence-property elements, and the mandatory persistence-context-ref-name element.

The persistence-context-ref-name element contains the name of the environment entry used in the enterprise bean's code. The name of the environment entry is relative to the java:comp/env context should persistence/InventoryAppMgr (e.g., the name be rather than java:comp/env/persistence/InventoryAppMgr). The persistence-unit-name element is the name of the persistence unit, as specified in the persistence.xml file for the persistence unit. The persistencecontext-type element specifies whether a transaction-scoped or extended persistence context is to be used. Its value is either Transaction or Extended. If the persistence context type is not specified, a transaction-scoped persistence context will be used. The optional persistence-context-synchronization element specifies whether the persistence context is automatically synchronized with the current transaction. Its value is either Synchronized or Unsynchronized. If the persistence context synchronization is not specified, the persistence context will be automatically synchronized. The optional persistence-property elements specify configuration properties that are passed to the persistence provider when the entity manager is created.

The following example is the declaration of a persistence context reference used by the InventoryManager enterprise bean illustrated in the previous subsection.

```
. . .
<enterprise-beans>
 <session>
    . . .
   <ejb-name>InventoryManagerBean</ejb-name>
    <ejb-class>
     com.wombat.empl.InventoryManagerBean
   </ejb-class>
    . . .
    <persistence-context-ref>
     <description>
       Persistence context for the inventory management
       application.
     </description>
     <persistence-context-ref-name>
       persistence/InventoryAppMgr
     <persistence-unit-name>
       InventoryManagement
     </persistence-unit-name>
    </persistence-context-ref>
    . . .
 </session>
</enterprise-beans>
. . .
```

10.11.2. Application Assembler's Responsibilities

The Application Assembler can use the persistence-unit-name element in the deployment descriptor to specify a reference to a persistence unit using the syntax described in Application Assembler's Responsibilities. In this manner, multiple persistence units with the same persistence unit name may be uniquely identified when persistence unit names cannot be changed.

For example,

```
. . .
<enterprise-beans>
 <session>
    . . .
   <ejb-name>InventoryManagerBean</ejb-name>
   <ejb-class>
      com.wombat.empl.InventoryManagerBean
   </ejb-class>
    . . .
    <persistence-context-ref>
      <description>
       Persistence context for the inventory management
        application.
      </description>
      <persistence-context-ref-name>
        persistence/InventoryAppMgr
      </persistence-context-ref-name>
      <persistence-unit-name>
        ../lib/inventory.jar#InventoryManagement
      </persistence-unit-name>
   . . .
 </session>
</enterprise-beans>
. . .
```

The Application Assembler uses the persistence-unit-name element to link the persistence unit name InventoryManagement declared in the InventoryManagerBean to the persistence unit named InventoryManagement defined in inventory.jar.

10.11.2.1. Overriding Rules

The following rules apply to how a deployment descriptor entry may override a PersistenceContext annotation:

- The relevant deployment descriptor entry is located based on the JNDI name used with the annotation (either defaulted or provided explicitly).
- The persistence-unit-name overrides the unitName element of the annotation. The Application Assembler or Deployer should exercise caution in changing this value, if specified, as doing so is likely to break the application.
- The persistence-context-type, if specified, overrides the type element of the annotation. In general, the Application Assembler or Deployer should never change the value of this element, as doing so is likely to break the application.
- The persistence-context-synchronization, if specified, overrides the synchronization element of the

annotation. In general, the Application Assembler or Deployer should never change the value of this element, as doing so is likely to break the application.

- Any persistence-property elements are added to those specified by the PersistenceContext annotation. If the name of a specified property is the same as one specified by the PersistenceContext annotation, the value specified in the annotation is overridden.
- The injection target, if specified, must name exactly the annotated field or property method.

10.11.3. Deployer's Responsibility

The Deployer uses deployment tools to bind a persistence context reference to the container-managed entity manager for the persistence context of the specified type and configured for the persistence unit in the target operational environment.

The Deployer must perform the following tasks for each persistence context reference declared in the metadata annotations or deployment descriptor:

- Bind the persistence context reference to a container-managed entity manager for a persistence context of the specified type and configured for the persistence unit as specified in the persistence.xml file for the persistence unit that exists in the operational environment. The Deployer may use, for example, the JNDI LinkRef mechanism to create a symbolic link to the actual JNDI name of the entity manager.
- If the persistence unit name is specified, the Deployer should bind the persistence context reference to an entity manager for the persistence unit specified as the target.
- Provide any additional configuration information that the entity manager factory needs for creating such an entity manager and for managing the persistence unit, as described in [3].

10.11.4. Container Provider Responsibility

The Enterprise Beans Container Provider is responsible for the following:

- Provide the deployment tools that allow the Deployer to perform the tasks described in the previous subsection.
- Provide the implementation of the entity manager classes for the persistence units that are configured with the Enterprise Beans container. This implementation may be provided by the container directory or by the container in conjunction with a third-party persistence provider, as described in [3].

10.11.5. System Administrator's Responsibility

The System Administrator is typically responsible for the following:

• Add, remove, and configure entity manager factories in the Enterprise Beans server environment.

In some scenarios, these tasks can be performed by the Deployer.

10.12. UserTransaction Interface

The container must make the UserTransaction interface available to the enterprise beans that are allowed to use this interface (only session and message-driven beans with bean-managed transaction demarcation are allowed to use this interface) either through injection using the Resource annotation or in JNDI under the name java:comp/UserTransaction, in addition to through the EJBContext interface. The authenticationType and shareable elements of the Resource annotation must not be specified.

The container must not make the UserTransaction interface available to the enterprise beans that are not allowed to use this interface. The container should throw javax.naming.NameNotFoundException if an instance of an enterprise bean that is not allowed to use the UserTransaction interface attempts to look up the interface in JNDI using the JNDI APIs.

The following example illustrates how an enterprise bean acquires and uses a UserTransaction object via injection.

```
@Resource
UserTransaction tx;
....
public void updateData(...) {
....
// Start a transaction.
tx.begin();
....
// Perform transactional operations on data.
....
// Commit the transaction.
tx.commit();
....
}
```

The following code example

```
public MySessionBean implements SessionBean {
    ...
    public someMethod() {
    ...
    Context initCtx = new InitialContext();
    UserTransaction utx = (UserTransaction)initCtx.lookup(
        "java:comp/UserTransaction");
    utx.begin();
    ...
    utx.commit();
    }
    ....
}
```

is functionally equivalent to

```
public MySessionBean implements SessionBean {
    ...
    SessionContext ctx;
    ...
    public someMethod() {
    UserTransaction utx = ctx.getUserTransaction();
    utx.begin();
    ...
    utx.commit();
    }
    ...
}
```

A UserTransaction object reference may also be declared in a deployment descriptor in the same way as a resource environment reference. Such a deployment descriptor entry may be used to specify injection of a UserTransaction object.

10.12.1. Bean Provider's Responsibility

The Bean Provider is responsible for requesting injection of a UserTransaction object using a Resource annotation or for using the defined name to lookup the UserTransaction object.

10.12.2. Container Provider's Responsibility

The Container Provider is responsible for providing an appropriate UserTransaction object as required by this specification.

10.13. ORB References

Enterprise beans that need to make use of the CORBA ORB to perform certain operations can find an appropriate object implementing the ORB interface by requesting injection of an ORB object or by looking up the JNDI name java:comp/ORB. Any such reference to an ORB object is only valid within the bean instance that performed the lookup.

The following example illustrates how an application component acquires and uses an ORB object via injection.

```
@Resource
ORB orb;
public void method(...) {
   ...
   // Get the POA to use when creating object references.
   POA rootPOA = (POA)orb.resolve_initial_references("RootPOA");
   ...
}
```

The following example illustrates how an enterprise bean acquires and uses an ORB object using a JNDI lookup.

```
public void method(...) {
...
// Obtain the default initial JNDI context.
Context initCtx = new InitialContext();
// Look up the ORB object.
ORB orb = (ORB)initCtx.lookup("java:comp/ORB");
// Get the POA to use when creating object references.
POA rootPOA = (POA)orb.resolve_initial_references("RootPOA");
...
}
```

An ORB reference may also be declared in a deployment descriptor in the same way as a resource manager connection factory reference. Such a deployment descriptor entry may be used to specify injection of an ORB object.

The ORB instance available under the JNDI name java:comp/ORB may always be a shared instance. By default, the ORB instance injected into an enterprise bean or declared via a deployment descriptor entry may also be a shared instance. However, the application may set the shareable element of the Resource annotation to false, or may set the res-sharing-scope element in the deployment descriptor to

Unshareable, to request a non-shared ORB instance.

10.13.1. Bean Provider's Responsibility

The Bean Provider is responsible for requesting injection of the ORB object using the Resource annotation, or using the defined name to look up the ORB object. If the shareable element of the Resource annotation is set to false, the ORB object injected will not be the shared instance used by other components in the application but instead will be a private ORB instance used only by the given component.

10.13.2. Container Provider's Responsibility

The Container Provider is responsible for providing an appropriate ORB object as required by this specification.

10.14. TimerService References

The container must make the TimerService interface available either through injection using the Resource annotation or in JNDI under the name java:comp/TimerService, in addition to through the EJBContext interface. The authenticationType and shareable elements of the Resource annotation must not be specified.

A TimerService object reference may also be declared in a deployment descriptor in the same way as a resource environment reference. Such a deployment descriptor entry may be used to specify injection of a TimerService object.

10.14.1. Bean Provider's Responsibility

The Bean Provider is responsible for requesting injection of a TimerService object using a Resource annotation, or using the defined name to lookup the TimerService object.

10.14.2. Container Provider's Responsibility

The Container Provider is responsible for providing an appropriate TimerService object as required by this specification.

10.15. EJBContext References

The container must make a component's EJBContext interface available either through injection using the Resource annotation or in JNDI under the name java:comp/EJBContext. The authenticationType and shareable elements of the Resource annotation must not be specified.

An EJBContext object reference may also be declared in a deployment descriptor in the same way as a resource environment reference. Such a deployment descriptor entry may be used to specify injection of an EJBContext object.

10.15.1. Bean Provider's Responsibility

The Bean Provider is responsible for requesting injection of an EJBContext object using a Resource annotation or using the defined name to lookup the EJBContext object.

EJBContext objects accessed through the naming environment are only valid within the bean instance that performed the lookup.

10.15.2. Container Provider's Responsibility

The Container Provider is responsible for providing an appropriate EJBContext object to the referencing component. The object returned must be of the appropriate specific type for the bean requesting injection or performing the lookup—that is, the Container Provider must return an instance of the SessionContext interface to referencing session beans and an instance of the MessageDrivenContext interface to message-driven beans.

Independent of the singleton session bean's concurrency management type, the Container Provider must ensure concurrent access to the SessionContext object to be thread-safe.

10.16. Support for Other Resources and Configuration Parameters

The container must follow the requirements for all other resources and configuration parameters specified in the Jakarta EE Platform specification [18].

[69] The term "resource" is used generically in this chapter to refer to these other environment entries as resources as well. Resources in the non-generic sense are described in Resource Manager Connection Factory References.

[70] Component contract and client view of entity beans are described in the Enterprise Beans Optional Features document[2].

[71] Component contract and client view of entity beans are described in the Enterprise Beans Optional Features document [2].

[72] The Bean Provider may also use this syntax in the beanName element of the EJB annotation.

[73] Connections obtained from the same resource manager connection factory through a different resource manager connection factory reference may be shareable.

Chapter 11. Security Management

This chapter defines the Enterprise Beans architecture's support for security management.

11.1. Overview

We set the following goals for the security management in the Enterprise Beans architecture:

- Lessen the burden of the application developer (i.e. the Bean Provider) for securing the application by allowing greater coverage from more qualified Enterprise Beans roles. The Container Provider provides the implementation of the security infrastructure; the Deployer and System Administrator define the security policies.
- Allow the security policies to be set by the Application Assembler or Deployer.
- Allow the enterprise bean applications to be portable across multiple Enterprise Beans servers that use different security mechanisms.

The Enterprise Beans architecture encourages the Bean Provider to implement the enterprise bean class without hard-coding the security policies and mechanisms into the business methods. In most cases, the enterprise bean's business methods should not contain any security-related logic. This allows the Deployer to configure the security policies for the application in a way that is most appropriate for the operational environment of the enterprise.

To make the Deployer's task easier, the Bean Provider or the Application Assembler (which could be the same party as the Bean Provider) may define *security roles* for an application composed of one or more enterprise beans. A security role is a semantic grouping of permissions that a given type of users of the application must have in order to successfully use the application. The Bean Provider can define declaratively using metadata annotations or the deployment descriptor the *method permissions* for each security role. The Applications Assembler can define, augment, or override the method permissions using the deployment descriptor. A method permission is a permission to invoke a specified group of methods of an enterprise bean's business interface, no-interface view, home interface, component interface, and/or web service endpoint. The security roles defined by the Bean Provider or the Application Assembler present a simplified security view of the enterprise beans application to the Deployer—the Deployer's view of the application's security requirements is the small set of security roles rather than a large number of individual methods.

The security principal under which a method invocation is performed is typically that of the component's caller. By specifying a run-as identity, however, it is possible to specify that a different principal be substituted for the execution of the methods of the bean's business interface, no-interface view, home interface, component interface, and/or web service endpoint and any methods of other enterprise beans that the bean may call.

This determines whether the caller principal is propagated from the caller to the callee—that is, whether the called enterprise bean will see the same returned value of the EJBContext.getCallerPrincipal as the calling enterprise bean—or whether a security principal that has

been assigned to the specified security role will be used for the execution of the bean's methods and will be visible as the caller principal in the bean's callee.

The Bean Provider can use metadata annotations or the deployment descriptor to specify whether the caller's security identity or a run-as security identity should be used for the execution of the bean's methods.

- By default, the caller principal will be propagated as the caller identity. The Bean Provider can use the RunAs annotation to specify that a security principal that has been assigned to a specified security role be used instead. See Specification of Security Identities in the Deployment Descriptor.
- If the deployment descriptor is used to specify the security principal, the Bean Provider or the Application Assembler can use the security-identity deployment descriptor element to specify the security identity. If the security-identity deployment descriptor element is not specified and if a run-as identity has not been specified by the use of the RunAs annotation or if use-caller-identity is specified as the value of the security-identity element, the caller principal is propagated from the caller to the callee. If the run-as element is specified, a security principal that has been assigned to the specified security role will be used. The Application Assembler is permitted to override a security identity value set or defaulted by the Bean Provider.

The Deployer is responsible for assigning principals, or groups of principals, which are defined in the target operational environment, to the security roles defined by the Bean Provider or Application Assembler. The Deployer is also responsible for assigning principals for the run-as identities specified. The Deployer is further responsible for configuring other aspects of the security management of the enterprise beans, such as principal mapping for inter-enterprise bean calls, and principal mapping for resource manager access.

At runtime, a client will be allowed to invoke a business method only if the principal associated with the client call has been assigned by the Deployer to have at least one security role that is allowed to invoke the business method or if the Bean Provider or Application Assembler has specified that security authorization is not to be checked for the method (i.e., that all roles, including any unauthenticated roles, are permitted). See Method Permissions.

The Container Provider is responsible for enforcing the security policies at runtime, providing the tools for managing security at runtime, and providing the tools used by the Deployer to manage security during deployment.

Because not all security policies can be expressed declaratively, the Enterprise Beans architecture provides a simple programmatic interface that the Bean Provider may use to access the security context from the business methods.

The following sections define the responsibilities of the individual Enterprise Beans roles with respect to security management.

11.2. Bean Provider's Responsibilities

This section defines the Bean Provider's perspective of the Enterprise Beans architecture support for security, and defines his or her responsibilities. In addition, the Bean Provider may define the security roles for the application, as defined in Responsibilities of the Bean Provider and/or Application Assembler.

11.2.1. Invocation of Other Enterprise Beans

An enterprise bean business method can invoke another enterprise bean via the other bean's business interface, no-interface view, or home or component interface. The Enterprise Beans architecture provides no programmatic interfaces for the invoking enterprise bean to control the principal passed to the invoked enterprise bean.

The management of caller principals passed on inter-enterprise bean invocations (i.e. principal delegation) is set up by the Deployer and System Administrator in a container-specific way. The Bean Provider and Application Assembler should describe all the requirements for the caller's principal management of inter-enterprise bean invocations as part of the description.

11.2.2. Resource Access

Resource Manager Connection Factory References defines the protocol for accessing resource managers, including the requirements for security management.

11.2.3. Access of Underlying OS Resources

The Enterprise Beans architecture does not define the operating system principal under which enterprise bean methods execute. Therefore, the Bean Provider cannot rely on a specific principal for accessing the underlying OS resources, such as files. (See System Principal for the reasons behind this rule.)

We believe that most enterprise business applications store information in resource managers such as relational databases rather than in resources at the operating system levels. Therefore, this rule should not affect the portability of most enterprise beans.

11.2.4. Programming Style Recommendations

The Bean Provider should neither implement security mechanisms nor hard-code security policies in the enterprise beans' business methods. Rather, the Bean Provider should rely on the security mechanisms provided by the Enterprise Beans container.

The Bean Provider can use metadata annotations and/or the deployment descriptor to convey securityrelated information to the Deployer. The information helps the Deployer to set up the appropriate security policy for the enterprise bean application.

11.2.5. Programmatic Access to Caller's Security Context

Note: In general, security management should be enforced by the container in a manner that is transparent to the enterprise beans' business methods. The security API described in this section should be used only in the less frequent situations in which the enterprise bean business methods need to access the security context information.

The jakarta.ejb.EJBContext interface provides two methods that allow the Bean Provider to access security information about the enterprise bean's caller.

```
public interface jakarta.ejb.EJBContext {
    ...
    //
    // The following two methods allow the Enterprise Beans class
    // to access security information.
    //
    java.security.Principal getCallerPrincipal();
    boolean isCallerInRole(String roleName);
}
```

The Bean Provider can invoke the getCallerPrincipal and isCallerInRole methods only in the enterprise bean's business methods as specified in Operations Allowed in the Methods of a Stateful Session Bean, Operations Allowed in the Methods of a Stateless Session Bean, Operations Allowed in the Methods of a Message-Driven Bean, Operations Allowed in the Methods of Entity Class in Container-Managed Persistence, and Operations Allowed in the Methods of Entity Class in Bean-Managed Persistence. If they are otherwise invoked when no security context exists, they should throw the java.lang.IllegalStateException runtime exception.

11.2.5.1. Use of getCallerPrincipal

The purpose of the getCallerPrincipal method is to allow the enterprise bean methods to obtain the current caller principal's name. The methods might, for example, use the name as a key to information in a database.

An enterprise bean can invoke the getCallerPrincipal method to obtain a java.security.Principal interface representing the current caller. The enterprise bean can then obtain the distinguished name of the caller principal using the getName method of the java.security.Principal interface. If the security identity has not been established, getCallerPrincipal returns the container's representation of the unauthenticated identity.

Note that getCallerPrincipal returns the principal that represents the caller of the enterprise bean, not the principal that corresponds to the run-as security identity for the bean, if any.

The meaning of the *current caller*, the Java class that implements the java.security.Principal

interface, and the realm of the principals returned by the getCallerPrincipal method depend on the operational environment and the configuration of the application.

An enterprise may have a complex security infrastructure that includes multiple security domains. The security infrastructure may perform one or more mapping of principals on the path from an Enterprise Beans caller to the Enterprise Beans object. For example, an employee accessing his or her company over the Internet may be identified by a userid and password (basic authentication), and the security infrastructure may authenticate the principal and then map the principal to a Kerberos principal that is used on the enterprise's intranet before delivering the method invocation to the Enterprise Beans object. If the security infrastructure performs principal mapping, the getCallerPrincipal method returns the principal that is the result of the mapping, not the original caller principal. (In the previous example, getCallerPrincipal would return the Kerberos principal.) The management of the security infrastructure, such as principal mapping, is performed by the System Administrator role; it is beyond the scope of the Enterprise Beans specification.

The following code sample illustrates the use of the getCallerPrincipal() method.

```
@Stateless
public class EmployeeServiceBean implements EmployeeService {
    @Resource
    SessionContext ctx;
    @PersistenceContext
    EntityManager em;
    public void changePhoneNumber(...) {
        // obtain the caller principal.
        callerPrincipal = ctx.getCallerPrincipal();
        // obtain the caller principal's name.
        callerKey = callerPrincipal.getName();
        // use callerKey as primary key to find EmployeeRecord
        EmployeeRecord myEmployeeRecord =
            em.find(EmployeeRecord.class, callerKey);
        // update phone number
        myEmployeeRecord.setPhoneNumber(...);
        . . .
    }
}
```

In the previous example, the enterprise bean obtains the principal name of the current caller and uses it as the primary key to locate an EmployeeRecord entity. This example assumes that application has

been deployed such that the current caller principal contains the primary key used for the identification of employees (e.g., employee number).

11.2.5.2. Use of isCallerInRole

The main purpose of the isCallerInRole(String roleName) method is to allow the Bean Provider to code the security checks that cannot be easily defined declaratively in the deployment descriptor using method permissions. Such a check might impose a role-based limit on a request, or it might depend on information stored in the database.

The enterprise bean code can use the isCallerInRole method to test whether the current caller has been assigned to a given security role. Security roles are defined by the Container, Bean Provider or the Application Assembler (see Security Roles), and are assigned to principals or principal groups that exist in the operational environment by the Deployer.

The enterprise bean code can also use the isCallerInRole method to test whether the current caller has been authenticated; and without further consideration of whether the authenticated caller has been assigned to one or more specific security roles. To perform this test, the code passes the value "**" as the argument to the isCallerInRole method. As is the case with all calls to the isCallerInRole method, the run-time return value of the call will depend on the security role linked to the reference (as defined in Linking Security Role References to Security Roles) and on the principal-to-role mapping configured for the linked role (as defined in Assignment of Security Roles).

Note that isCallerInRole(String roleName) tests the principal that represents the caller of the enterprise bean, not the principal that corresponds to the run-as security identity for the bean, if any.

The following code sample illustrates the use of the isCallerInRole(String roleName) method.

```
@Stateless
public class PayrollBean implements Payroll {
    @Resource
    SessionContext ctx;
    public void updateEmployeeInfo(EmplInfo info) {
        oldInfo = ... read from database;
        // The salary field can be changed only by callers
        // who have the security role "payroll"
        if (info.salary != oldInfo.salary &&
            !ctx.isCallerInRole("payroll")) {
            throw new SecurityException(...);
        }
        . . .
    }
    . . .
}
```

11.2.5.3. Declaration of Security Roles Referenced from the Bean's Code

The Bean Provider is responsible for declaring all names that may be used to reference security roles from the enterprise bean code. The names of security roles defined in the deployment descriptor or used in the RolesAllowed annotation are implicitly declared. The Bean Provider is responsible for using either the DeclareRoles annotation or the security-role-ref elements of the deployment descriptor to declare all such names that are not implicitly declared.

The DeclareRoles annotation is specified on a bean class, where it serves to declare the names of (otherwise undeclared) roles that may be tested by calling isCallerInRole from within the methods of the annotated class. Declaring the security roles allows the Bean Provider, Application Assembler, or Deployer to link security role names used in the code to the security roles defined for an assembled application. In the absence of this linking step, any security role name as used in the code will be assumed to correspond to a security role of the same name.

When the Bean Provider uses the DeclareRoles annotation to declare the name of a role used as a parameter to the isCallerInRole(String roleName) method, the declared name must be the same as the parameter value. The Bean Provider may optionally provide a description of the named security roles in the description element of the DeclareRoles annotation.

In the following example, the DeclareRoles annotation is used to indicate that the enterprise bean AardvarkPayroll makes the security check using isCallerInRole("payroll") in its business method.

```
@DeclareRoles("payroll")
@Stateless
public class PayrollBean implements Payroll {
    @Resource
    SessionContext ctx;
    public void updateEmployeeInfo(EmplInfo info) {
        oldInfo = ... read from database;
        // The salary field can be changed only by callers
        // who have the security role "payroll"
        if (info.salary != oldInfo.salary &&
            !ctx.isCallerInRole("payroll")) {
            throw new SecurityException(...);
        }
        . . .
    }
    . . .
}
```

The Bean Provider must use the security-role-ref elements of the deployment descriptor to declare any security roles referenced in the code and not otherwise declared. The security-role-ref elements are defined as follows:

- Declare the name of the security role using the role-name element. The name must be the security role name that is used as a parameter to the isCallerInRole(String roleName) method.
- Optionally provide a description of the security role in the description element.

The following example illustrates how an enterprise bean's references to security roles are declared in the deployment descriptor.

```
. . .
<enterprise-beans>
    . . .
    <session>
        <ejb-name>AardvarkPayroll</ejb-name>
        <ejb-class>com.aardvark.payroll.PayrollBean</ejb-class>
        <security-role-ref>
            <description>
                 This security role should be assigned to the
                 employees of the payroll department who are
                 allowed to update employees' salaries.
            </description>
            <role-name>payroll</role-name>
        </security-role-ref>
        . . .
    </session>
    . . .
</enterprise-beans>
. . .
```

The deployment descriptor above indicates that the enterprise bean AardvarkPayroll makes the security check using isCallerInRole("payroll") in its business method.

A security role reference, including the name defined by the reference, is scoped to the component whose bean class contains the DeclareRoles metadata annotation or whose deployment descriptor element contains the security-role-ref deployment descriptor element.

The Bean Provider (or Application Assembler) may also use the security-role-ref elements for those references that were declared in annotations and which the Bean Provider wishes to have linked to a security-role whose name differs from the reference value. If a security role reference is not linked to a security role in this way, the container must map the reference name to the security role of the same name. See Linking Security Role References to Security Roles for a description of how security role references are linked to security roles.

11.3. Responsibilities of the Bean Provider and/or Application Assembler

The Bean Provider and Application Assembler (which could be the same party as the Bean Provider) may define a *security view* of the enterprise beans contained in the ejb-jar file. Providing the security view is optional for the Bean Provider and Application Assembler.

The main reason for providing the security view of the enterprise beans is to simplify the Deployer's job. In the absence of a security view of an application, the Deployer needs detailed knowledge of the

application in order to deploy the application securely. For example, the Deployer would have to know what each business method does to determine which users can call it. The security view defined by the Bean Provider or Application Assembler presents a more consolidated view to the Deployer, allowing the Deployer to be less familiar with the application.

The security view consists of a set of *security roles*. A security role is a semantic grouping of permissions that a given type of users of an application must have in order to successfully use the application.

The Bean Provider or Application Assembler defines *method permissions* for each security role. A method permission is a permission to invoke a specified group of methods of the enterprise beans' business interface, no-interface view, home interface, component interface, and/or web service endpoint.

It is important to keep in mind that the security roles are used to define the logical security view of an application. They should not be confused with the user groups, users, principals, and other concepts that exist in the target enterprise's operational environment.

In special cases, a qualified Deployer may change the definition of the security roles for an application, or completely ignore them and secure the application using a different mechanism that is specific to the operational environment.

11.3.1. Security Roles

The Bean Provider or Application Assembler can define one or more security roles in the bean's metadata annotations or deployment descriptor. The Bean Provider or Application Assembler then assigns groups of methods of the enterprise beans' business, home, and component interfaces, no-interface view, and/or web service endpoints to the security roles to define the security view of the application.

Because the Bean Provider and Application Assembler do not, in general, know the security environment of the operational environment, the security roles are meant to be *logical* roles (or actors), each representing a type of user that should have the same access rights to the application.

The Deployer then assigns user groups and/or user accounts defined in the operational environment to the security roles defined by the Bean Provider and Application Assembler.

A security role with the name "**" is defined by the Container, and is intended to be used by the Bean Provider, Application Assembler, or Deployer to indicate that the caller must log on or authenticate to invoke a method or to perform some processing requiring membership in this container role. This container security role indicates that authentication, without consideration of role membership, is required. An application role should not be defined with the same name as this container security role, and a security role reference should not be used to link this role reference to a different role. Moreover the assignment of principals to the container role with this name should not be subject to reconfiguration that would remove any authenticated user from membership in the container role. That said, when an application defines a security role in its deployment descriptor with the name "**", this application role is applied wherever the application or its deployment descriptor refers to a role named "**".

Defining the security roles in the metadata annotations and/or deployment descriptor is optional.^[74] Their omission means that the Bean Provider and Application Assembler chose not to pass any security deployment related instructions to the Deployer.

If Java language metadata annotations are used, the Bean Provider uses the DeclareRoles and RolesAllowed annotations to define the security roles. The set of security roles used by the application is taken to be the aggregation of the security roles defined by the security role names used in the DeclareRoles and RolesAllowed annotations. The Bean Provider may augment the set of security roles defined for the application by annotations in this way by means of the security-role deployment descriptor element.

If the deployment descriptor is used, the Bean Provider and/or Application Assembler uses the security-role deployment descriptor element as follows:

- Define each security role using a security-role element. An application security role with name "**" should not be defined as the Container must provide a container security role with this name.
- Use the role-name element to define the name of the security role.
- Optionally, use the description element to provide a description of a security role.

The following example illustrates security roles definition in a deployment descriptor.

```
. . .
<assembly-descriptor>
   <security-role>
        <description>
            This role includes the employees of the
            enterprise who are allowed to access the
            employee self-service application. This role
            is allowed only to access his/her own
            information.
        </description>
        <role-name>employee</role-name>
    </security-role>
    <security-role>
        <description>
            This role includes the employees of the human
            resources department. The role is allowed to
            view and update all employee records.
        </description>
        <role-name>hr-department</role-name>
    </security-role>
    <security-role>
        <description>
            This role includes the employees of the payroll
            department. The role is allowed to view and
            update the payroll entry for any employee.
        </description>
        <role-name>payroll-department</role-name>
    </security-role>
    <security-role>
        <description>
            This role should be assigned to the personnel
            authorized to perform administrative functions
            for the employee self-service application.
            This role does not have direct access to
            sensitive employee and payroll information.
       </description>
        <role-name>admin</role-name>
   </security-role>
    . . .
</assembly-descriptor>
```

11.3.2. Method Permissions

If the Bean Provider and/or Application Assembler have defined security roles for the enterprise beans in the ejb-jar file, they can also specify the methods of the business, home, and component interfaces, no-interface views, and/or web service endpoints that each security role is allowed to invoke. Metadata annotations and/or the deployment descriptor can be used for this purpose.

Method permissions are defined as a binary relation from the set of security roles to the set of methods of the business interfaces, home interfaces, component interfaces, no-interface views, and/or web service endpoints of session and entity ^[75] beans, including all their superinterfaces (including the methods of the EJBHome and EJBObject interfaces and/or EJBLocalHome and EJBLocalObject interfaces). The method permissions relation includes the pair (R, M) if and only if the security role R is allowed to invoke the method M.

11.3.2.1. Specification of Method Permissions with Metadata Annotations

The following is the description of the rules for the specification of method permissions using Java language metadata annotations.

The method permissions for the methods of a bean class may be specified on the class, the business methods of the class, or both.

The RolesAllowed, PermitAll, and DenyAll annotations are used to specify method permissions. The value of the RolesAllowed annotation is a list of security role names to be mapped to the security roles that are permitted to execute the specified method(s). The PermitAll annotation specifies that all security roles, including any unauthenticated roles, are permitted to execute the specified method(s). The DenyAll annotation specifies that no security roles, including any unauthenticated roles, are permitted to execute the specified method(s).

Specifying the RolesAllowed or PermitAll or DenyAll annotation on the bean class means that it applies to all applicable business methods of the class.

Method permissions may be specified on a method of the bean class to override the method permissions value specified on the bean class.

If the bean class has superclasses, the following additional rules apply.

- A method permissions value specified on a superclass *S* applies to the business methods defined by *S*.
- A method permissions value may be specified on a business method *M* defined by class *S* to override for method *M* the method permissions value explicitly or implicitly specified on the class *S*.
- If a method *M* of class *S* overrides a business method defined by a superclass of *S*, the method permissions value of *M* is determined by the above rules as applied to class *S*.

Example:

11.3. Responsibilities of the Bean Provider and/or Application Assembler

```
@RolesAllowed("admin")
public class SomeClass {
    public void aMethod () {...}
    public void bMethod () {...}
    ...
}
@Stateless
public class MyBean extends SomeClass implements A {
    @RolesAllowed("HR")
    public void aMethod () {...}
    public void cMethod () {...}
}
...
}
```

Assuming aMethod, bMethod, cMethod are methods of business interface A, the method permissions values of methods aMethod and bMethod are RolesAllowed("HR") and RolesAllowed("admin") respectively. The method permissions for method cMethod have not been specified (see Specification of Method Permissions in the Deployment Descriptor and Unspecified Method Permissions).

11.3.2.2. Specification of Method Permissions in the Deployment Descriptor

The Bean Provider may use the deployment descriptor as an alternative to metadata annotations to specify the method permissions (or as a means to supplement or override metadata annotations for method permission values). The Application Assembler is permitted to override the method permission values using the bean's deployment descriptor.

Any values explicitly specified in the deployment descriptor override any values specified in annotations. If a value for a method has not be specified in the deployment descriptor, and a value has been specified for that method by means of the use of annotations, the value specified in annotations will apply. The granularity of overriding is on the per-method basis.

The Bean Provider or Application Assembler defines the method permissions relation in the deployment descriptor using the method-permission elements as follows.

- Each method-permission element includes a list of one or more security roles and a list of one or more methods. All the listed security roles are allowed to invoke all the listed methods. Each security role in the list is identified by the role-name element, and each method (or a set of methods, as described below) is identified by the method element. An optional description can be associated with a method-permission element using the description element.
- If the role name "**" is included in the list of allowed roles, and the application has not defined in its deployment descriptor an application security role with this name, then the list of allowed roles includes every and any authenticated user.
- The method permissions relation is defined as the union of all the method permissions defined in

the individual method-permission elements.

• A security role or a method may appear in multiple method-permission elements.

The Bean Provider or Application Assembler can indicate that all roles, including any unauthenticated roles, are permitted to execute one or more specified methods (i.e., the methods should not be "checked" for authorization prior to invocation by the container). The unchecked element is used instead of a role name in the method-permission element to indicate that all roles, including any unauthenticated roles, are permitted.

If the method permission relation specifies both the unchecked element for a given method and one or more security roles, all roles are permitted for the specified methods.

The exclude-list element can be used to indicate the set of methods that should not be called. The Deployer should configure the enterprise bean's security such that no access is permitted to any method contained in the exclude-list.

If a given method is specified both in the exclude-list element and in the method permission relation, the Deployer should configure the enterprise bean's security such that no access is permitted to the method.

The method element uses the ejb-name, method-name, and method-params elements to denote one or more methods of an enterprise bean's business interface, home interface, component interface, no-interface view, and/or web service endpoint. There are three legal styles for composing the method element:

Style 1:

```
<method>
    <ejb-name>EJBNAME</ejb-name>
    <method-name>*</method-name>
</method>
```

This style is used for referring to all of the methods of the business, home, and component interfaces, no-interface view, and web service endpoint of a specified enterprise bean.

Style 2:

```
<method>
    <ejb-name>EJBNAME</ejb-name>
    <method-name>METHOD</method-name>
</method>
```

This style is used for referring to a specified method of the business, home, or component interface, nointerface view, or web service endpoint of the specified enterprise bean. If there are multiple methods with the same overloaded name, this style refers to all of the overloaded methods. 11.3. Responsibilities of the Bean Provider and/or Application Assembler

Style 3:

```
<method>
<ejb-name>EJBNAME</ejb-name>
<method-name>METHOD</method-name>
<method-params>
<method-param>PARAMETER_1</method-param>
....
<method-param>PARAMETER_N</method-param>
</method-params>
```

This style is used to refer to a specified method within a set of methods with an overloaded name. The method must be defined in the specified enterprise bean's business, home, or component interface, no-interface view, or web service endpoint. If there are multiple methods with the same overloaded name, however, this style refers to all of the overloaded methods.

The optional method-intf element can be used to differentiate between methods with the same name and signature that are multiply defined across the business, component, or home interfaces, nointerface view, and/or web service endpoint. If the same method is a method of a local business interface, local component interface, or no-interface view, the same method permission values apply to the method for all of them. Likewise, if the same method is a method of both the remote business interface and remote component interface, the same method permission values apply to the method for both interfaces.

The following example illustrates how security roles are assigned method permissions in the deployment descriptor:

```
<method-permission>
   <role-name>employee</role-name>
    <method>
        <ejb-name>EmployeeService</ejb-name>
        <method-name>*</method-name>
    </method>
</method-permission>
<method-permission>
    <role-name>employee</role-name>
    <method>
        <ejb-name>AardvarkPayroll</ejb-name>
        <method-name>findByPrimaryKey</method-name>
    </method>
    <method>
        <ejb-name>AardvarkPayroll</ejb-name>
        <method-name>getEmployeeInfo</method-name>
```

```
</method>
    <method>
        <ejb-name>AardvarkPayroll</ejb-name>
        <method-name>updateEmployeeInfo</method-name>
    </method>
</method-permission>
<method-permission>
    <role-name>payroll-department</role-name>
    <method>
        <ejb-name>AardvarkPayroll</ejb-name>
        <method-name>findByPrimaryKey</method-name>
    </method>
    <method>
        <ejb-name>AardvarkPayroll</ejb-name>
        <method-name>getEmployeeInfo</method-name>
    </method>
    <method>
        <ejb-name>AardvarkPayroll</ejb-name>
        <method-name>updateEmployeeInfo</method-name>
    </method>
    <method>
        <ejb-name>AardvarkPayroll</ejb-name>
        <method-name>updateSalary</method-name>
    </method>
</method-permission>
<method-permission>
    <role-name>admin</role-name>
    <method>
        <ejb-name>EmployeeServiceAdmin</ejb-name>
        <method-name>*</method-name>
   </method>
</method-permission>
 . . .
```

11.3.2.3. Unspecified Method Permissions

It is possible that some methods are not assigned to any security roles nor annotated as DenyAll or contained in the exclude-list element. In this case, the Deployer should assign method permissions for all of the unspecified methods, either by assigning them to security roles, or by marking them as unchecked. If the Deployer does not assigned method permissions to the unspecified methods, those methods must be treated by the container as unchecked.

11.3.3. Linking Security Role References to Security Roles

The application's references to security roles are linked to the security roles defined for the application. In the absence of any explicit linking, a security role reference will be linked to a security role having the same name. This requirement also applies to role references with value "**", and an

explicit mapping should only be defined for a role reference with value "**" when the reference needs to be linked to an application role with name other than "**".

The Application Assembler uses a security-role-ref element to explicitly link a role reference by a component to a security role defined by annotation and/or by security-role element (as described in Security Roles). The linkage is made explicit using the role-link element of the security-role-ref element; in which case the value of the role-link element must be the name of one of the security roles defined by annotation and/or security-role element.

A security-role-ref element need not be defined for a role reference that is to be mapped to a security-role with the same name as the role reference, and when a role-link is not specified within a security-role-ref, the reference is implicitly mapped to the security role with the same name as the reference.

The following deployment descriptor example shows how to link the security role reference named payroll to the security role named payroll-department.

```
. . .
<enterprise-beans>
    . . .
    <session>
        <ejb-name>AardvarkPayroll</ejb-name>
        <ejb-class>com.aardvark.payroll.PayrollBean</ejb-class>
        . . .
        <security-role-ref>
            <description>
                 This role should be assigned to the
                 employees of the payroll department.
                 Members of this role have access to
                 anyone's payroll record.
                 The role has been linked to the
                 payroll-department role.
            </description>
            <role-name>payroll</role-name>
            <role-link>payroll-department</role-link>
        </security-role-ref>
        . . .
    </session>
    . . .
</enterprise-beans>
. . .
```

11.3.4. Specification of Security Identities in the Deployment Descriptor

The Bean Provider or Application Assembler typically specifies whether the caller's security identity should be used for the execution of the methods of an enterprise bean or whether a specific run-as

identity should be used.

By default the caller's security identity is used. The Bean Provider can use the RunAs metadata annotation to specify a run-as identity for the execution of the bean's methods. If the deployment descriptor is used, the Bean Provider or the Application Assembler can use the security-identity deployment descriptor element for this purpose or to override a security identity specified in metadata. The value of the security-identity element is either use-caller-identity or run-as.

Defining the security identities in the deployment descriptor is optional for the Application Assembler. Their omission in the deployment descriptor means that the Application Assembler chose not to pass any instructions related to security identities to the Deployer in the deployment descriptor.

If a run-as security identity is not specified by the Deployer, the container should use the caller's security identity for the execution of the bean's methods.

11.3.4.1. Run-as

The Bean Provider can use the RunAs metadata annotation or the Bean Provider or Application Assembler can use the run-as deployment descriptor element to define a run-as identity for an enterprise bean in the deployment descriptor. The run-as identity applies to the enterprise bean as a whole, that is, to all methods of the enterprise bean's business, home, and component interfaces, no-interface view, and/or web service endpoint; to the message listener methods of a message-driven bean; and to the timeout callback methods of an enterprise bean; and all internal methods of the bean that they might in turn call.

Establishing a run-as identity for an enterprise bean does not affect the identities of its callers, which are the identities tested for permission to access the methods of the enterprise bean. The run-as identity establishes the identity the enterprise bean will use when it makes calls.

Because the Bean Provider and Application Assembler do not, in general, know the security environment of the operational environment, the run-as identity is designated by a *logical* role-name, which corresponds to one of the security roles defined by the Bean Provider or Application Assembler in the metadata annotations or deployment descriptor.

The Deployer then assigns a security principal defined in the operational environment to be used as the principal for the run-as identity. The security principal assigned by the Deployer should be a principal that has been assigned to the security role specified by RunAs annotation or by the role-name element of the run-as deployment descriptor element.

The Bean Provider and/or Application Assembler is responsible for the following in the specification of run-as identities:

- Use the RunAs metadata annotation or role-name element of the run-as deployment descriptor element to define the name of the security role.
- Optionally, use the description element to provide a description of the principal that is expected to be bound to the run-as identity in terms of its security role.

The following example illustrates the definition of a run-as identity using metadata annotations.

```
@RunAs("admin")
@Stateless
public class EmployeeServiceBean implements EmployeeService {
    ...
}
```

Using the deployment descriptor, this can be specified as follows.

```
. . .
<enterprise-beans>
    . . .
    <session>
        <ejb-name>EmployeeService</ejb-name>
         . . .
        <security-identity>
             <run-as>
                  <role-name>admin</role-name>
             </run-as>
        </security-identity>
         . . .
    </session>
    . . .
</enterprise-beans>
. . .
```

11.4. Deployer's Responsibilities

The Deployer is responsible for ensuring that an assembled application is secure after it has been deployed in the target operational environment. This section defines the Deployer's responsibility with respect to Enterprise Beans security management.

The Deployer uses deployment tools provided by the Container Provider to read the security view of the application supplied by the Bean Provider and/or Application Assembler in the metadata annotations and/or deployment descriptor. The Deployer's job is to map the security view that was specified by the Bean Provider and/or Application Assembler to the mechanisms and policies used by the security domain in the target operational environment. The output of the Deployer's work includes an application security policy descriptor that is specific to the operational environment. The format of this descriptor and the information stored in the descriptor are specific to the Enterprise Beans container.

The following subsections describe the security related tasks performed by the Deployer.

11.4.1. Security Domain and Principal Realm Assignment

The Deployer is responsible for assigning the security domain and principal realm to an enterprise bean application.

Multiple principal realms within the same security domain may exist, for example, to separate the realms of employees, trading partners, and customers. Multiple security domains may exist, for example, in application hosting scenarios.

11.4.2. Assignment of Security Roles

The Deployer assigns principals and/or groups of principals (such as individual users or user groups) used for managing security in the operational environment to the security roles defined by means of the DeclareRoles and RolesAllowed metadata annotations and/or security-role elements of the deployment descriptor.

The Deployer does not define (or in effect redefine) the principals assigned to the container security role with name "**". The Container is required to assign a principal of any and every authenticated user (as defined by the operational environment of the application) to the container security role with this name.

The Deployer does not assign principals and/or principal groups to the security role references—the principals and/or principals groups assigned to a security role apply also to all the linked security role references. For example, the Deployer of the AardvarkPayroll enterprise bean in Linking Security Role References to Security Roles would assign principals and/or principal groups to the security-role payroll-department, and the assigned principals and/or principal groups would be implicitly assigned also to the linked security role reference payroll.

The Enterprise Beans architecture does not specify how an enterprise should implement its security architecture. Therefore, the process of assigning the logical security roles defined in the application's deployment descriptor to the operational environment's security concepts is specific to that operational environment. Typically, the deployment process consists of assigning to each security role one or more user groups (or individual users) defined in the operational environment. This assignment is done on a per-application basis. (That is, if multiple independent ejb-jar files use the same security role name, each may be assigned differently.) If the Deployer does not assign the logical security roles defined by the application to groups in the operational environment, it must be assumed that a logical role maps to a principal or principal group of the same name.

11.4.3. Principal Delegation

The Deployer is responsible for configuring the principal delegation for inter-component calls. The Deployer must follow any instructions supplied by the Bean Provider and/or Application Assembler (for example, provided in the RunAs metadata annotations, the run-as elements of the deployment descriptor, in the description elements of the annotations or deployment descriptor, or in a deployment manual).

If the security identity is defaulted, or it is explicitly specified that the caller identity be used (e.g., usecaller-identity deployment descriptor element is specified), the caller principal is propagated from one component to another (i.e., the caller principal of the first enterprise bean in a call-chain is passed to the enterprise beans down the chain).

If the Bean Provider or Application Assembler specifies that a run-as identity be used on behalf of a particular enterprise bean, the Deployer must configure the enterprise beans such that the run-as principal is used as the caller principal on any calls that the enterprise bean makes to other beans, and that the run-as principal is propagated along the call-chain of those other beans (in the absence of the specification of any further run-as elements).

11.4.4. Security Management of Resource Access

The Deployer's responsibilities with respect to securing resource managers access are defined in Deployer's Responsibility.

11.4.5. General Notes on Deployment Descriptor Processing

The Deployer can use the security view defined in the deployment descriptor by the Bean Provider and Application Assembler merely as "hints" and may change the information whenever necessary to adapt the security policy to the operational environment.

Since providing the security information is optional for the Bean Provider and Application Assembler, the Deployer is responsible for performing any tasks that have not been done by the Bean Provider or Application Assembler. (For example, if the definition of security roles and method permissions is missing in the metadata annotations and in deployment descriptor, the Deployer must define the security roles and method permissions for the application.) It is not required that the Deployer store the output of this activity in the standard ejb-jar file format.

11.5. Enterprise Beans Client Responsibilities

This section defines the rules that the Enterprise Beans client program must follow to ensure that the security context passed on the client calls, and possibly imported by the enterprise bean, do not conflict with the Enterprise Beans server's capabilities for association between a security context and transactions.

These rules are:

- A transactional client cannot change its principal association within a transaction. This rule ensures that all calls from the client within a transaction are performed with the same security context.
- A session bean's client must not change its principal association for the duration of the communication with the session object. This rule ensures that the server can associate a security identity with the session instance at instance creation time, and never have to change the security association during the session instance lifetime.

• If transactional requests within a single transaction arrive from multiple clients (this could happen if there are intermediary objects or programs in the transaction call-chain), all requests within the same transaction must be associated with the same security context.

11.6. Container Provider's Responsibilities

This section describes the responsibilities of the Container Provider and Server Provider.

11.6.1. Deployment Tools

The Container Provider is responsible for providing the deployment tools that the Deployer can use to perform the tasks defined in Deployer's Responsibilities.

The deployment tools read the information from the beans' metadata annotations and/or deployment descriptor and present the information to the Deployer. The tools guide the Deployer through the deployment process, and present him or her with choices for mapping the security information in the metadata annotations and deployment descriptor to the security management mechanisms and policies used in the target operational environment.

The deployment tools' output is stored in an Enterprise Beans container-specific manner, and is available at runtime to the Enterprise Beans container.

11.6.2. Security Domain(s)

The Enterprise Beans container provides a security domain and one or more principal realms to the enterprise beans. The Enterprise Beans architecture does not specify how an Enterprise Beans server should implement a security domain, and does not define the scope of a security domain.

A security domain can be implemented, managed, and administered by the Enterprise Beans server. For example, the Enterprise Beans server may store X509 certificates or it might use an external security provider such as Kerberos.

The Enterprise Beans specification does not define the scope of the security domain. For example, the scope may be defined by the boundaries of the application, Enterprise Beans server, operating system, network, or enterprise.

The Enterprise Beans server can, but is not required to, provide support for multiple security domains, and/or multiple principal realms.

The case of multiple domains on the same Enterprise Beans server can happen when a large server is used for application hosting. Each hosted application can have its own security domain to ensure security and management isolation between applications owned by multiple organizations.

11.6.3. Security Mechanisms

The Container Provider must provide the security mechanisms necessary to enforce the security

policies set by the Deployer. The Enterprise Beans specification does not specify the exact mechanisms that must be implemented and supported by the Enterprise Beans server.

The typical security functions provided by the Enterprise Beans server include:

- Authentication of principals.
- Access authorization for Enterprise Beans calls and resource manager access.
- Secure communication with remote clients (privacy, integrity, etc.).

11.6.4. Passing Principals on Enterprise Beans Calls

The Container Provider is responsible for providing the deployment tools that allow the Deployer to configure the principal delegation for calls from one enterprise bean to another. The Enterprise Beans container is responsible for performing the principal delegation as specified by the Deployer.

The Enterprise Beans container must be capable of allowing the Deployer to specify that, for all calls from a single application within a single Jakarta EE product, the caller principal is propagated on calls from one enterprise bean to another (i.e., the multiple beans in the call chain will see the same return value from getCallerPrincipal).

This requirement is necessary for applications that need a consistent return value of getCallerPrincipal across a chain of calls between enterprise beans.

The Enterprise Beans container must be capable of allowing the Deployer to specify that a run-as principal be used for the execution of the business, home, and component interfaces, no-interface view, and/or web service endpoint methods of a session or an entity ^[76] bean, or for the message listener methods of a message-driven bean.

11.6.5. Security Methods in jakarta.ejb.EJBContext

The Enterprise Beans container must provide access to the caller's security context information from the enterprise beans' instances via the getCallerPrincipal() and isCallerInRole(String roleName) methods. The Enterprise Beans container must provide the caller's security context information during the execution of a business method invoked via the enterprise bean's business, home, component, no-interface view, or messsage listener interface, web service endpoint, and/or TimedObject interface, as defined in Operations Allowed in the Methods of a Stateful Session Bean, Operations Allowed in the Methods of a Stateless Session Bean, Operations Allowed in the Methods of a Message-Driven Bean, Operations Allowed in the Methods of Entity Class in Container-Managed Persistence, and Operations Allowed in the Methods of Entity Class in Bean-Managed Persistence. The container must ensure that all enterprise bean method invocations received through these interfaces are associated with some principal. If the security identity of the caller has not been established, the container returns the container's representation of the unauthenticated identity. The container must never return a null from the getCallerPrincipal method.

11.6.6. Secure Access to Resource Managers

The Container Provider is responsible for providing secure access to resource managers as described in Container Provider Responsibility.

11.6.7. Principal Mapping

If the application requires that its clients are deployed in a different security domain, or if multiple applications deployed across multiple security domains need to interoperate, the Container Provider is responsible for the mechanism and tools that allow mapping of principals. The tools are used by the System Administrator to configure the security for the application's environment.

11.6.8. System Principal

The Enterprise Beans specification does not define the "system" principal under which the JVM running an enterprise bean's method executes.

Leaving the principal undefined makes it easier for the Enterprise Beans container vendors to provide runtime support for Enterprise Beans on top of their existing server infrastructures. For example, while one Enterprise Beans container implementation can execute all instances of all enterprise beans in a single JVM, another implementation can use a separate JVM per ejb-jar per client. Some Enterprise Beans containers may make the system principal the same as the application-level principal. Others may use different principals, potentially from different principal realms and even security domains.

11.6.9. Runtime Security Enforcement

The Enterprise Beans container is responsible for enforcing the security policies defined by the Deployer. The implementation of the enforcement mechanism is Enterprise Beans container implementation-specific. The Enterprise Beans container may, but does not have to, use the Java programming language security as the enforcement mechanism.

For example, to isolate multiple executing enterprise bean instances, the Enterprise Beans container can load the multiple instances into the same JVM and isolate them via using multiple class loaders, or it can load each instance into its own JVM and rely on the address space protection provided by the operating system.

The general security enforcement requirements for the Enterprise Beans container follow:

• The Enterprise Beans container must provide enforcement of the client access control per the policy defined by the Deployer. A caller is allowed to invoke a method if, and only if, the method is specified as PermitAll or the caller is assigned *at least one* of the security roles that includes the method in its method permissions definition. (That is, it is not meant that the caller must be assigned *all* the roles associated with the method.) If the container denies a client access to a business method, the container should throw the jakarta.ejb.EJBAccessException.^[77] If the Enterprise Beans 2.1 client view is used, the container must throw the java.rmi.RemoteException (or its subclass, the java.rmi.AccessException) to the client if the client is a remote client, or the

jakarta.ejb.EJBException (or its subclass, the jakarta.ejb.AccessLocalException) if the client is a local client.

- The Enterprise Beans container must isolate an enterprise bean instance from other instances and other application components running on the server. The Enterprise Beans container must ensure that other enterprise bean instances and other application components are allowed to access an enterprise bean only via the enterprise bean's business interface, component interface, home interface, no-interface view, and/or web service endpoint.
- The Enterprise Beans container must isolate an enterprise bean instance at runtime such that the instance does not gain unauthorized access to privileged system information. Such information includes the internal implementation classes of the container, the various runtime state and context maintained by the container, object references of other enterprise bean instances, or resource managers used by other enterprise bean instances. The Enterprise Beans container must ensure that the interactions between the enterprise beans and the container are only through the Enterprise Beans architected views.
- The Enterprise Beans container must ensure the security of the persistent state of the enterprise beans.
- The Enterprise Beans container must manage the mapping of principals on calls to other enterprise beans or on access to resource managers according to the security policy defined by the Deployer.
- The container must allow the same enterprise bean to be deployed independently multiple times, each time with a different security policy.^[78] The container must allow multiple-deployed enterprise beans to co-exist at runtime.

11.6.10. Audit Trail

The Enterprise Beans container may provide a security audit trail mechanism. A security audit trail mechanism typically logs all java.security Exceptions. It also logs all denials of access to Enterprise Beans servers, Enterprise Beans containers, Enterprise Beans business interfaces, Enterprise Beans component interfaces, Enterprise Beans home interfaces, Enterprise Beans no-interface views, and Enterprise Beans web service endpoints.

11.7. System Administrator's Responsibilities

This section defines the security-related responsibilities of the System Administrator. Note that some responsibilities may be carried out by the Deployer instead, or may require cooperation of the Deployer and the System Administrator.

11.7.1. Security Domain Administration

The System Administrator is responsible for the administration of principals. Security domain administration is beyond the scope of the Enterprise Beans specification.

Typically, the System Administrator is responsible for creating a new user account, adding a user to a user group, removing a user from a user group, and removing or freezing a user account.

11.7.2. Principal Mapping

If the client is in a different security domain than the target enterprise bean, the System Administrator is responsible for mapping the principals used by the client to the principals defined for the enterprise bean. The result of the mapping is available to the Deployer.

The specification of principal mapping techniques is beyond the scope of the Enterprise Beans architecture.

11.7.3. Audit Trail Review

If the Enterprise Beans container provides an audit trail facility, the System Administrator is responsible for its management.

[74] If the Bean Provider and Application Assembler do not define security roles, the Deployer will have to define security roles at deployment time.

[75] Component contract and client view of entity beans are described in the Enterprise Beans Optional Features document [2].

[76] Component contract and client view of entity beans are described in the Enterprise Beans Optional Features document [2].

[77] If the business interface is a remote business interface that extends java.rmi.Remote, the java.rmi.AccessException is thrown to the client instead.

[78] For example, the enterprise bean may be installed each time using a different bean name (as specified by means of the deployment descriptor).

Chapter 12. Timer Service

This chapter defines the Enterprise Beans container-managed Timer Service. The Enterprise Beans Timer Service is a container-provided service that allows the Bean Provider to register enterprise beans for timer callbacks to occur according to a calendar-based schedule, at a specified time, after a specified elapsed time, or at specified intervals.

12.1. Overview

Enterprise applications that model workflow-type business processes are dependent on notifications that certain temporal events have occurred in order to manage the semantic state transitions that are intrinsic to the business processes that they model.

The Enterprise Beans Timer Service is a container-managed service that allows callbacks to be scheduled for time-based events. The container provides a reliable and transactional notification service for timed events. Timer notifications may be scheduled to occur according to a calendar-based schedule, at a specific time, after a specific elapsed duration, or at specific recurring intervals.

The Timer Service is implemented by the Enterprise Beans container. An enterprise bean accesses this service by means of dependency injection, through the EJBContext interface, or through lookup in the JNDI namespace.

The Enterprise Beans Timer Service is a coarse-grained timer notification service that is designed for use in the modeling of application-level processes. It is not intended for the modeling of real-time events.

While timer durations are expressed in millisecond units, this is because the millisecond is the unit of time granularity used by the APIs of the Java SE platform. It is expected that most timed events will correspond to hours, days, or longer periods of time.

The following sections describe the Timer Service with respect to the various individual Enterprise Beans roles.

12.2. Bean Provider's View of the Timer Service

The Enterprise Beans Timer Service is a container-provided service that allows enterprise beans to be registered for timer callback methods to occur according to a calendar-based schedule, at a specified time, after a specified elapsed time, or after specified intervals. The Timer Service provides methods for the programmatic creation and cancellation of timers, as well as for locating the timers that are associated with a bean or with all beans in an Enterprise Beans module. Timers can also be created automatically by the container at deployment time based on metadata in the bean class or in the deployment descriptor.

A timer is created to schedule timed callbacks. The bean class of an enterprise bean that uses the Timer Service can provide one or more timeout callback methods. A bean can have one or more callback methods corresponding to automatically-created timers as well as a callback method corresponding to one or more programmatically-created timers.

For programmatically created timers, the timeout callback method must either be a single method that is annotated with the Timeout annotation or the bean must implement the jakarta.ejb.TimedObject interface. The jakarta.ejb.TimedObject interface has a single method, the timer callback method ejbTimeout.

For automatically created timers, the Schedule annotation denotes its the timeout method.

Timers can be created for stateless session beans, singleton session beans, message-driven beans.^[79] Timers cannot be created for stateful session beans.^[80]

The timeout callback method invocation for a timer that is created for a stateless session bean or a message-driven bean may be called on any bean instance in the pooled state.

The timeout callback method for a programmatically created persistent timer will be invoked on the JVM on which the timer was created or on another JVM instance across which the container is distributed. The timeout callback method for a programmatically created non-persistent timer will be invoked on the JVM on which the timer was created. The timeout callback method for a programmatically created timer is invoked on a single JVM instance regardless of the number of JVMs across which the container is distributed.

For each automatically-created persistent timer, the container creates a single persistent timer, regardless of the number of JVMs across which the container is distributed. For automatically-created non-persistent timers, the container creates a *new* non-persistent timer during application initialization for *each* JVM across which the container is distributed.

In the event of a container crash or container shutdown, the timeout callback method for a persistent timer that has not been cancelled will be invoked on a new JVM when the container is restarted or on another JVM instance across which the container is distributed. This rule applies to both programmatically or automatically created persistent timers.

When the time specified at timer creation elapses, the container invokes the associated timeout callback method of the bean. A timer may be cancelled before its expiration. If a timer is cancelled, its associated timeout callback method is not called.^[81] A timer is cancelled by calling its cancel method.

Invocations of the timeout callback methods and the methods of the Timer Service to programmatically create timers and to cancel timers are typically made within a transaction.

The Timer Service is intended for the modelling of long-lived business processes. Timers survive container crashes, server shutdown, and the activation/passivation and load/store cycles of the enterprise beans that are registered with them. These persistent guarantees can optionally be disabled on a per-timer basis.

12.2.1. Calendar-Based Time Expressions

The Timer Service allows a timer callback schedule to be expressed using a calendar-based syntax that is modeled after the UNIX cron facility. Calendar-based expressions can be used both for programmatic timer creation and for automatic timer creation, and can be specified by means of annotations or the deployment descriptor. Each of these approaches for expressing the calendar-based schedule shares common syntax and defaults.

12.2.1.1. Calendar-Based Time Expression Attributes

There are seven attributes in a calendar-based time expression:

- *second*: one or more seconds within a minute Allowable values: [0,59]
- *minute*: one or more minutes within an hour Allowable values: [0,59]
- *hour*: one or more hours within a day Allowable values: [0,23]
- *dayOfMonth*: one or more days within a month Allowable values:
 - [1,31] or
 - [-7, -1] or
 - "Last" or
 - {"1st", "2nd", "3rd", "4th", "5th", "Last"}
 - {"Sun", "Mon", "Tue", "Wed", "Thu", "Fri", "Sat"}

"Last" means the last day of the month

-x (where x is in the range [-7, -1]) means x day(s) before the last day of the month

"1st","2nd", etc. applied to a day of the week identifies a single occurrence of that day within the month.

- *month*: one or more months within a year Allowable values:
 - **[1,12]** or
 - {"Jan", "Feb", "Mar", "Apr", "May", "Jun", "Jul", "Aug", "Sep", "Oct", "Nov", Dec"}
- *dayOfWeek*: one or more days within a week Allowable values:
 - [0,7] or
 - {"Sun", "Mon", "Tue", "Wed", "Thu", "Fri", "Sat"}
 - "0" and "7" both refer to Sunday

• *year*: a particular calendar year Allowable values: a four-digit calendar year

12.2.1.2. Attribute Syntax

Each attribute supports values expressed in one of the following forms:

Single Value

Use of a single value constrains the attribute to only one of its possible values.

Examples:

```
second = "10"
month= "Sep"
```

Wild Card

The wild card "*" represents all possible values for a given attribute.

Examples:

```
second = "*"
dayOfWeek = "*"
```

List

A list constrains the attribute to two or more allowable values or ranges, with a comma used as a separator character and a dash used to indicate an inclusive range. Each item in the list must be an individual attribute value or a range. List items cannot themselves be lists, wild-cards, or increments. Duplicate values are allowed, but are ignored.

Examples:

```
second = "10,20,30"
dayOfWeek = "Mon,Wed,Fri"
minute = "0-10,30,40"
```

Range

A range constrains the attribute to an *inclusive* range of values, with a dash separating both ends of the range. Each side of the range must be an individual attribute value. Members of a range cannot themselves be lists, wild-cards, ranges, or increments. In range "x-y", if x is larger than y, the range is equivalent to "x-max, min-y", where max is the largest value of the corresponding attribute and min is

12.2. Bean Provider's View of the Timer Service

the smallest. The range "x-x", where both range values are the same, is equivalent to the single value x. The dayOfWeek range "0-7" is equivalent to "*".

Examples:

second= "1-10"
dayOfWeek = "Fri-Mon"
dayOfMonth = "27-3" (Equivalent to "27-Last, 1-3")

Increments

The forward slash constrains an attribute based on a starting point and an interval, and is used to specify every N { seconds | minutes | hours } within the { minute | hour | day } respectively. For an expression x/y, the attribute is constrained to every yth value within the set of allowable values beginning at time x. The x value is inclusive. The wildcard character (*) can be used in the x position, and is equivalent to 0. Increments are only supported within the second, minute, and hour attributes. For the second and minute attributes, x and y must each be in the range [0,59]. For the hour attribute, x and y must each be in the range [0,23].

Example: Every five minutes within the hour

minute = "*/5"

The following is equivalent:

minute = "0,5,10,15,20,25,30,35,40,45,50,55"

Example: Every 10 seconds within the minute, starting at second 30

second = "30/10"

The following is equivalent:

second = "30,40,50"

Note that the set of matching increment values stops once the maximum value for that attribute is exceeded. It does not "roll over" past the boundary.

Example: Every 14 minutes within the hour, for the hours of 1 and 2 a.m.

(minute = "*/14", hour="1,2")

The following is equivalent:

(minute = "0,14,28,42,56", hour = "1,2")

Time Zone Support

Calendar-based timer expressions are evaluated in the context of the default time zone associated with the container in which the application is executing. A calendar-based timer may optionally override this default and associate itself with a specific time zone. If the calendar-based timer is associated with a specific time zone, all its times are evaluated in the context of that time zone, regardless of the default time zone in which the container is executing.

Time zones are specified as an ID String.^[82] The set of required time zone IDs is defined by the Zone Name(TZ) column of the public domain zoneinfo database [21].

12.2.1.3. Expression Rules

The second, minute, and hour attributes have a default value of "0".

The dayOfMonth, month, dayOfWeek, and year attributes have a default value of "*".

If the dayOfMonth attribute has a non-wildcard value and the dayOfWeek attribute has a non-wildcard value, then the timer expires when the current day matches *either* the dayOfMonth attribute *or* the dayOfWeek attribute (i.e. the current day does not need to match of both attributes).

Whitespace is ignored, except for string constants and numeric values.

All string constants (" Sun ", " Jan ", " 1st ", etc.) are case insensitive.

"5th" is the highest ordinal number allowed as the value for the dayOfMonth

Duplicate values within attributes using the list syntax are ignored.

The increments syntax is only supported within the second, minute, and hour attributes.

12.2.1.4. Examples

These examples illustrate the use of attribute syntax in conjunction with the Schedule annotation.

"Every Monday at Midnight"

@Schedule(dayOfWeek="Mon")

The following fully-qualified expression is equivalent:

```
@Schedule(second="0", minute="0", hour="0", dayOfMonth="*",
month="*", dayOfWeek="Mon", year="*")
```

"Every Weekday morning at 3:15"

```
@Schedule(minute="15", hour="3", dayOfWeek="Mon-Fri")
```

"Every morning at 3:15 U.S. Eastern Time"

@Schedule(minute="15", hour="3", timezone="America/New_York")

"Every minute of every hour of every day"

```
@Schedule(minute="*", hour="*")
```

"Every Monday, Wednesday, and Friday at 30 seconds past noon"

```
@Schedule(second="30", hour="12", dayOfWeek="Mon,Wed,Fri")
```

"Every five minutes within the hour"

@Schedule(minute="*/5", hour="*")

The following expression is equivalent:

@Schedule(minute="0,5,10,15,20,25,30,35,40,45,50,55", hour="*")

"The last Thursday in November at 2 p.m."

@Schedule(hour="14", dayOfMonth="Last Thu", month="Nov")

"The second to last day (one day before the last day) of each month at 1 a.m."

```
@Schedule(hour="1", dayOfMonth="-1")
```

"Every other hour within the day starting at noon on the 2nd Tuesday of every month."

```
@Schedule(hour= "12/2", dayOfMonth="2nd Tue")
```

12.2.2. Automatic Timer Creation

The Timer Service supports the automatic creation of timers based on annotations to methods of the bean class or the deployment descriptor. Automatically created timers are created by the container as a result of application deployment.

The Schedule annotation can be used to automatically create a timer with a particular timeout schedule. This annotation is applied to a method of a bean class (or superclass) that should receive the timer callbacks associated with that schedule.

Example:

```
// Generate account statements at 1 a.m. on the 1st of every month
@Schedule(hour="1", dayOfMonth="1")
public void generateMonthlyAccountStatements() { ... }
```

Multiple automatic timers can be applied to a single timeout callback method using the Schedules annotation.

Example:

```
@Schedules(
   { @Schedule(hour="12", dayOfWeek="Mon-Thu"),
     @Schedule(hour="11", dayOfWeek="Fri")
})
public void sendLunchNotification() { ... }
```

Alternatively, as of Enterprise Beans 4.0 multiple automatic timers can be applied to a single timeout callback method using Schedule as a repeatable annotation.

Example:

```
@Schedule(hour="12", dayOfWeek="Mon-Thu")
@Schedule(hour="11", dayOfWeek="Fri")
public void sendLunchNotification() { ... }
```

A Schedule annotation can optionally specify an info string. This string can be retrieved by calling Timer.getInfo() on the associated Timer object. If no info string is specified, the getInfo() method for a timer created by means of the Schedule annotation returns null.^[83]

Example:

```
// Generate account statements at 1 a.m. on the 1st of every month
@Schedule(hour="1", dayOfMonth="1", info="AccountStatementTimer")
public void generateMonthlyAccountStatements(Timer t) {
    String timerInfo = t.getInfo();
    ...
}
```

By default, each Schedule annotation corresponds to a single persistent timer, regardless of the number of JVMs across which the container is distributed.

12.2.3. Non-persistent Timers

A non-persistent timer is a timer whose lifetime is tied to the JVM in which it is created. A non-persistent timer is considered cancelled in the event of application shutdown, container crash, or a failure/shutdown of the JVM on which the timer was started.

Non-persistent timers can be created programmatically or created automatically using the Schedule annotation or the deployment descriptor.

Automatically-created non-persistent timers can be specified by setting the persistent element of the Schedule annotation to false.

Example:

```
@Singleton
public class CacheBean {
    Cache cache;

    // Setup an automatic timer to refresh
    // the Singleton instance cache every 10 minutes
    @Schedule(minute="*/10", hour="*", persistent=false)
    public void refresh() {
    // ...
    }
}
```

12.2.4. The TimerService Interface

The TimerService object is accessed via dependency injection, through the getTimerService method of the EJBContext interface, or through lookup in the JNDI namespace. The TimerService interface has the following methods:

```
public interface jakarta.ejb.TimerService {
public Timer createTimer(long duration, java.io.Serializable info);
public Timer createTimer(java.util.Date expiration,
     java.io.Serializable info);
 public Timer createSingleActionTimer(long duration,
    TimerConfig timerConfig);
 public Timer createSingleActionTimer(java.util.Date expiration,
    TimerConfig timerConfig);
 public Timer createTimer(long initialDuration, long intervalDuration,
    java.io.Serializable info);
 public Timer createTimer(java.util.Date initialExpiration,
     long intervalDuration, java.io.Serializable info);
 public Timer createIntervalTimer(long initialDuration,
     long intervalDuration, TimerConfig timerConfig);
 public Timer createIntervalTimer(java.util.Date initialExpiration,
     long intervalDuration, TimerConfig timerConfig);
public Timer createCalendarTimer(ScheduleExpression schedule);
public Timer createCalendarTimer(ScheduleExpression schedule,
    TimerConfig timerConfig);
public Collection<Timer> getTimers();
public Collection<Timer> getAllTimers();
}
```

The timer creation methods allow a timer to be programmatically created as a single-event timer, as an interval timer, or as a calendar-based timer.

For single-event timers and interval timers, the timer expiration (initial expiration in the case of an interval timer) may be expressed either in terms of a duration or as an absolute time. The timer duration is expressed in terms of milliseconds. The Timer Service begins counting down the timer duration upon timer creation.

For calendar-based timers, the schedule is expressed by a ScheduleExpression helper object passed as a parameter to a createCalendarTimer method. The ScheduleExpression object represents a calendar based timer expression conforming to the requirements in Calendar-Based Time Expressions. The

ScheduleExpression class has additional methods that further constrain the schedule based on an optional start date and/or end date.

The bean may pass some client-specific information at timer creation to help it recognize the significance of a timer's expiration. This information is stored by the Timer Service and available through the timer. The information object must be serializable.^[84]

By default, all timers created using the timer creation methods are persistent. A non-persistent timer can be created by calling setPersistent(false) on a TimerConfig object passed to a timer creation method. The TimerConfig object also supports the setting of an info object.

The timer creation methods return a Timer object that allows the timer to be cancelled or to obtain information about the timer prior to its cancellation and/or expiration.

The getTimers method returns active timers associated with the bean. These include all active persistent timers regardless of the number of JVMs across which the container is distributed, and active non-persistent timers created in the same JVM as the executing method. Timers returned by this method include both the programmatically-created timers and the automatically-created timers.

The getAllTimers method returns active timers associated with the beans in the same module in which the caller bean is packaged. These include all active persistent timers regardless of the number of JVMs across which the container is distributed, and active non-persistent timers created in the same JVM as the executing method. Timers returned by this method include both the programmatically-created timers and the automatically-created timers.

12.2.4.1. Example

This code programmatically creates a timer that expires every Saturday at 1 a.m.

```
ScheduleExpression schedule =
    new ScheduleExpression().dayOfWeek("Sat").hour(1);
Timer timer = timerService.createCalendarTimer(schedule);
```

12.2.5. Timeout Callback Methods

The enterprise bean class of a bean that is to be registered with the Timer Service for timer callbacks must provide one or more timeout callback methods.

There are two kinds of timeout callback methods:

- timeout callback methods for timers that are programmatically created via a TimerService timer creation method
- timeout callback methods for timers that are automatically created via the Schedule annotation or the deployment descriptor

12.2.5.1. Timeout Callbacks for Programmatic Timers

All timers created via one of the TimerService timer creation methods for a particular bean must use a single timeout callback method. This method must either be a single method annotated with the Timeout annotation (or a method specified as a timeout method in the deployment descriptor) or the bean must implement the jakarta.ejb.TimedObject interface. The TimedObject interface has a single method, ejbTimeout. If the bean implements the TimedObject interface, the Timeout annotation or timeout-method deployment descriptor element can only be used to specify the ejbTimeout method. A bean can have at most one timeout method for handling programmatic timers.^[85]

```
public interface jakarta.ejb.TimedObject {
    public void ejbTimeout(Timer timer);
}
```

12.2.5.2. Timeout Callbacks for Automatically Created Timers

Each automatically-created timer is associated with a single timeout callback method. Each timeout method is declared using either the Schedule annotation or the deployment descriptor. A timed object can have any number of automatically created timers. The timeout callback method for the programmatically-created timers can also be associated with the automatically-created timers.

12.2.5.3. Timeout Callback Method Requirements

A timeout callback method must have one of the two signatures below, where <METHOD> designates the method name.^[86]

```
void <METHOD>()
void <METHOD>(Timer timer) ①
```

① An earlier version of the specification required that timeout callbacks accept the Timer parameter but did not require that this parameter be listed when declared by means of the deployment descriptor. To preserve backward compatibility, a timeout-method that does not include a methodparam element for the jakarta.ejb.Timer parameter may be used to match either a timeout method signature with or without a Timer parameter, if there is only one method with the specified name. If methods with the specified name are overloaded, a timeout-method element with an empty methodparams element will be used to explicitly refer to a the no-arg timeout method.

A timeout callback method can have public, private, protected, or package level access. A timeout callback method must not be declared as final or static.

Timeout callback methods must not throw application exceptions.

When a timer expires (i.e., after one of its scheduled times arrives or after the absolute time specified has passed), the container calls the associated timeout method of the bean that was registered for the

timer. The timeout method contains the business logic that the Bean Provider supplies to handle the timeout event. The container calls the timeout method with the timer that has expired. The Bean Provider can use the getInfo method to retrieve the information that was supplied when the timer was created. This information may be useful in enabling the timed object to recognize the significance of the timer expiration.

The container interleaves calls to a timeout callback method with the calls to the business methods and the life cycle callback methods of the bean. The time at which a timeout callback method is called may therefore not correspond exactly to the time specified at timer creation. If multiple timers have been created for a bean and will expire at approximately the same times, the Bean Provider must be prepared to handle timeout callbacks that are out of sequence. The Bean Provider must be prepared to handle extraneous calls to a timeout callback method in the event that a timer expiration is outstanding when a call to the cancellation method has been made.

In general, a timeout callback method can perform the same operations as business methods from the component interface or message listener methods. See Operations Allowed in the Methods of a Stateless Session Bean, Operations Allowed in the Methods of a Message-Driven Bean, Operations Allowed in the Methods of Entity Class in Container-Managed Persistence, and Operations Allowed in the Methods of Entity Class in Bean-Managed Persistence for the specification of the operations that may be performed by a timeout callback method.

Since a timeout callback method is an internal method of the bean class, it has no client security context. When getCallerPrincipal is called from within a timeout callback method, it returns the container's representation of the unauthenticated identity.

If the timed object needs to make use of the identity of the timer to recognize the significance of the timer expiration, it may use the equals method to compare it with any other timer references it might have outstanding.

If the timer is a single-action timer, the container removes the timer after the timeout callback method has been successfully invoked (e.g., when the transaction that has been started for the invocation of the timeout callback method commits). If any method is invoked on the timer after the termination of the timeout callback method, a NoSuchObjectLocalException must be thrown.

If the timer is a calendar-based timer, the container removes the timer after the timeout callback method has been successfully invoked (e.g., when the transaction that has been started for the invocation of the timeout callback method commits) and there are no future timeouts corresponding to the timer's schedule expression. If any method is invoked on the timer after it has been removed, the NoSuchObjectLocalException must be thrown. If the bean invokes the getNextTimeout or getTimeRemaining method on the timer associated with a timeout callback while *within* the timeout callback, and there are no future timeouts for this calendar-based timer, the NoMoreTimeoutsException must be thrown.

12.2.6. The Timer and TimerHandle Interfaces

The jakarta.ejb.Timer interface allows the caller to cancel a timer and to obtain information about the timer.

The jakarta.ejb.TimerHandle interface allows the caller to obtain a serializable timer handle that may be persisted. Timer handles are only available for persistent timers. Since timers are local objects, a TimerHandle must not be passed through a bean's remote business interface, remote interface or web service interface.

The methods of these interfaces are as follows:

```
public interface jakarta.ejb.Timer {
    public void cancel();
    public long getTimeRemaining();
    public java.util.Date getNextTimeout();
    public jakarta.ejb.ScheduleExpression getSchedule();
    public jakarta.ejb.TimerHandle getHandle();
    public java.io.Serializable getInfo();
    public boolean isPersistent();
    public boolean isCalendarTimer();
    }
    public interface jakarta.ejb.TimerHandle extends java.io.Serializable {
        public jakarta.ejb.Timer getTimer();
    }
```

12.2.7. Timer Identity

Timer instances must be compared using Timer.equals(Object obj) method. The == operator should not be used for "object equality" of the timers.

12.2.8. Transactions

An enterprise bean typically creates a timer within the scope of a transaction. If the transaction is then rolled back, the timer creation is rolled back.

A timer is typically cancelled within a transaction. If the transaction is rolled back, the container rescinds the timer cancellation.

A timeout callback method on a bean with container-managed transactions must have transaction attribute REQUIRED or REQUIRES_NEW (or Required or RequiresNew if the deployment descriptor is used to specify the transaction attribute). If the container-managed transaction is rolled back, the container retries the timeout.

Note that the container must start a new transaction if the **REQUIRED** (**Required**) transaction attribute value is used. This transaction attribute value is allowed so that specification of a transaction attribute for the timeout callback method can be defaulted.

The transaction semantics described in this section apply to both persistent and non-persistent timers.

12.3. Bean Provider's Responsibilities

This section defines the Bean Provider's responsibilities.

12.3.1. Enterprise Bean Class

An enterprise bean that is to be registered with the Timer Service must have a timeout callback method. The enterprise bean class may have superclasses and/or superinterfaces. If the bean class has superclasses, the timeout method may be defined in the bean class, or in any of its superclasses.

12.3.2. TimerHandle

Since the TimerHandle interface extends java.io.Serializable, a client may serialize the handle. The serialized handle may be used later to obtain a reference to the timer identified by the handle. A TimerHandle is intended to be storable in persistent storage.

A TimerHandle must not be passed as an argument or result of an enterprise bean's remote business interface, remote interface, or web service method.

12.4. Container's Responsibilities

This section describes the responsibilities of the Container Provider to support the Enterprise Beans Timer Service.

12.4.1. TimerService, Timer, and TimerHandle Interfaces

The container must provide the implementation of the TimerService, Timer, and TimerHandle interfaces.

Timer instances must not be serializable.

The container must implement a timer handle to be usable over the lifetime of the timer.

The container must provide suitable implementations of the Timer.equals(Object obj) and hashCode() methods.

12.4.2. Automatic Timers

The container must create a timer for each automatic timer specified by means of the Schedule annotation or the deployment descriptor.

12.4.3. Timer Expiration and Timeout Callback Method

The container must call the timeout callback method after the timed duration or the absolute time specification in the timer creation method has passed. The container must also call a timeout callback method if a time matching the timer's schedule expression has been reached. The Timer Service must begin to count down the timer duration upon timer creation. The container must call a timeout callback method with the expired Timer object, unless the method is a no-arg timeout callback method.

If container-managed transaction demarcation is used and the REQUIRED or REQUIRES_NEW transaction attribute is specified or defaulted (Required or RequiresNew if the deployment descriptor is used), the container must begin a new transaction prior to invoking the timeout callback method. If the transaction fails or is rolled back, the container must retry the timeout at least once.

If the timer is a single-event timer, the container must cause the timer to no longer exist. If a jakarta.ejb.Timer interface method is subsequently invoked on the timer after the completion of the timeout callback method, the container must throw the jakarta.ejb.NoSuchObjectLocalException.

If the Bean Provider invokes the setRollbackOnly method from within the timeout callback method, the container must rollback the transaction in which the timeout callback method is invoked. This has the effect of rescinding the timer expiration. The container must retry the timeout after the transaction rollback.

Timers are persistent objects (unless explicitly created as non-persistent timers). In the event of a container crash or container shutdown, any single-event persistent timers that have expired during the intervening time before container restart must cause the corresponding timeout callback method to be invoked upon restart. Any interval persistent timers or schedule based persistent timers that have expired during the intervening time must cause the corresponding timeout callback method to be invoked at least once upon restart.

12.4.4. Timer Cancellation

When a timer's cancel method has been called, the container must cause the timer to no longer exist. If a jakarta.ejb.Timer method is subsequently invoked on the timer, the container must throw the jakarta.ejb.NoSuchObjectLocalException.

When the cancel method of an automatically created non-persistent timer has been called, the container only causes the timer in the currently running JVM to no longer exist. The container does *not* nullify the rule that creates a new non-persistent timer upon application startup.

If the transaction in which the timer cancellation occurs is rolled back, the container must restore the duration of the timer to the duration it would have had if it had not been cancelled. If the timer would

have expired by the time that the transaction failed, the failure of the transaction should result in the expired timer providing an expiration notification after the transaction rolls back.

[79] The calendar-based timer and non-persistent timer functionality is not supported for 2.1 Entity beans.

[80] This functionality may be added in a future release of this specification.

[81] In the event of race conditions, extraneous calls to the timeout callback method may occur.

[82] Note that annotation java.lang.String attributes use the empty string "" as a default, so the expression @Schedule(timezone="", ...) will result in a null value from the corresponding ScheduleExpression.getTimezone() method.

[83] Note that the default value of the info element of the Schedule annotation is the empty string "". The expression @Schedule(info="", ...) will also result in a null value from the timer's getInfo() method.

[84] There is currently no way to set the information object after timer creation. An API to do this may be added in a future release of this specification.

[85] This method may be specified on the bean class or on a superclass. If the Timeout annotation is used or the bean implements the TimedObject interface, the timeout-method deployment descriptor element, if specified, can only be used to refer to the same method.

[86] If the bean implements the TimedObject interface, the Timeout annotation may optionally be applied to the ejbTimeout method.

Chapter 13. Deployment Descriptor

This chapter defines the Enterprise Beans deployment descriptor. Overview provides an overview of the deployment descriptor. Bean Provider's Responsibilities through Container Provider's Responsibilities describe the information in the deployment descriptor from the perspective of the Enterprise Beans roles responsible for providing the information. Deployment Descriptor XML Schema defines the deployment descriptor's XML Schema elements that are specific to the Enterprise Beans architecture. The XML Schema elements that are common to the Jakarta EE Platform specifications are provided in [18].

Entity beans elements are described in the Enterprise Beans Optional Features document [2].

13.1. Overview

The deployment descriptor is part of the contract between the ejb-jar and/or .war file producer and consumer. This contract covers both the passing of enterprise beans from the Bean Provider to the Application Assembler, and from the Application Assembler to the Deployer.

An ejb-jar file or .war file produced by the Bean Provider contains one or more enterprise beans and typically does not contain application assembly instructions. An ejb-jar file or .war file produced by an Application Assembler contains one or more enterprise beans, plus application assembly information describing how the enterprise beans are combined into a single application deployment unit.

The Jakarta EE specification defines how enterprise beans and other application components contained in multiple such files can be assembled into an application.

The role of the deployment descriptor is to capture declarative information that is not included directly in the enterprise beans' code and that is intended for the consumer of the ejb-jar file or .war file.

There are two basic kinds of information in the deployment descriptor:

Enterprise beans' structural information

Structural information describes the structure of an enterprise bean and declares an enterprise bean's external dependencies. Structural information may be provided using metadata annotations in the beans' code or in the deployment descriptor. The structural information cannot, in general, be changed because doing so could break the enterprise bean's function.

• Application assembly information

Application assembly information describes how the enterprise beans in the ejb-jar file or .war file are composed into a larger application deployment unit. Providing assembly information—whether in metadata annotations or in the deployment descriptor—is optional for the ejb-jar file or .war file producer. Assembly level information can be changed without breaking the enterprise bean's function, although doing so may alter the behavior of an assembled application.

13.2. Bean Provider's Responsibilities

The Bean Provider is responsible for providing in the deployment descriptor the following structural information for each enterprise bean if this information has not be provided in metadata annotations or is to be defaulted.

The Bean Provider uses the enterprise-beans element to list the enterprise beans in the ejb-jar file or .war file.

The following annotations are component-defining annotations and cannot be overridden by the deployment descriptor:

- Stateless
- Stateful
- Singleton
- MessageDriven

The Bean Provider must provide the following information for each enterprise bean:

• Enterprise bean's name

A logical name is assigned to each enterprise bean in the ejb-jar file or .war file. The Bean Provider can specify the enterprise bean's name in the ejb-name element. If the enterprise bean's name is not explicitly specified in metadata annotations or in the deployment descriptor, it defaults to the unqualified name of the bean class.

• Enterprise bean's class

If the bean class has not been annotated with a component-defining annotation, the Bean Provider must use the <code>ejb-class</code> element of the <code>session</code> or <code>message-driven</code> deployment descriptor element to specify the fully-qualified name of the Java class that implements the enterprise bean's business methods. The Bean Provider specifies the enterprise bean's class name in the <code>ejb-class</code> element.

Enterprise bean's local business interface

If the bean class has a local business interface and neither implements the business interface nor specifies it as a local business interface using metadata annotations on the bean class, the Bean Provider must specify the fully-qualified name of the enterprise bean's local business interface in the business-local element.

• Enterprise bean's remote business interface

If the bean class has a remote business interface and neither implements nor specifies it as a remote business interface using metadata annotations on the bean class, the Bean Provider must specify the fully-qualified name of the enterprise bean's remote business interface in the business-remote element.

• Enterprise bean's remote home interface

If the bean class has a remote home interface, and the remote home interface has not been specified using metadata annotations, the Bean Provider must specify the fully-qualified name of

the enterprise bean's remote home interface in the home element.

• Enterprise bean's remote component interface

If the bean class has a remote component interface, and the remote home interface has not been specified using metadata annotations, the Bean Provider must specify the fully-qualified name of the enterprise bean's remote component interface in the remote element.

• Enterprise bean's local home interface.

If the bean class has a local home interface, and the local home interface has not been specified using metadata annotations, the Bean Provider must specify the fully-qualified name of the enterprise bean's local home interface in the local-home element.

• Enterprise bean's local component interface

If the bean class has a local component interface, and the local home interface has not been specified using metadata annotations, the Bean Provider must specify the fully-qualified name of the enterprise bean's local component interface in the local element.

• Enterprise bean's no-interface view

If the bean class exposes a no-interface view and the bean exposes at least one other client view (local, remote, 2.x local home, 2.x remote home, web service), or if the bean class does not have an empty implements clause and does not specify no-interface view using metadata annotations on the bean class, or if the metadata-complete attribute has been set to true, the Bean Provider must specify the local-bean element.

Enterprise bean's web service endpoint interface

If the bean class has a web service endpoint interface, and the interface has not been specified using metadata annotations on the bean class, the Bean Provider must specify the fully-qualified name of the enterprise bean's web service endpoint interface in the service-endpoint element. This element may only be used for stateless session beans.

• Enterprise bean's type

The enterprise bean types are: session and message-driven. The Bean Provider must use the appropriate session or message-driven element to declare the enterprise bean's structural information if a component-defining annotation has not been used for this purpose. If the bean's type has been specified by means of a component-defining annotation, its type cannot be overridden by means of the deployment descriptor. The bean's type (and its session type), if specified, must be the same as that specified in annotations.

Re-entrancy indication

Session beans and message-driven beans are never re-entrant.

Session bean's state management type

If the enterprise bean is a session bean and the bean class has not been annotated with the Stateful, Stateless, or Singleton annotation, the Bean Provider must use the session-type element to declare whether the session bean is a stateful, stateless, or singleton session bean.

• Session or message-driven bean's transaction demarcation type

If the enterprise bean is a session bean or message-driven bean, the Bean Provider may use the transaction-type element to declare whether transaction demarcation is performed by the enterprise bean or by the container. If the neither the TransactionType annotation is used nor the

transaction-type deployment descriptor element, the bean will have container managed transaction demarcation.

• Session bean's concurrency management type

If the enterprise bean is a singleton session bean, the Bean Provider may use the concurrencymanagement-type element to declare whether concurrency management is handled by the container or is performed by the Bean Provider.^[87] If neither the ConcurrencyManagement annotation is used nor the concurrency-management-type deployment descriptor element, the singleton session bean will have container-managed concurrency.

• Environment entries

The Bean Provider must declare any enterprise bean's environment entries that have not been defined by means of metadata annotations, as specified in Bean Provider's Responsibilities.

Resource manager connection factory references

The Bean Provider must declare any enterprise bean's resource manager connection factory references that have not been defined by means of metadata annotations, as specified in Bean Provider's Responsibilities.

Resource environment references

The Bean Provider must declare any enterprise bean's references to administered objects that are associated with resources and that have not been defined by means of metadata annotations, as specified in Bean Provider's Responsibilities.

• Enterprise bean's references

The Bean Provider must declare any enterprise bean's references to the remote home or remote business view of other enterprise beans that have not been defined by means of metadata annotations, as specified in Bean Provider's Responsibilities.

• Enterprise bean's local references

The Bean Provider must declare any enterprise bean's references to the local home or local business or no-interface view of other enterprise beans that have not been defined by means of metadata annotations, as specified in Bean Provider's Responsibilities.

• Web service references

The Bean Provider must declare any enterprise bean's references to web service interfaces that have not been defined by means of metadata annotations, as specified in Web Service References.

• Persistence unit references

The Bean Provider must declare any enterprise bean's references to an entity manager factory for a persistence unit that have not been defined by means of metadata annotations, as specified in Persistence Unit References.

Persistence context references

The Bean Provider must declare any enterprise bean's references to an entity manager for a persistence context that have not been defined by means of metadata annotations, as specified in Persistence Context References.

Message destination references

The Bean Provider must declare any enterprise bean's references to message destinations that have not been defined by means of metadata annotations, as specified in Bean Provider's

Responsibilities.

Security role references

The Bean Provider must declare any enterprise bean's references to security roles that have not been defined by means of metadata annotations, as specified in Declaration of Security Roles Referenced from the Bean's Code.

• Message-driven bean's configuration properties

The Bean Provider may provide input to the Deployer as to how a message-driven bean should be configured upon activation in its operational environment. Activation configuration properties for a Jakarta Messaging message-driven bean include information about a bean's intended destination type, its message selector, and its acknowledgement mode. Other bean types may make use of different properties. See [16].

Message-driven bean's destination

The Bean Provider may provide advice to the Application Assembler as to the destination type to which a message-driven bean should be assigned when linking message destinations

Interceptors

The Bean Provider must declare any interceptor classes and methods that have not been declared by means of metadata annotations.

Schedule-based timers

The Bean Provider must declare any automatic schedule-based timers that have not been declared by means of metadata annotations.

Asynchronous methods

The Bean Provider must declare any asynchronous business methods that have not been designated as asynchronous by means of metadata annotions.

• Singleton session bean initialization ordering dependencies

The Bean Provider may provide advice to the Application Assembler as to the initialization ordering dependencies among singleton session beans.

The deployment descriptor produced by the Bean Provider must conform to the XML Schema definition in Deployment Descriptor XML Schema or to the XML Schema or DTD definition from a previous version of this specification. The content of the deployment descriptor must conform to the semantics rules specified in the XML Schema or DTD comments and elsewhere in this specification.

13.3. Application Assembler's Responsibility

The Application Assembler assembles enterprise beans into deployment units. The Application Assembler's input is one or more enterprise beans, un-assembled or contained in one or more ejb-jar and/or .war files provided by one or more Bean Providers. All of the input could be combined into a single output ejb-jar file or .war file, or could be be split into multiple output ejb-jar and/or .war files. Each output ejb-jar file or .war file is either a deployment unit intended for the Deployer or a partially assembled application that is intended for another Application Assembler.

The Bean Provider and Application Assembler may be the same person or organization. In such a case,

the person or organization performs the responsibilities described both in this and the previous sections.

The Application Assembler may modify the following information that was specified by the Bean Provider:

• Values of environment entries

The Application Assembler may change existing values and/or define new values of environment properties.

• Description fields

The Application Assembler may change existing or create new description elements.

• Message-driven bean message selector

The Application Assembler may further restrict, but not replace, the value of the messageSelector activation-config-property element of a Jakarta Messaging message-driven bean—whether this was defined in metadata annotations or the deployment descriptor.

• Timer schedule attributes

The Application Assembler may override timer attributes, except for the method to which a timer's timeouts have been assigned.

In general, the Application Assembler should never modify any of the following:

• Enterprise bean's abstract schema name

The Application Assembler should not change the enterprise bean's name defined in the abstractschema-name element since Enterprise Beans QL queries may depend on the content of this element.

• Relationship role source element

The Application Assembler should not change the value of an ejb-name element in the relationship-role-source element.

If any of these elements must be modified by the Application Assembler in order to resolve name clashes during the merging of ejb-jar and/or .war files, the Application Assembler must also modify all ejb-ql query strings that depend on the value of the modified element(s).

The Application Assembler must not, in general, modify any other information listed in Bean Provider's Responsibilities that was provided in the input ejb-jar file or .war file.

The Application Assembler may, but is not required to, specify any of the following application assembly information:

• Binding of enterprise bean references

The Application Assembler may link an enterprise bean reference to another enterprise bean in the ejb-jar file or .war file or in an ejb-jar file in the same Jakarta EE application unit. The Application Assembler creates the link by adding the ejb-link element to the referencing bean. The Application Assembler uses the ejb-name of the referenced bean for the link. If there are multiple enterprise beans with the same ejb-name, the Application Assembler uses the path name specifying the location of the ejb-jar file that contains the referenced component. The path name is relative to the referencing ejb-jar file or .war file. The Application Assembler appends the ejb-name of the referenced bean to the path name separated by **#**. This allows multiple beans with the same name to be uniquely identified.

• Linking of message destination references

The Application Assembler may link message consumers and producers through common message destinations specified in the ejb-jar file or .war file or in the same Jakarta EE application unit. The Application Assembler creates the link by adding the message-destination-link element to the referencing bean.

• Security roles

The Application Assembler may define one or more security roles. The security roles define the recommended security roles for the clients of the enterprise beans. The Application Assembler defines the security roles using the security-role elements.

Method permissions

The Application Assembler may define method permissions. Method permission is a binary relation between the security roles and the methods of the business interfaces, home interfaces, component interfaces, and/or web service endpoints of the enterprise beans. The Application Assembler defines method permissions using the method-permission elements. The Application Assembler may augment or ovrride method permissions defined by the Bean Provider—whether in metadata annotations or in the deployment descriptor.

• Singleton session bean initialization ordering

The Application Assembler may define or override the depends-on initialization ordering metadata for a singleton session bean.

• Stateful timeout

The Application Assembler may define or override the stateful timeout.

• Singleton session bean startup

The Application Assembler may override the eager startup designation of a singleton session bean.

Access timeouts

The Application Assembler may override the access timeout values for methods governed by container-managed concurrency semantics of stateful and singleton session beans.

• Linking of security role references

If the Application Assembler defines security roles in the deployment descriptor, the Application Assembler may link the security role references declared by the Bean Provider to the security roles. The Application Assembler defines these links using the role-link element.

• Security identity

The Application Assembler may specify whether the caller's security identity should be used for the execution of the methods of an enterprise bean or whether a specific run-as security identity should be used. The Application Assembler may override a security identity defined by the Bean Provider—whether in metadata annotations or in the deployment descriptor

• Transaction attributes

The Application Assembler may define the value of the transaction attributes for the methods of the business interface, home interface, component interface, no-interface view, web service endpoint, and TimedObject interface of the enterprise beans that require container-managed

transaction demarcation. All session and message-driven beans declared by the Bean Provider as transaction-type Container require container-managed transaction demarcation. The Application Assembler uses the container-transaction elements to declare the transaction attributes.

• Interceptors

The Application Assembler may override, augment, and/or reorder the interceptor methods defined by the Bean Provider—whether in metadata annotations or in the deployment descriptor.

If an input ejb-jar file or .war file contains application assembly information, the Application Assembler is allowed to change the application assembly information supplied in the input file. (This could happen when the input file was produced by another Application Assembler.)

The deployment descriptor produced by the Bean Provider and/or the Application Assembler must conform to the XML Schema definition in Deployment Descriptor XML Schema or the XML Schema or DTD definition from a previous version of this specification. The content of the deployment descriptor must conform to the semantics rules specified in the XML Schema or DTD comments and elsewhere in this specification.

13.4. Container Provider's Responsibilities

The Container Provider provides tools that read and import the information contained in the XML deployment descriptor.

All Enterprise Beans 4.0 implementations must support Enterprise Beans 3.2, Enterprise Beans 3.1, Enterprise Beans 3.0, Enterprise Beans 2.1, Enterprise Beans 2.0, and Enterprise Beans 1.1 as well as Enterprise Beans 4.0 deployment descriptors. The definitions of the Enterprise Beans 3.2, Enterprise Beans 3.1, Enterprise Beans 3.1, Enterprise Beans 3.0, Enterprise Beans 2.1, Enterprise Beans 2.0, and Enterprise Beans 1.1 deployment descriptors can be found in the Enterprise Beans 3.2[1] and earlier specifications.

13.5. Deployment Descriptor XML Schema

This section provides the XML Schema for the Enterprise Beans deployment descriptor. The comments in the XML Schema specify additional requirements for the syntax and semantics that cannot be easily expressed by the XML Schema mechanism.

The content of the XML elements is in general case sensitive (i.e., unless stated otherwise). This means, for example, that

```
<transaction-type>Container</transaction-type>
```

must be used, rather than:

<transaction-type>container</transaction-type>

All valid ejb-jar deployment descriptors must conform to the XML Schema definition below or to the XML Schema or DTD definition from a previous version of this specification.

```
<?xml version="1.0" encoding="UTF-8"?>
<xsd:schema xmlns="http://www.w3.org/2001/XMLSchema"</pre>
            targetNamespace="https://jakarta.ee/xml/ns/jakartaee"
            xmlns:jakartaee="https://jakarta.ee/xml/ns/jakartaee"
            xmlns:xsd="http://www.w3.org/2001/XMLSchema"
            elementFormDefault="qualified"
            attributeFormDefault="unqualified"
            version="4.0">
 <xsd:annotation>
    <xsd:documentation>
     Copyright (c) 2009, 2020 Oracle and/or its affiliates. All rights reserved.
     This program and the accompanying materials are made available under the
     terms of the Eclipse Public License v. 2.0, which is available at
     http://www.eclipse.org/legal/epl-2.0.
     This Source Code may also be made available under the following Secondary
     Licenses when the conditions for such availability set forth in the
     Eclipse Public License v. 2.0 are satisfied: GNU General Public License,
     version 2 with the GNU Classpath Exception, which is available at
     https://www.gnu.org/software/classpath/license.html.
     SPDX-License-Identifier: EPL-2.0 OR GPL-2.0 WITH Classpath-exception-2.0
    </xsd:documentation>
 </xsd:annotation>
 <xsd:annotation>
    <xsd:documentation>
     <![CDATA]
     This is the XML Schema for the Enterprise Beans 4.0 deployment descriptor.
     All Enterprise Beans deployment descriptors must indicate
     the schema by using the Jakarta EE namespace:
     https://jakarta.ee/xml/ns/jakartaee
     and by indicating the version of the schema by
     using the version element as shown below:
     <ejb-jar xmlns="https://jakarta.ee/xml/ns/jakartaee"
     xmlns:xsi="http://www.w3.org/2001/XMLSchema-instance"
     xsi:schemaLocation="https://jakarta.ee/xml/ns/jakartaee
```

13.5. Deployment Descriptor XML Schema

```
https://jakarta.ee/xml/ns/jakartaee/ejb-jar_4_0.xsd"
     version="4.0">
     . . .
     </ejb-jar>
     The instance documents may indicate the published version of
     the schema using the xsi:schemaLocation attribute for the
     Jakarta EE namespace with the following location:
     https://jakarta.ee/xml/ns/jakartaee/ejb-jar_4_0.xsd
     11>
   </xsd:documentation>
 </xsd:annotation>
 <xsd:annotation>
   <xsd:documentation>
     The following conventions apply to all Jakarta EE
     deployment descriptor elements unless indicated otherwise.
     - In elements that specify a pathname to a file within the
     same JAR file, relative filenames (i.e., those not
     starting with "/") are considered relative to the root of
     the JAR file's namespace. Absolute filenames (i.e., those
     starting with "/") also specify names in the root of the
     JAR file's namespace. In general, relative names are
     preferred. The exception is .war files where absolute
     names are preferred for consistency with the Servlet API.
   </xsd:documentation>
 </xsd:annotation>
 <xsd:include schemaLocation="jakartaee_9.xsd"/>
<xsd:element name="ejb-jar"</pre>
              type="jakartaee:ejb-jarType">
   <xsd:annotation>
     <xsd:documentation>
       This is the root of the ejb-jar deployment descriptor.
     </xsd:documentation>
   </xsd:annotation>
   <xsd:key name="ejb-name-key">
```

```
<xsd:annotation>
        <xsd:documentation>
          The ejb-name element contains the name of an enterprise
          bean. The name must be unique within the ejb-jar file or
          .war file.
        </xsd:documentation>
      </xsd:annotation>
      <xsd:selector xpath="jakartaee:enterprise-beans/*"/>
      <xsd:field xpath="jakartaee:ejb-name"/>
    </xsd:key>
    <xsd:keyref name="ejb-name-references"</pre>
                refer="jakartaee:ejb-name-key">
      <xsd:annotation>
        <xsd:documentation>
          The keyref indicates the references from
          relationship-role-source must be to a specific ejb-name
          defined within the scope of enterprise-beans element.
        </xsd:documentation>
      </xsd:annotation>
      <xsd:selector xpath=".//jakartaee:ejb-relationship-role/jakartaee:relationship-</pre>
role-source"/>
      <xsd:field xpath="jakartaee:ejb-name"/>
    </xsd:keyref>
   <xsd:key name="role-name-key">
      <xsd:annotation>
        <xsd:documentation>
          A role-name-key is specified to allow the references
          from the security-role-refs.
        </xsd:documentation>
      </xsd:annotation>
      <xsd:selector xpath="jakartaee:assembly-descriptor/jakartaee:security-role"/>
      <xsd:field xpath="jakartaee:role-name"/>
    </xsd:key>
    <xsd:keyref name="role-name-references"</pre>
                refer="jakartaee:role-name-key">
      <xsd:annotation>
        <xsd:documentation>
          The keyref indicates the references from
          security-role-ref to a specified role-name.
        </xsd:documentation>
```

```
</xsd:annotation>
     <xsd:selector xpath="jakartaee:enterprise-beans/*/jakartaee:security-role-ref"/>
     <xsd:field xpath="jakartaee:role-link"/>
   </xsd:keyref>
 </xsd:element>
<xsd:complexType name="access-timeoutType">
   <xsd:annotation>
     <xsd:documentation>
       The access-timeoutType represents the maximum amount of
       time (in a given time unit) that the container should wait for
       a concurrency lock before throwing a timeout exception to the
       client.
       A timeout value of 0 means concurrent access is not permitted.
       A timeout value of -1 means wait indefinitely to acquire a lock.
     </xsd:documentation>
   </xsd:annotation>
   <xsd:sequence>
     <xsd:element name="timeout"</pre>
                 type="jakartaee:xsdIntegerType"/>
     <rpre><xsd:element name="unit"</pre>
                 type="jakartaee:time-unit-typeType"/>
   </xsd:sequence>
   <xsd:attribute name="id"</pre>
                 type="xsd:ID"/>
 </xsd:complexType>
<!-->
 <xsd:complexType name="async-methodType">
   <xsd:annotation>
     <xsd:documentation>
       The async-methodType element specifies that a session
       bean method has asynchronous invocation semantics.
     </xsd:documentation>
   </xsd:annotation>
   <xsd:sequence>
     <xsd:element name="method-name"</pre>
```

```
type="jakartaee:string"/>
     <xsd:element name="method-params"</pre>
                 type="jakartaee:method-paramsType"
                 minOccurs="0"/>
   </xsd:sequence>
   <xsd:attribute name="id"</pre>
                 type="xsd:ID"/>
 </xsd:complexType>
<xsd:complexType name="activation-configType">
   <xsd:annotation>
     <xsd:documentation>
       The activation-configType defines information about the
       expected configuration properties of the message-driven bean
       in its operational environment. This may include information
       about message acknowledgement, message selector, expected
       destination type, destination or connection factory lookup
       string, subscription name, etc.
       The configuration information is expressed in terms of
       name/value configuration properties.
       The properties that are recognized for a particular
       message-driven bean are determined by the messaging type.
     </xsd:documentation>
   </xsd:annotation>
   <xsd:sequence>
     <xsd:element name="description"</pre>
                 type="jakartaee:descriptionType"
                 minOccurs="0"
                 maxOccurs="unbounded"/>
     <xsd:element name="activation-config-property"</pre>
                 type="jakartaee:activation-config-propertyType"
                 maxOccurs="unbounded"/>
   </xsd:sequence>
   <xsd:attribute name="id"</pre>
                 type="xsd:ID"/>
 </xsd:complexType>
<xsd:complexType name="activation-config-propertyType">
```

```
<xsd:annotation>
    <xsd:documentation>
      The activation-config-propertyType contains a name/value
      configuration property pair for a message-driven bean.
      The properties that are recognized for a particular
      message-driven bean are determined by the messaging type.
    </xsd:documentation>
  </xsd:annotation>
  <xsd:sequence>
    <xsd:element name="activation-config-property-name"</pre>
                 type="jakartaee:xsdStringType">
      <xsd:annotation>
        <xsd:documentation>
          The activation-config-property-name element contains
          the name for an activation configuration property of
          a message-driven bean.
          For Jakarta Messaging message-driven beans, the following property
          names are recognized: acknowledgeMode,
          messageSelector, destinationType, subscriptionDurability,
          destinationLookup, connectionFactoryLookup, subscriptionName,
          and clientId.
        </xsd:documentation>
      </xsd:annotation>
    </xsd:element>
    <xsd:element name="activation-config-property-value"</pre>
                 type="jakartaee:xsdStringType">
      <xsd:annotation>
        <xsd:documentation>
          The activation-config-property-value element
          contains the value for an activation configuration
          property of a message-driven bean.
        </xsd:documentation>
      </xsd:annotation>
    </xsd:element>
  </xsd:sequence>
  <xsd:attribute name="id"</pre>
                 type="xsd:ID"/>
</xsd:complexType>
```

```
<xsd:complexType name="around-invokeType">
   <xsd:annotation>
     <xsd:documentation>
       The around-invoke type specifies a method on a
       class to be called during the around invoke portion of an
       ejb invocation. Note that each class may have only one
       around invoke method and that the method may not be
      overloaded.
      If the class element is missing then
      the class defining the callback is assumed to be the
       interceptor class or component class in scope at the
       location in the descriptor in which the around invoke
       definition appears.
     </xsd:documentation>
   </xsd:annotation>
   <xsd:sequence>
     <xsd:element name="class"</pre>
                type="jakartaee:fully-qualified-classType"
                minOccurs="0"/>
     <xsd:element name="method-name"</pre>
                type="jakartaee:java-identifierType"/>
   </xsd:sequence>
 </xsd:complexType>
<xsd:complexType name="around-timeoutType">
   <xsd:annotation>
     <xsd:documentation>
```

The around-timeout type specifies a method on a class to be called during the around-timeout portion of a timer timeout callback. Note that each class may have only one around-timeout method and that the method may not be overloaded.

If the class element is missing then the class defining the callback is assumed to be the interceptor class or component class in scope at the location in the descriptor in which the around-timeout definition appears.

```
</xsd:documentation>
   </xsd:annotation>
   <xsd:sequence>
     <xsd:element name="class"</pre>
                  type="jakartaee:fully-qualified-classType"
                  minOccurs="0"/>
     <xsd:element name="method-name"</pre>
                  type="jakartaee:java-identifierType"/>
   </xsd:sequence>
 </xsd:complexType>
<xsd:complexType name="assembly-descriptorType">
   <xsd:annotation>
     <xsd:documentation>
       The assembly-descriptorType defines
       application-assembly information.
       The application-assembly information consists of the
       following parts: the definition of security roles, the
       definition of method permissions, the definition of
       transaction attributes for enterprise beans with
       container-managed transaction demarcation, the definition
       of interceptor bindings, a list of
       methods to be excluded from being invoked, and a list of
       exception types that should be treated as application exceptions.
       All the parts are optional in the sense that they are
       omitted if the lists represented by them are empty.
       Providing an assembly-descriptor in the deployment
       descriptor is optional for the ejb-jar file or .war file producer.
     </xsd:documentation>
   </xsd:annotation>
   <xsd:sequence>
     <xsd:element name="security-role"</pre>
                  type="jakartaee:security-roleType"
                  minOccurs="0"
                  maxOccurs="unbounded"/>
     <xsd:element name="method-permission"</pre>
                  type="jakartaee:method-permissionType"
                  minOccurs="0"
                  maxOccurs="unbounded"/>
     <xsd:element name="container-transaction"</pre>
```

```
type="jakartaee:container-transactionType"
                  minOccurs="0"
                  maxOccurs="unbounded"/>
     <xsd:element name="interceptor-binding"</pre>
                  type="jakartaee:interceptor-bindingType"
                  minOccurs="0"
                  maxOccurs="unbounded"/>
     <xsd:element name="message-destination"</pre>
                  type="jakartaee:message-destinationType"
                  minOccurs="0"
                  maxOccurs="unbounded"/>
     <xsd:element name="exclude-list"</pre>
                  type="jakartaee:exclude-listType"
                  minOccurs="0"/>
     <xsd:element name="application-exception"</pre>
                  type="jakartaee:application-exceptionType"
                  minOccurs="0"
                  maxOccurs="unbounded"/>
   </xsd:sequence>
   <xsd:attribute name="id"</pre>
                  type="xsd:ID"/>
 </xsd:complexType>
<xsd:complexType name="cmp-fieldType">
   <xsd:annotation>
     <xsd:documentation>
       The cmp-fieldType describes a container-managed field. The
       cmp-fieldType contains an optional description of the field,
       and the name of the field.
     </xsd:documentation>
   </xsd:annotation>
   <xsd:sequence>
     <xsd:element name="description"</pre>
                  type="jakartaee:descriptionType"
                  minOccurs="0"
                  maxOccurs="unbounded"/>
     <xsd:element name="field-name"</pre>
                  type="jakartaee:java-identifierType">
       <xsd:annotation>
          <xsd:documentation>
           The field-name element specifies the name of a
           container managed field.
```

```
The name of the cmp-field of an entity bean with
           cmp-version 2.x must begin with a lowercase
           letter. This field is accessed by methods whose
           names consists of the name of the field specified by
           field-name in which the first letter is uppercased,
           prefixed by "get" or "set".
           The name of the cmp-field of an entity bean with
           cmp-version 1.x must denote a public field of the
           enterprise bean class or one of its superclasses.
           Support for entity beans is optional as of Enterprise Beans 3.2.
         </xsd:documentation>
       </xsd:annotation>
     </xsd:element>
   </xsd:sequence>
   <xsd:attribute name="id"</pre>
                  type="xsd:ID"/>
 </xsd:complexType>
<xsd:complexType name="cmp-versionType">
   <xsd:annotation>
     <xsd:documentation>
       The cmp-versionType specifies the version of an entity bean
       with container-managed persistence. It is used by
       cmp-version elements.
       The value must be one of the two following:
       1.x
       2.x
       Support for entity beans is optional as of Enterprise Beans 3.2.
     </xsd:documentation>
   </xsd:annotation>
   <re><xsd:simpleContent>
     <xsd:restriction base="jakartaee:string">
       <xsd:enumeration value="1.x"/>
       <xsd:enumeration value="2.x"/>
     </xsd:restriction>
   </xsd:simpleContent>
```

```
</xsd:complexType>
<xsd:complexType name="cmr-fieldType">
   <xsd:annotation>
     <xsd:documentation>
       The cmr-fieldType describes the Bean Provider's view of
       a relationship. It consists of an optional description, and
       the name and the class type of a field in the source of a
       role of a relationship. The cmr-field-name element
       corresponds to the name used for the get and set accessor
       methods for the relationship. The cmr-field-type element is
       used only for collection-valued cmr-fields. It specifies the
       type of the collection that is used.
       Support for entity beans is optional as of Enterprise Beans 3.2.
     </xsd:documentation>
   </xsd:annotation>
   <xsd:sequence>
     <xsd:element name="description"</pre>
                  type="jakartaee:descriptionType"
                  minOccurs="0"
                  maxOccurs="unbounded"/>
     <xsd:element name="cmr-field-name"</pre>
                  type="jakartaee:string">
       <xsd:annotation>
         <xsd:documentation>
           The cmr-field-name element specifies the name of a
           logical relationship field in the entity bean
           class. The name of the cmr-field must begin with a
           lowercase letter. This field is accessed by methods
           whose names consist of the name of the field
           specified by cmr-field-name in which the first
           letter is uppercased, prefixed by "get" or "set".
           Support for entity beans is optional as of Enterprise Beans 3.2.
         </xsd:documentation>
       </xsd:annotation>
     </r></xsd:element></r>
     <xsd:element name="cmr-field-type"</pre>
                  type="jakartaee:cmr-field-typeType"
                  minOccurs="0"/>
```

```
</xsd:sequence>
   <xsd:attribute name="id"</pre>
                 type="xsd:ID"/>
 </xsd:complexType>
<xsd:complexType name="cmr-field-typeType">
   <xsd:annotation>
     <xsd:documentation>
       The cmr-field-type element specifies the class of a
       collection-valued logical relationship field in the entity
       bean class. The value of an element using cmr-field-typeType
       must be either: java.util.Collection or java.util.Set.
     </xsd:documentation>
   </xsd:annotation>
   <xsd:simpleContent>
     <xsd:restriction base="jakartaee:string">
       <xsd:enumeration value="java.util.Collection"/>
       <xsd:enumeration value="java.util.Set"/>
     </xsd:restriction>
   </xsd:simpleContent>
 </xsd:complexType>
<xsd:complexType name="concurrency-management-typeType">
   <xsd:annotation>
     <xsd:documentation>
       The concurrency-management-typeType specifies the way concurrency
       is managed for a singleton or stateful session bean.
       The concurrency management type must be one of the following:
       Bean
       Container
       Bean managed concurrency can only be specified for a singleton bean.
     </xsd:documentation>
   </xsd:annotation>
   <re><xsd:simpleContent>
     <xsd:restriction base="jakartaee:string">
```

```
<xsd:enumeration value="Bean"/>
       <xsd:enumeration value="Container"/>
     </xsd:restriction>
   </xsd:simpleContent>
 </xsd:complexType>
<xsd:complexType name="concurrent-lock-typeType">
   <xsd:annotation>
     <xsd:documentation>
       The concurrent-lock-typeType specifies how the container must
       manage concurrent access to a method of a Singleton bean
       with container-managed concurrency.
       The container managed concurrency lock type must be one
       of the following :
       Read
       Write
     </xsd:documentation>
   </xsd:annotation>
   <re><xsd:simpleContent>
     <xsd:restriction base="jakartaee:string">
       <xsd:enumeration value="Read"/>
       <xsd:enumeration value="Write"/>
     </xsd:restriction>
   </xsd:simpleContent>
 </xsd:complexType>
<xsd:complexType name="concurrent-methodType">
   <xsd:annotation>
     <xsd:documentation>
       The concurrent-methodType specifies information about a method
       of a bean with container managed concurrency.
       The optional lock element specifies the kind of concurrency
       lock asssociated with the method.
       The optional access-timeout element specifies the amount of
       time (in a given time unit) the container should wait for a
```

```
concurrency lock before throwing an exception to the client.
     </xsd:documentation>
   </xsd:annotation>
   <xsd:sequence>
     <xsd:element name="method"</pre>
                   type="jakartaee:named-methodType"/>
     <xsd:element name="lock"</pre>
                   type="jakartaee:concurrent-lock-typeType"
                   minOccurs="0"/>
     <xsd:element name="access-timeout"</pre>
                   type="jakartaee:access-timeoutType"
                   minOccurs="0"/>
   </xsd:sequence>
   <xsd:attribute name="id"</pre>
                   type="xsd:ID"/>
 </xsd:complexType>
<xsd:complexType name="container-transactionType">
   <xsd:annotation>
     <xsd:documentation>
       The container-transactionType specifies how the container
       must manage transaction scopes for the enterprise bean's
       method invocations. It defines an optional description, a
       list of method elements, and a transaction attribute. The
       transaction attribute is to be applied to all the specified
       methods.
     </xsd:documentation>
   </xsd:annotation>
   <xsd:sequence>
     <xsd:element name="description"</pre>
                   type="jakartaee:descriptionType"
                   minOccurs="0"
                   maxOccurs="unbounded"/>
     <xsd:element name="method"</pre>
                   type="jakartaee:methodType"
                   maxOccurs="unbounded"/>
     <xsd:element name="trans-attribute"</pre>
                   type="jakartaee:trans-attributeType"/>
   </xsd:sequence>
   <xsd:attribute name="id"</pre>
                   type="xsd:ID"/>
 </xsd:complexType>
```

```
<xsd:complexType name="depends-onType">
   <xsd:annotation>
     <xsd:documentation>
       The depends-onType is used to express initialization
       ordering dependencies between Singleton components.
       The depends-onType specifies the names of one or more
       Singleton beans in the same application as the referring
       Singleton, each of which must be initialized before
       the referring bean.
       Each dependent bean is expressed using ejb-link syntax.
       The order in which dependent beans are initialized at
       runtime is not guaranteed to match the order in which
       they are listed.
     </xsd:documentation>
   </xsd:annotation>
   <xsd:sequence>
     <xsd:element name="ejb-name"</pre>
                 type="jakartaee:ejb-linkType"
                 minOccurs="1"
                 maxOccurs="unbounded"/>
   </xsd:sequence>
   <xsd:attribute name="id"</pre>
                 type="xsd:ID"/>
 </xsd:complexType>
<!-->
 <xsd:complexType name="ejb-classType">
   <xsd:annotation>
     <xsd:documentation>
       <![CDATA]
       The ejb-classType contains the fully-qualified name of the
       enterprise bean's class. It is used by ejb-class elements.
       Example:
       <ejb-class>com.wombat.empl.EmployeeServiceBean</ejb-class>
       ]]>
     </xsd:documentation>
```

```
</xsd:annotation>
   <re><xsd:simpleContent>
     <xsd:restriction base="jakartaee:fully-qualified-classType"/>
   </xsd:simpleContent>
 </xsd:complexType>
<xsd:complexType name="ejb-jarType">
   <xsd:annotation>
     <xsd:documentation>
       The ejb-jarType defines the root element of the Enterprise Beans
       deployment descriptor. It contains
       - an optional description of the ejb-jar file
       - an optional display name
       - an optional icon that contains a small and a large
       icon file name
       - an optional module name. Only applicable to
       stand-alone ejb-jars or ejb-jars packaged in an ear.
       Ignored if specified for an ejb-jar.xml within a .war file.
       In that case, standard .war file module-name rules apply.
       - structural information about all included
       enterprise beans that is not specified through
       annotations
       - structural information about interceptor classes
       - a descriptor for container managed relationships,
       if any.
       - an optional application-assembly descriptor
       - an optional name of an ejb-client-jar file for the
       ejb-jar.
     </xsd:documentation>
   </xsd:annotation>
   <xsd:sequence>
     <xsd:element name="module-name"</pre>
                  type="jakartaee:string"
                  minOccurs="0"/>
     <xsd:group ref="jakartaee:descriptionGroup"/>
     <xsd:element name="enterprise-beans"</pre>
                  type="jakartaee:enterprise-beansType"
                  minOccurs="0"/>
     <xsd:element name="interceptors"</pre>
                  type="jakartaee:interceptorsType"
                  minOccurs="0"/>
     <xsd:element name="relationships"</pre>
```

```
type="jakartaee:relationshipsType"
             minOccurs="0">
  <xsd:unique name="relationship-name-uniqueness">
    <xsd:annotation>
      <xsd:documentation>
        The ejb-relation-name contains the name of a
        relation. The name must be unique within
        relationships.
      </xsd:documentation>
    </xsd:annotation>
    <xsd:selector xpath="jakartaee:ejb-relation"/>
    <xsd:field xpath="jakartaee:ejb-relation-name"/>
 </xsd:unique>
</xsd:element>
<xsd:element name="assembly-descriptor"</pre>
             type="jakartaee:assembly-descriptorType"
             minOccurs="0">
 <xsd:annotation>
    <xsd:documentation>
      Providing an assembly-descriptor in the deployment
      descriptor is optional for the ejb-jar file or .war file
      producer.
    </xsd:documentation>
 </xsd:annotation>
</xsd:element>
<xsd:element name="ejb-client-jar"</pre>
             type="jakartaee:pathType"
             minOccurs="0">
 <xsd:annotation>
    <xsd:documentation>
      <![CDATA]
      The optional ejb-client-jar element specifies a JAR
      file that contains the class files necessary for a
      client program to access the
      enterprise beans in the ejb-jar file.
      Example:
            <ejb-client-jar>employee service client.jar
            </ejb-client-jar>
      11>
    </xsd:documentation>
  </xsd:annotation>
```

13.5. Deployment Descriptor XML Schema

```
</xsd:element>
  </xsd:sequence>
  <xsd:attribute name="version"</pre>
                 type="jakartaee:dewey-versionType"
                 fixed="4.0"
                 use="required">
    <xsd:annotation>
      <xsd:documentation>
        The version specifies the version of the
        Enterprise Beans specification that the instance document must
        comply with. This information enables deployment tools
        to validate a particular Enterprise Beans Deployment
        Descriptor with respect to a specific version of the Enterprise Beans
        schema.
      </xsd:documentation>
    </xsd:annotation>
  </xsd:attribute>
  <xsd:attribute name="metadata-complete"</pre>
                 type="xsd:boolean">
    <xsd:annotation>
      <xsd:documentation>
        The metadata-complete attribute defines whether this
        deployment descriptor and other related deployment
        descriptors for this module (e.g., web service
        descriptors) are complete, or whether the class
        files available to this module and packaged with
        this application should be examined for annotations
        that specify deployment information.
        If metadata-complete is set to "true", the deployment
        tool must ignore any annotations that specify deployment
        information, which might be present in the class files
        of the application.
        If metadata-complete is not specified or is set to
        "false", the deployment tool must examine the class
        files of the application for annotations, as
        specified by the specifications.
      </xsd:documentation>
    </xsd:annotation>
  </xsd:attribute>
  <xsd:attribute name="id"</pre>
                 type="xsd:ID"/>
</xsd:complexType>
```

```
<xsd:complexType name="ejb-nameType">
   <xsd:annotation>
     <xsd:documentation>
       <! [CDATA]
       The ejb-nameType specifies an enterprise bean's name. It is
       used by ejb-name elements. This name is assigned by the
       file producer to name the enterprise bean in the
       ejb-jar file or .war file's deployment descriptor. The name must be
       unique among the names of the enterprise beans in the same
       ejb-jar file or .war file.
       There is no architected relationship between the used
       ejb-name in the deployment descriptor and the JNDI name that
       the Deployer will assign to the enterprise bean's home.
       The name for an entity bean must conform to the lexical
       rules for an NMTOKEN.
       Example:
       <ejb-name>EmployeeService</ejb-name>
       11>
     </xsd:documentation>
   </xsd:annotation>
   <xsd:simpleContent>
     <xsd:restriction base="jakartaee:xsdNMTOKENType"/>
   </xsd:simpleContent>
 </xsd:complexType>
<xsd:complexType name="ejb-relationType">
   <xsd:annotation>
     <xsd:documentation>
       The ejb-relationType describes a relationship between two
       entity beans with container-managed persistence. It is used
       by ejb-relation elements. It contains a description; an
       optional ejb-relation-name element; and exactly two
       relationship role declarations, defined by the
       ejb-relationship-role elements. The name of the
       relationship, if specified, is unique within the ejb-jar
```

```
file.
       Support for entity beans is optional as of Enterprise Beans 3.2.
     </xsd:documentation>
   </xsd:annotation>
   <xsd:sequence>
     <xsd:element name="description"</pre>
                  type="jakartaee:descriptionType"
                  minOccurs="0"
                  maxOccurs="unbounded"/>
     <xsd:element name="ejb-relation-name"</pre>
                  type="jakartaee:string"
                  minOccurs="0">
       <xsd:annotation>
         <xsd:documentation>
           The ejb-relation-name element provides a unique name
           within the ejb-jar file for a relationship.
         </xsd:documentation>
       </xsd:annotation>
     </xsd:element>
     <xsd:element name="ejb-relationship-role"</pre>
                  type="jakartaee:ejb-relationship-roleType"
                  minOccurs="2"
                  maxOccurs="2"/>
   </xsd:sequence>
   <xsd:attribute name="id"</pre>
                  type="xsd:ID"/>
 </xsd:complexType>
<xsd:complexType name="ejb-relationship-roleType">
   <xsd:annotation>
     <xsd:documentation>
       <![CDATA]
       The ejb-relationship-roleType describes a role within a
       relationship. There are two roles in each relationship.
       The ejb-relationship-roleType contains an optional
       description; an optional name for the relationship role; a
       specification of the multiplicity of the role; an optional
       specification of cascade-delete functionality for the role;
       the role source; and a declaration of the cmr-field, if any,
       by means of which the other side of the relationship is
```

```
accessed from the perspective of the role source.
    The multiplicity and role-source element are mandatory.
    The relationship-role-source element designates an entity
    bean by means of an ejb-name element. For bidirectional
    relationships, both roles of a relationship must declare a
    relationship-role-source element that specifies a cmr-field
    in terms of which the relationship is accessed. The lack of
    a cmr-field element in an ejb-relationship-role specifies
    that the relationship is unidirectional in navigability and
    the entity bean that participates in the relationship is
    "not aware" of the relationship.
    Example:
    <eib-relation>
    <ejb-relation-name>Product-LineItem</ejb-relation-name>
    <ejb-relationship-role>
          <ejb-relationship-role-name>product-has-lineitems
          </ejb-relationship-role-name>
          <multiplicity>One</multiplicity>
          <relationship-role-source>
          <ejb-name>ProductEJB</ejb-name>
          </relationship-role-source>
    </ejb-relationship-role>
    </ejb-relation>
   Support for entity beans is optional as of Enterprise Beans 3.2.
   11>
 </xsd:documentation>
</xsd:annotation>
<xsd:sequence>
 <xsd:element name="description"</pre>
               type="jakartaee:descriptionType"
               minOccurs="0"
               maxOccurs="unbounded"/>
 <xsd:element name="eib-relationship-role-name"</pre>
               type="jakartaee:string"
               minOccurs="0">
    <xsd:annotation>
      <xsd:documentation>
        The ejb-relationship-role-name element defines a
        name for a role that is unique within an
        ejb-relation. Different relationships can use the
        same name for a role.
```

```
</xsd:documentation>
       </xsd:annotation>
     </r></xsd:element></r>
     <xsd:element name="multiplicity"</pre>
                  type="jakartaee:multiplicityType"/>
     <xsd:element name="cascade-delete"</pre>
                  type="jakartaee:emptyType"
                  minOccurs="0">
       <xsd:annotation>
         <xsd:documentation>
           The cascade-delete element specifies that, within a
           particular relationship, the lifetime of one or more
           entity beans is dependent upon the lifetime of
           another entity bean. The cascade-delete element can
           only be specified for an ejb-relationship-role
           element contained in an ejb-relation element in
           which the other ejb-relationship-role
           element specifies a multiplicity of One.
           Support for entity beans is optional as of Enterprise Beans 3.2.
         </xsd:documentation>
       </xsd:annotation>
     </rd></rd>
     <xsd:element name="relationship-role-source"</pre>
                  type="jakartaee:relationship-role-sourceType"/>
     <xsd:element name="cmr-field"</pre>
                  type="jakartaee:cmr-fieldType"
                  minOccurs="0"/>
   </xsd:sequence>
   <xsd:attribute name="id"</pre>
                  type="xsd:ID"/>
 </xsd:complexType>
<xsd:complexType name="enterprise-beansType">
   <xsd:annotation>
     <xsd:documentation>
       The enterprise-beansType declares one or more enterprise
       beans. Each bean can be a session, entity or message-driven
       bean.
     </xsd:documentation>
```

```
</xsd:annotation>
<xsd:choice maxOccurs="unbounded">
 <xsd:element name="session"</pre>
               type="jakartaee:session-beanType">
    <xsd:unique name="session-ejb-local-ref-name-uniqueness">
      <xsd:annotation>
        <xsd:documentation>
          The ejb-ref-name element contains the name of
          an enterprise bean reference. The enterprise bean reference is an entry in
          the component's environment and is relative to the
          java:comp/env context. The name must be unique within
          the component.
          It is recommended that name be prefixed with "ejb/".
        </xsd:documentation>
      </xsd:annotation>
      <xsd:selector xpath="jakartaee:ejb-local-ref"/>
      <xsd:field xpath="jakartaee:ejb-ref-name"/>
    </xsd:unique>
    <xsd:unique name="session-ejb-ref-name-uniqueness">
      <xsd:annotation>
        <xsd:documentation>
          The ejb-ref-name element contains the name of an enterprise bean
          reference. The enterprise bean reference is an entry in the
          component's environment and is relative to the
          java:comp/env context. The name must be unique
          within the component.
          It is recommended that name is prefixed with "ejb/".
        </xsd:documentation>
      </xsd:annotation>
      <xsd:selector xpath="jakartaee:ejb-ref"/>
      <xsd:field xpath="jakartaee:ejb-ref-name"/>
   </xsd:unique>
   <xsd:unique name="session-resource-env-ref-uniqueness">
      <xsd:annotation>
        <xsd:documentation>
          The resource-env-ref-name element specifies the name
          of a resource environment reference; its value is
          the environment entry name used in the component
          code. The name is a JNDI name relative to the
          java:comp/env context and must be unique within an
          component.
```

```
</xsd:documentation>
  </xsd:annotation>
  <xsd:selector xpath="jakartaee:resource-env-ref"/>
  <xsd:field xpath="jakartaee:resource-env-ref-name"/>
</xsd:unique>
<xsd:unique name="session-message-destination-ref-uniqueness">
  <xsd:annotation>
    <xsd:documentation>
      The message-destination-ref-name element specifies the name
     of a message destination reference; its value is
      the message destination reference name used in the component
      code. The name is a JNDI name relative to the
      java:comp/env context and must be unique within an
      component.
    </xsd:documentation>
  </xsd:annotation>
  <xsd:selector xpath="jakartaee:message-destination-ref"/>
  <xsd:field xpath="jakartaee:message-destination-ref-name"/>
</xsd:unique>
<xsd:unique name="session-res-ref-name-uniqueness">
  <xsd:annotation>
    <xsd:documentation>
      The res-ref-name element specifies the name of a
      resource manager connection factory reference. The name
      is a JNDI name relative to the java:comp/env context.
      The name must be unique within an component.
    </xsd:documentation>
  </xsd:annotation>
  <xsd:selector xpath="jakartaee:resource-ref"/>
  <xsd:field xpath="jakartaee:res-ref-name"/>
</xsd:unique>
<xsd:unique name="session-env-entry-name-uniqueness">
  <xsd:annotation>
    <xsd:documentation>
      The env-entry-name element contains the name of a
      component's environment entry. The name is a JNDI
      name relative to the java:comp/env context. The
      name must be unique within an component.
    </xsd:documentation>
  </xsd:annotation>
  <xsd:selector xpath="jakartaee:env-entry"/>
```

```
<xsd:field xpath="jakartaee:env-entry-name"/>
  </xsd:unique>
</xsd:element>
<xsd:element name="entity"</pre>
             type="jakartaee:entity-beanType">
  <xsd:unique name="entity-ejb-local-ref-name-uniqueness">
    <xsd:annotation>
      <xsd:documentation>
        The ejb-ref-name element contains the name of
        an enterprise bean reference. The enterprise bean reference is an entry in
        the component's environment and is relative to the
        java:comp/env context. The name must be unique within
        the component.
        It is recommended that name be prefixed with "ejb/".
      </xsd:documentation>
    </xsd:annotation>
    <xsd:selector xpath="jakartaee:ejb-local-ref"/>
    <xsd:field xpath="jakartaee:ejb-ref-name"/>
  </xsd:unique>
  <xsd:unique name="entity-ejb-ref-name-uniqueness">
    <xsd:annotation>
      <xsd:documentation>
        The ejb-ref-name element contains the name of an enterprise bean
        reference. The enterprise bean reference is an entry in the
        component's environment and is relative to the
        java:comp/env context. The name must be unique
        within the component.
        It is recommended that name is prefixed with "ejb/".
      </xsd:documentation>
    </xsd:annotation>
    <xsd:selector xpath="jakartaee:ejb-ref"/>
    <xsd:field xpath="jakartaee:ejb-ref-name"/>
  </xsd:unique>
  <xsd:unique name="entity-resource-env-ref-uniqueness">
    <xsd:annotation>
      <xsd:documentation>
        The resource-env-ref-name element specifies the name
        of a resource environment reference; its value is
        the environment entry name used in the component
        code. The name is a JNDI name relative to the
        java:comp/env context and must be unique within an
```

```
component.
    </xsd:documentation>
  </xsd:annotation>
  <xsd:selector xpath="jakartaee:resource-env-ref"/>
  <xsd:field xpath="jakartaee:resource-env-ref-name"/>
</xsd:unique>
<xsd:unique name="entity-message-destination-ref-uniqueness">
  <xsd:annotation>
    <xsd:documentation>
      The message-destination-ref-name element specifies the name
      of a message destination reference; its value is
      the message destination reference name used in the component
      code. The name is a JNDI name relative to the
      java:comp/env context and must be unique within an
      component.
    </xsd:documentation>
  </xsd:annotation>
  <xsd:selector xpath="jakartaee:message-destination-ref"/>
  <xsd:field xpath="jakartaee:message-destination-ref-name"/>
</xsd:unique>
<xsd:unique name="entity-res-ref-name-uniqueness">
  <xsd:annotation>
    <xsd:documentation>
      The res-ref-name element specifies the name of a
      resource manager connection factory reference. The name
      is a JNDI name relative to the java:comp/env context.
      The name must be unique within an component.
    </xsd:documentation>
  </xsd:annotation>
  <xsd:selector xpath="jakartaee:resource-ref"/>
  <xsd:field xpath="jakartaee:res-ref-name"/>
</xsd:unique>
<xsd:unique name="entity-env-entry-name-uniqueness">
  <xsd:annotation>
    <xsd:documentation>
      The env-entry-name element contains the name of a
      component's environment entry. The name is a JNDI
      name relative to the java:comp/env context. The
      name must be unique within an component.
    </xsd:documentation>
  </xsd:annotation>
```

```
<xsd:selector xpath="jakartaee:env-entry"/>
    <xsd:field xpath="jakartaee:env-entry-name"/>
  </xsd:unique>
</r></xsd:element></r>
<xsd:element name="message-driven"</pre>
             type="jakartaee:message-driven-beanType">
  <xsd:unique name="messaged-ejb-local-ref-name-uniqueness">
    <xsd:annotation>
      <xsd:documentation>
        The ejb-ref-name element contains the name of
        an enterprise bean reference. The enterprise bean reference is an entry in
        the component's environment and is relative to the
        java:comp/env context. The name must be unique within
        the component.
        It is recommended that name be prefixed with "ejb/".
      </xsd:documentation>
    </xsd:annotation>
    <xsd:selector xpath="jakartaee:ejb-local-ref"/>
    <xsd:field xpath="jakartaee:ejb-ref-name"/>
  </xsd:unique>
 <xsd:unique name="messaged-ejb-ref-name-uniqueness">
    <xsd:annotation>
      <xsd:documentation>
        The ejb-ref-name element contains the name of an enterprise bean
        reference. The enterprise bean reference is an entry in the
        component's environment and is relative to the
        java:comp/env context. The name must be unique
        within the component.
        It is recommended that name is prefixed with "ejb/".
      </xsd:documentation>
    </xsd:annotation>
    <xsd:selector xpath="jakartaee:ejb-ref"/>
    <xsd:field xpath="jakartaee:ejb-ref-name"/>
  </xsd:unique>
  <xsd:unique name="messaged-resource-env-ref-uniqueness">
    <xsd:annotation>
      <xsd:documentation>
        The resource-env-ref-name element specifies the name
        of a resource environment reference; its value is
        the environment entry name used in the component
        code. The name is a JNDI name relative to the
```

```
java:comp/env context and must be unique within an
      component.
    </xsd:documentation>
  </xsd:annotation>
  <xsd:selector xpath="jakartaee:resource-env-ref"/>
  <xsd:field xpath="jakartaee:resource-env-ref-name"/>
</xsd:unique>
<xsd:unique name="messaged-message-destination-ref-uniqueness">
  <xsd:annotation>
    <xsd:documentation>
      The message-destination-ref-name element specifies the name
      of a message destination reference; its value is
      the message destination reference name used in the component
      code. The name is a JNDI name relative to the
      java:comp/env context and must be unique within an
      component.
    </xsd:documentation>
  </xsd:annotation>
  <xsd:selector xpath="jakartaee:message-destination-ref"/>
  <xsd:field xpath="jakartaee:message-destination-ref-name"/>
</xsd:unique>
<xsd:unique name="messaged-res-ref-name-uniqueness">
  <xsd:annotation>
    <xsd:documentation>
      The res-ref-name element specifies the name of a
      resource manager connection factory reference. The name
      is a JNDI name relative to the java:comp/env context.
      The name must be unique within an component.
    </xsd:documentation>
  </xsd:annotation>
  <xsd:selector xpath="jakartaee:resource-ref"/>
  <xsd:field xpath="jakartaee:res-ref-name"/>
</xsd:unique>
<xsd:unique name="messaged-env-entry-name-uniqueness">
  <xsd:annotation>
    <xsd:documentation>
      The env-entry-name element contains the name of a
      component's environment entry. The name is a JNDI
      name relative to the java:comp/env context. The
      name must be unique within an component.
    </xsd:documentation>
```

```
</xsd:annotation>
         <xsd:selector xpath="jakartaee:env-entry"/>
         <xsd:field xpath="jakartaee:env-entry-name"/>
       </xsd:unique>
     </xsd:element>
   </xsd:choice>
   <xsd:attribute name="id"</pre>
                  type="xsd:ID"/>
 </xsd:complexType>
<xsd:complexType name="entity-beanType">
   <xsd:annotation>
     <xsd:documentation>
       Support for entity beans is optional as of Enterprise Beans 3.2.
       The entity-beanType declares an entity bean. The declaration
       consists of:
       - an optional description
       - an optional display name
       - an optional icon element that contains a small and a large
       icon file name
       - a unique name assigned to the enterprise bean
       in the deployment descriptor
       - an optional mapped-name element that can be used to provide
       vendor-specific deployment information such as the physical
       jndi-name of the entity bean's remote home interface. This
       element is not required to be supported by all implementations.
       Any use of this element is non-portable.
       - the names of the entity bean's remote home
       and remote interfaces, if any
       - the names of the entity bean's local home and local
       interfaces, if any
       - the entity bean's implementation class
       - the optional entity bean's persistence management type. If
       this element is not specified it is defaulted to Container.
       - the entity bean's primary key class name
       - an indication of the entity bean's reentrancy
       - an optional specification of the
       entity bean's cmp-version
       - an optional specification of the entity bean's
       abstract schema name
       - an optional list of container-managed fields
       - an optional specification of the primary key
```

field - an optional declaration of the bean's environment entries - an optional declaration of the bean's enterprise bean references - an optional declaration of the bean's local enterprise bean references - an optional declaration of the bean's web service references - an optional declaration of the security role references - an optional declaration of the security identity to be used for the execution of the bean's methods - an optional declaration of the bean's resource manager connection factory references - an optional declaration of the bean's resource environment references - an optional declaration of the bean's message destination references - an optional set of query declarations for finder and select methods for an entity bean with cmp-version 2.x. The optional abstract-schema-name element must be specified for an entity bean with container-managed persistence and cmp-version 2.x. The optional primkey-field may be present in the descriptor if the entity's persistence-type is Container. The optional cmp-version element may be present in the descriptor if the entity's persistence-type is Container. If the persistence-type is Container and the cmp-version element is not specified, its value defaults to 2.x. The optional home and remote elements must be specified if the entity bean cmp-version is 1.x. The optional home and remote elements must be specified if the entity bean has a remote home and remote interface. The optional local-home and local elements must be specified if the entity bean has a local home and local interface. Either both the local-home and the local elements or both the home and the remote elements must be specified. The optional query elements must be present if the

```
persistence-type is Container and the cmp-version is 2.x and
    query methods other than findByPrimaryKey have been defined
    for the entity bean.
    The other elements that are optional are "optional" in the
    sense that they are omitted if the lists represented by them
    are empty.
    At least one cmp-field element must be present in the
    descriptor if the entity's persistence-type is Container and
    the cmp-version is 1.x, and none must not be present if the
    entity's persistence-type is Bean.
  </xsd:documentation>
</xsd:annotation>
<xsd:sequence>
  <xsd:group ref="jakartaee:descriptionGroup"/>
  <xsd:element name="ejb-name"</pre>
               type="jakartaee:ejb-nameType"/>
  <xsd:element name="mapped-name"</pre>
               type="jakartaee:xsdStringType"
               minOccurs="0"/>
  <xsd:element name="home"</pre>
               type="jakartaee:homeType"
               minOccurs="0"/>
  <xsd:element name="remote"</pre>
               type="jakartaee:remoteType"
               minOccurs="0"/>
  <xsd:element name="local-home"</pre>
               type="jakartaee:local-homeType"
               minOccurs="0"/>
  <xsd:element name="local"</pre>
               type="jakartaee:localType"
               minOccurs="0"/>
  <xsd:element name="ejb-class"</pre>
               type="jakartaee:ejb-classType"/>
  <xsd:element name="persistence-type"</pre>
               type="jakartaee:persistence-typeType"/>
  <xsd:element name="prim-key-class"</pre>
               type="jakartaee:fully-qualified-classType">
    <xsd:annotation>
      <xsd:documentation>
        The prim-key-class element contains the
        fully-qualified name of an
        entity bean's primary key class.
        If the definition of the primary key class is
```

```
deferred to deployment time, the prim-key-class
      element should specify java.lang.Object.
      Support for entity beans is optional as of Enterprise Beans 3.2.
    </xsd:documentation>
  </xsd:annotation>
</rd></rd>
<xsd:element name="reentrant"</pre>
             type="jakartaee:true-falseType">
 <xsd:annotation>
    <xsd:documentation>
      The reentrant element specifies whether an entity
      bean is reentrant or not.
      The reentrant element must be one of the two
      following: true or false
    </xsd:documentation>
  </xsd:annotation>
</rd></rd>
<xsd:element name="cmp-version"</pre>
             type="jakartaee:cmp-versionType"
             minOccurs="0"/>
<xsd:element name="abstract-schema-name"</pre>
             type="jakartaee:java-identifierType"
             minOccurs="0">
  <xsd:annotation>
    <xsd:documentation>
      The abstract-schema-name element specifies the name
      of the abstract schema type of an entity bean with
      cmp-version 2.x. It is used in Enterprise Beans QL queries.
      For example, the abstract-schema-name for an entity
      bean whose local interface is
      com.acme.commerce.Order might be Order.
      Support for entity beans is optional as of Enterprise Beans 3.2.
    </xsd:documentation>
  </xsd:annotation>
</r>sd:element></r>
<xsd:element name="cmp-field"</pre>
             type="jakartaee:cmp-fieldType"
             minOccurs="0"
             maxOccurs="unbounded"/>
```

```
<xsd:element name="primkey-field"</pre>
                  type="jakartaee:string"
                  minOccurs="0">
       <xsd:annotation>
         <xsd:documentation>
           The primkey-field element is used to specify the
           name of the primary key field for an entity with
           container-managed persistence.
           The primkey-field must be one of the fields declared
           in the cmp-field element, and the type of the field
           must be the same as the primary key type.
           The primkey-field element is not used if the primary
           key maps to multiple container-managed fields
           (i.e. the key is a compound key). In this case, the
           fields of the primary key class must be public, and
           their names must correspond to the field names of
           the entity bean class that comprise the key.
           Support for entity beans is optional as of Enterprise Beans 3.2.
         </xsd:documentation>
       </xsd:annotation>
     </rd></rd>
     <xsd:group ref="jakartaee:jndiEnvironmentRefsGroup"/>
     <xsd:element name="security-role-ref"</pre>
                  type="jakartaee:security-role-refType"
                  minOccurs="0"
                  maxOccurs="unbounded"/>
     <xsd:element name="security-identity"</pre>
                  type="jakartaee:security-identityType"
                  minOccurs="0"/>
     <xsd:element name="query"</pre>
                  type="jakartaee:queryType"
                  minOccurs="0"
                  maxOccurs="unbounded"/>
   </xsd:sequence>
   <xsd:attribute name="id"</pre>
                  type="xsd:ID"/>
 </xsd:complexType>
<xsd:complexType name="exclude-listType">
   <xsd:annotation>
```

```
<xsd:documentation>
       The exclude-listType specifies one or more methods which
       the Assembler marks to be uncallable.
       If the method permission relation contains methods that are
       in the exclude list, the Deployer should consider those
       methods to be uncallable.
     </xsd:documentation>
   </xsd:annotation>
   <xsd:sequence>
     <xsd:element name="description"</pre>
                  type="jakartaee:descriptionType"
                  minOccurs="0"
                  maxOccurs="unbounded"/>
     <xsd:element name="method"</pre>
                  type="jakartaee:methodType"
                  maxOccurs="unbounded"/>
   </xsd:sequence>
   <xsd:attribute name="id"</pre>
                  type="xsd:ID"/>
 </xsd:complexType>
<xsd:complexType name="application-exceptionType">
   <xsd:annotation>
     <xsd:documentation>
       The application-exceptionType declares an application
       exception. The declaration consists of:
       - the exception class. When the container receives
       an exception of this type, it is required to
       forward this exception as an applcation exception
       to the client regardless of whether it is a checked
       or unchecked exception.
       - an optional rollback element. If this element is
       set to true, the container must rollback the current
       transaction before forwarding the exception to the
       client. If not specified, it defaults to false.
       - an optional inherited element. If this element is
       set to true, subclasses of the exception class type
       are also automatically considered application
       exceptions (unless overriden at a lower level).
       If set to false, only the exception class type is
```

```
considered an application-exception, not its
       exception subclasses. If not specified, this
       value defaults to true.
     </xsd:documentation>
   </xsd:annotation>
   <xsd:sequence>
     <xsd:element name="exception-class"</pre>
                  type="jakartaee:fully-qualified-classType"/>
     <xsd:element name="rollback"</pre>
                  type="jakartaee:true-falseType"
                  minOccurs="0"/>
     <xsd:element name="inherited"</pre>
                  type="jakartaee:true-falseType"
                  minOccurs="0"/>
   </xsd:sequence>
   <xsd:attribute name="id"</pre>
                  type="xsd:ID"/>
 </xsd:complexType>
<xsd:complexType name="interceptorsType">
   <xsd:annotation>
     <xsd:documentation>
       The interceptorsType element declares one or more interceptor
       classes used by components within this ejb-jar file or .war file. The
declaration
       consists of :
       - An optional description.
        - One or more interceptor elements.
     </xsd:documentation>
   </xsd:annotation>
   <xsd:sequence>
     <xsd:element name="description"</pre>
                  type="jakartaee:descriptionType"
                  minOccurs="0"
                  maxOccurs="unbounded"/>
     <xsd:element name="interceptor"</pre>
                  type="jakartaee:interceptorType"
                  maxOccurs="unbounded"/>
   </xsd:sequence>
   <xsd:attribute name="id"</pre>
                  type="xsd:ID"/>
```

```
</xsd:complexType>
<xsd:complexType name="interceptorType">
   <xsd:annotation>
      <xsd:documentation>
       The interceptorType element declares information about a single
       interceptor class. It consists of :
       - An optional description.
       - The fully-qualified name of the interceptor class.
       - An optional list of around invoke methods declared on the
       interceptor class and/or its super-classes.
       - An optional list of around timeout methods declared on the
       interceptor class and/or its super-classes.
        - An optional list environment dependencies for the interceptor
       class and/or its super-classes.
        - An optional list of post-activate methods declared on the
       interceptor class and/or its super-classes.
        - An optional list of pre-passivate methods declared on the
       interceptor class and/or its super-classes.
     </xsd:documentation>
   </xsd:annotation>
   <xsd:sequence>
     <xsd:element name="description"</pre>
                  type="jakartaee:descriptionType"
                  minOccurs="0"
                  maxOccurs="unbounded"/>
     <xsd:element name="interceptor-class"</pre>
                  type="jakartaee:fully-qualified-classType"/>
     <xsd:element name="around-invoke"</pre>
                  type="jakartaee:around-invokeType"
                  minOccurs="0"
                  maxOccurs="unbounded"/>
     <xsd:element name="around-timeout"</pre>
                  type="jakartaee:around-timeoutType"
                  minOccurs="0"
                  maxOccurs="unbounded"/>
     <xsd:element name="around-construct"</pre>
                  type="jakartaee:lifecycle-callbackType"
                  minOccurs="0"
                  maxOccurs="unbounded"/>
     <xsd:group ref="jakartaee:jndiEnvironmentRefsGroup"/>
     <xsd:element name="post-activate"</pre>
```

```
type="jakartaee:lifecycle-callbackType"
                  minOccurs="0"
                  maxOccurs="unbounded"/>
     <xsd:element name="pre-passivate"</pre>
                  type="jakartaee:lifecycle-callbackType"
                  minOccurs="0"
                  maxOccurs="unbounded"/>
   </xsd:sequence>
   <xsd:attribute name="id"</pre>
                  type="xsd:ID"/>
 </xsd:complexType>
<xsd:complexType name="interceptor-bindingType">
   <xsd:annotation>
     <xsd:documentation>
       <![CDATA]
       The interceptor-bindingType element describes the binding of
       interceptor classes to beans within the ejb-jar file or .war file.
       It consists of :
       - An optional description.
       - The name of an ejb within the module or the wildcard value "*",
       which is used to define interceptors that are bound to all
       beans in the ejb-jar file or .war file.
       - A list of interceptor classes that are bound to the contents of
       the ejb-name element or a specification of the total ordering
       over the interceptors defined for the given level and above.
       - An optional exclude-default-interceptors element. If set to true,
       specifies that default interceptors are not to be applied to
       a bean-class and/or business method.
       - An optional exclude-class-interceptors element. If set to true,
       specifies that class interceptors are not to be applied to
       a business method.
       - An optional set of method elements for describing the name/params
       of a method-level interceptor.
       Interceptors bound to all classes using the wildcard syntax
       "*" are default interceptors for the components in the ejb-jar file or .war file.
       In addition, interceptors may be bound at the level of the bean
       class (class-level interceptors) or business methods (method-level
       interceptors ).
       The binding of interceptors to classes is additive. If interceptors
       are bound at the class-level and/or default-level as well as the
```

method-level, both class-level and/or default-level as well as

```
method-level will apply.
The method-name element may be used to bind a constructor-level
interceptor using the unqualified name of the bean class as the value;
the optional method-params elements identify the constructor if a bean
class has a constructor annotated with the Inject annotation in addition
to a no-arg constructor.
There are four possible styles of the interceptor element syntax :
1.
<interceptor-binding>
<ejb-name>*</ejb-name>
<interceptor-class>INTERCEPTOR</interceptor-class>
</interceptor-binding>
Specifying the ejb-name as the wildcard value "*" designates
default interceptors (interceptors that apply to all session and
message-driven beans contained in the ejb-jar file or .war file).
2.
<interceptor-binding>
<ejb-name>EJBNAME</ejb-name>
<interceptor-class>INTERCEPTOR</interceptor-class>
</interceptor-binding>
This style is used to refer to interceptors associated with the
specified enterprise bean(class-level interceptors).
3.
<interceptor-binding>
<ejb-name>EJBNAME</ejb-name>
<interceptor-class>INTERCEPTOR</interceptor-class>
<method>
<method-name>METHOD</method-name>
</method>
</interceptor-binding>
This style is used to associate a method-level interceptor with
the specified enterprise bean. If there are multiple methods
with the same overloaded name, the element of this style refers
to all the methods with the overloaded name. Method-level
interceptors can only be associated with business methods of the
bean class.
              Note that the wildcard value "*" cannot be used
to specify method-level interceptors.
4.
```

<interceptor-binding>

```
<ejb-name>EJBNAME</ejb-name>
<interceptor-class>INTERCEPTOR</interceptor-class>
<method>
<method-name>METHOD</method-name>
<method-params>
<method-param>PARAM-1</method-param>
<method-param>PARAM-2</method-param>
...
<method-param>PARAM-N</method-param>
</method-params>
</method>
</interceptor-binding>
```

This style is used to associate a method-level interceptor with the specified method of the specified enterprise bean. This style is used to refer to a single method within a set of methods with an overloaded name. The values PARAM-1 through PARAM-N are the fully-qualified Java types of the method's input parameters (if the method has no input arguments, the method-params element contains no method-param elements). Arrays are specified by the array element's type, followed by one or more pair of square

]]>

brackets (e.g. int[][]).

```
</xsd:documentation>
</xsd:annotation>
<xsd:sequence>
  <xsd:element name="description"</pre>
                type="jakartaee:descriptionType"
                minOccurs="0"
               maxOccurs="unbounded"/>
  <xsd:element name="ejb-name"</pre>
                type="jakartaee:string"/>
  <xsd:choice>
    <xsd:element name="interceptor-class"</pre>
                  type="jakartaee:fully-qualified-classType"
                  minOccurs="0"
                  maxOccurs="unbounded"/>
    <xsd:element name="interceptor-order"</pre>
                  type="jakartaee:interceptor-orderType"
                  minOccurs="1"/>
  </xsd:choice>
  <xsd:element name="exclude-default-interceptors"</pre>
                type="jakartaee:true-falseType"
                minOccurs="0"/>
  <xsd:element name="exclude-class-interceptors"</pre>
                type="jakartaee:true-falseType"
                minOccurs="0"/>
```

```
<xsd:element name="method"</pre>
                type="jakartaee:named-methodType"
                minOccurs="0"/>
   </xsd:sequence>
   <xsd:attribute name="id"</pre>
                type="xsd:ID"/>
 </xsd:complexType>
<xsd:complexType name="interceptor-orderType">
   <xsd:annotation>
     <xsd:documentation>
      The interceptor-orderType element describes a total ordering
      of interceptor classes.
     </xsd:documentation>
   </xsd:annotation>
   <xsd:sequence>
     <xsd:element name="interceptor-class"</pre>
                type="jakartaee:fully-qualified-classType"
                minOccurs="1"
                maxOccurs="unbounded"/>
   </xsd:sequence>
   <xsd:attribute name="id"</pre>
                type="xsd:ID"/>
 </xsd:complexType>
<xsd:complexType name="named-methodType">
   <xsd:sequence>
     <xsd:element name="method-name"</pre>
                type="jakartaee:string"/>
     <xsd:element name="method-params"</pre>
                type="jakartaee:method-paramsType"
                minOccurs="0"/>
   </xsd:sequence>
   <xsd:attribute name="id"</pre>
                type="xsd:ID"/>
 </xsd:complexType>
<!-->
```

```
<xsd:complexType name="init-methodType">
   <xsd:sequence>
     <xsd:element name="create-method"</pre>
                 type="jakartaee:named-methodType"/>
     <xsd:element name="bean-method"</pre>
                 type="jakartaee:named-methodType"/>
   </xsd:sequence>
   <xsd:attribute name="id"</pre>
                 type="xsd:ID"/>
 </xsd:complexType>
<xsd:complexType name="remove-methodType">
   <xsd:sequence>
     <xsd:element name="bean-method"</pre>
                 type="jakartaee:named-methodType"/>
     <xsd:element name="retain-if-exception"</pre>
                 type="jakartaee:true-falseType"
                 minOccurs="0"/>
   </xsd:sequence>
   <xsd:attribute name="id"</pre>
                 type="xsd:ID"/>
 </xsd:complexType>
<xsd:complexType name="message-driven-beanType">
   <xsd:annotation>
     <xsd:documentation>
       The message-driven element declares a message-driven
       bean. The declaration consists of:
       - an optional description
       - an optional display name
       - an optional icon element that contains a small and a large
       icon file name.
       - a name assigned to the enterprise bean in
       the deployment descriptor
       - an optional mapped-name element that can be used to provide
       vendor-specific deployment information such as the physical
       indi-name of destination from which this message-driven bean
       should consume. This element is not required to be supported
       by all implementations. Any use of this element is non-portable.
       - the message-driven bean's implementation class
```

```
- an optional declaration of the bean's messaging
    type
    - an optional declaration of the bean's timeout method for
    handling programmatically created timers
    - an optional declaration of timers to be automatically created at
    deployment time
    - the optional message-driven bean's transaction management
    type. If it is not defined, it is defaulted to Container.
    - an optional declaration of the bean's
   message-destination-type
    - an optional declaration of the bean's
   message-destination-link
    - an optional declaration of the message-driven bean's
    activation configuration properties
    - an optional list of the message-driven bean class and/or
    superclass around-invoke methods.
    - an optional list of the message-driven bean class and/or
    superclass around-timeout methods.
    - an optional declaration of the bean's environment
    entries
    - an optional declaration of the bean's enterprise bean references
    - an optional declaration of the bean's local enterprise bean
          references
    - an optional declaration of the bean's web service
    references
    - an optional declaration of the security role
    references
    - an optional declaration of the security
    identity to be used for the execution of the bean's
   methods
    - an optional declaration of the bean's
    resource manager connection factory
    references
    - an optional declaration of the bean's resource
    environment references.
    - an optional declaration of the bean's message
    destination references
 </xsd:documentation>
</xsd:annotation>
<xsd:sequence>
 <xsd:group ref="jakartaee:descriptionGroup"/>
 <xsd:element name="ejb-name"</pre>
               type="jakartaee:ejb-nameType"/>
 <xsd:element name="mapped-name"</pre>
               type="jakartaee:xsdStringType"
               minOccurs="0"/>
 <xsd:element name="ejb-class"</pre>
```

```
type="jakartaee:ejb-classType"
             minOccurs="0">
  <xsd:annotation>
    <xsd:documentation>
      The ejb-class element specifies the fully qualified name
      of the bean class for this ejb. It is required unless
      there is a component-defining annotation for the same
      ejb-name.
    </xsd:documentation>
  </xsd:annotation>
</r>sd:element></r>
<xsd:element name="messaging-type"</pre>
             type="jakartaee:fully-qualified-classType"
             minOccurs="0">
  <xsd:annotation>
    <xsd:documentation>
      The messaging-type element specifies the message
      listener interface of the message-driven bean.
    </xsd:documentation>
  </xsd:annotation>
</xsd:element>
<xsd:element name="timeout-method"</pre>
             type="jakartaee:named-methodType"
             minOccurs="0">
  <xsd:annotation>
    <xsd:documentation>
      The timeout-method element specifies the method that
      will receive callbacks for programmatically
      created timers.
    </xsd:documentation>
  </xsd:annotation>
</rd></rd>
<xsd:element name="timer"</pre>
             type="jakartaee:timerType"
             minOccurs="0"
             maxOccurs="unbounded"/>
<xsd:element name="transaction-type"</pre>
             type="jakartaee:transaction-typeType"
             minOccurs="0"/>
<xsd:element name="message-destination-type"</pre>
             type="jakartaee:message-destination-typeType"
             minOccurs="0"/>
```

```
<xsd:element name="message-destination-link"</pre>
                  type="jakartaee:message-destination-linkType"
                  minOccurs="0"/>
     <xsd:element name="activation-config"</pre>
                  type="jakartaee:activation-configType"
                  minOccurs="0"/>
     <xsd:element name="around-invoke"</pre>
                  type="jakartaee:around-invokeType"
                  minOccurs="0"
                  maxOccurs="unbounded"/>
     <xsd:element name="around-timeout"</pre>
                  type="jakartaee:around-timeoutType"
                  minOccurs="0"
                  maxOccurs="unbounded"/>
     <xsd:group ref="jakartaee:jndiEnvironmentRefsGroup"/>
     <xsd:element name="security-role-ref"</pre>
                  type="jakartaee:security-role-refType"
                  minOccurs="0"
                  maxOccurs="unbounded">
     </xsd:element>
     <xsd:element name="security-identity"</pre>
                  type="jakartaee:security-identityType"
                  minOccurs="0"/>
   </xsd:sequence>
   <xsd:attribute name="id"</pre>
                  type="xsd:ID"/>
 </xsd:complexType>
<xsd:complexType name="methodType">
   <xsd:annotation>
     <xsd:documentation>
       <! [CDATA]
       The methodType is used to denote a method of an enterprise
       bean. The method may be any of the following or a set of
       any of the following methods may be designated:
       business interface method
       home interface method
       component interface method
       web service endpoint interface method
       no-interface view method
       singleton session bean lifecycle callback method
       stateful session bean lifecycle callback method (see
       limitations)
       timeout callback method
       message-driven bean message listener method
```

The ejb-name element must be the name of one of the enterprise beans declared in the deployment descriptor. The optional method-intf element allows distinguishing between a method with the same signature that is multiply defined across any of the above. The method-name element specifies the method name. The optional method-params elements identify a single method among multiple methods with an overloaded method name. There are three possible styles of using methodType element within a method element: 1. <method> <ejb-name>EJBNAME</ejb-name> <method-name>*</method-name> </method> This style is used to refer to all of the following methods of the specified enterprise bean: business interface methods home interface methods component interface methods web service endpoint interface methods no-interface view methods singleton session bean lifecycle callback methods timeout callback methods message-driven bean message listener method This style may also be used in combination with the method-intf element that contains LifecycleCallback as the value to specify transaction attributes of a stateful session bean PostConstruct, PreDestroy, PrePassivate, and PostActivate lifecycle callback methods or to override transaction attributes of a singleton session bean PostConstruct and PreDestroy lifecycle callback methods. 2. <method> <ejb-name>EJBNAME</ejb-name> <method-name>METHOD</method-name> </method> This style is used to refer to the specified method of the specified enterprise bean. If there are multiple methods with the same overloaded name, the element of

name. This style may be used to refer to stateful session bean PostConstruct, PreDestroy, PrePassivate, and PostActivate lifecycle callback methods to specify their transaction attributes if any of the following is true: there is only one method with this name in the specified enterprise bean all overloaded methods with this name in the specified enterprise bean are lifecycle callback methods method-intf element is specified and it contains LifecycleCallback as the value 3. <method> <ejb-name>EJBNAME</ejb-name> <method-name>MFTHOD</method-name> <method-params> <method-param>PARAM-1</method-param> <method-param>PARAM-2</method-param> <method-param>PARAM-n</method-param> </method-params> </method> This style is used to refer to a single method within a set of methods with an overloaded name. PARAM-1 through PARAM-n are the fully-qualified Java types of the method's input parameters (if the method has no input arguments, the method-params element contains no method-param elements). Arrays are specified by the array element's type, followed by one or more pair of square brackets (e.g. int[][]). If a method with the same name and signature is defined on more than one interface of an enterprise bean, this style refers to all those methods. Examples: Style 1: The following method element refers to all of the following methods of the EmployeeService bean: no interface view methods business interface methods home interface methods component business interface methods singleton session bean lifecycle callback methods, if any timeout callback methods

web service endpoint interface methods

```
message-driven bean message listener methods (if the bean
a message-driven bean)
<method>
<ejb-name>EmployeeService</ejb-name>
<method-name>*</method-name>
</method>
Style 2: The following method element refers to all the
create methods of the EmployeeService bean's home
interface(s).
<method>
<ejb-name>EmployeeService</ejb-name>
<method-name>create</method-name>
</method>
Style 3: The following method element refers to the
create(String firstName, String LastName) method of the
EmployeeService bean's home interface(s).
<method>
<ejb-name>EmployeeService</ejb-name>
<method-name>create</method-name>
<method-params>
      <method-param>java.lang.String</method-param>
      <method-param>java.lang.String</method-param>
</method-params>
</method>
The following example illustrates a Style 3 element with
more complex parameter types. The method
foobar(char s, int i, int[] iar, mypackage.MyClass mycl,
mypackage.MyClass[][] myclaar) would be specified as:
<method>
<ejb-name>EmployeeService</ejb-name>
<method-name>foobar</method-name>
<method-params>
      <method-param>char</method-param>
      <method-param>int</method-param>
      <method-param>int[]</method-param>
      <method-param>mypackage.MyClass</method-param>
      <method-param>mypackage.MyClass[][]</method-param>
</method-params>
</method>
```

The optional method-intf element can be used when it becomes

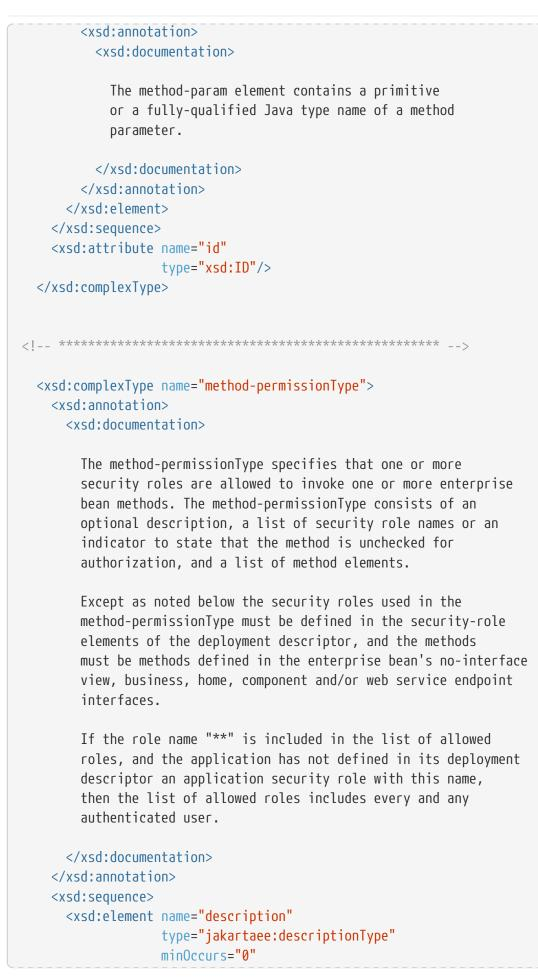
```
necessary to differentiate between a method that is defined
multiple times with the same name and signature across any
of the following methods of an enterprise bean:
business interface methods
home interface methods
component interface methods
web service endpoint methods
no-interface view methods
singleton or stateful session bean lifecycle callback methods
timeout callback methods
message-driven bean message listener methods
However, if the same method is a method of both the local
business interface, and the local component interface,
the same attribute applies to the method for both interfaces.
Likewise, if the same method is a method of both the remote
business interface and the remote component interface, the same
attribute applies to the method for both interfaces.
For example, the method element
<method>
<ejb-name>EmployeeService</ejb-name>
<method-intf>Remote</method-intf>
<method-name>create</method-name>
<method-params>
      <method-param>java.lang.String</method-param>
      <method-param>java.lang.String</method-param>
</method-params>
</method>
can be used to differentiate the create(String, String)
method defined in the remote interface from the
create(String, String) method defined in the remote home
interface, which would be defined as
<method>
<ejb-name>EmployeeService</ejb-name>
<method-intf>Home</method-intf>
<method-name>create</method-name>
<method-params>
      <method-param>java.lang.String</method-param>
      <method-param>java.lang.String</method-param>
</method-params>
</method>
and the create method that is defined in the local home
interface which would be defined as
```

```
<method>
      <ejb-name>EmployeeService</ejb-name>
      <method-intf>LocalHome</method-intf>
      <method-name>create</method-name>
      <method-params>
            <method-param>java.lang.String</method-param>
            <method-param>java.lang.String</method-param>
      </method-params>
      </method>
      The method-intf element can be used with all three Styles
      of the method element usage. For example, the following
      method element example could be used to refer to all the
      methods of the EmployeeService bean's remote home interface
      and the remote business interface.
      <method>
      <ejb-name>EmployeeService</ejb-name>
      <method-intf>Home</method-intf>
      <method-name>*</method-name>
      </method>
      11>
    </xsd:documentation>
  </xsd:annotation>
  <xsd:sequence>
    <xsd:element name="description"</pre>
                 type="jakartaee:descriptionType"
                 minOccurs="0"
                 maxOccurs="unbounded"/>
    <xsd:element name="ejb-name"</pre>
                 type="jakartaee:ejb-nameType"/>
    <xsd:element name="method-intf"</pre>
                 type="jakartaee:method-intfType"
                 minOccurs="0">
    </xsd:element>
    <xsd:element name="method-name"</pre>
                 type="jakartaee:method-nameType"/>
    <xsd:element name="method-params"</pre>
                 type="jakartaee:method-paramsType"
                 minOccurs="0"/>
  </xsd:sequence>
  <xsd:attribute name="id"</pre>
                 type="xsd:ID"/>
</xsd:complexType>
```

<xsd:complexType name="method-intfType"> <xsd:annotation> <xsd:documentation> The method-intf element allows a method element to differentiate between the methods with the same name and signature that are multiply defined across the home and component interfaces (e.g, in both an enterprise bean's remote and local interfaces or in both an enterprise bean's home and remote interfaces, etc.); the component and web service endpoint interfaces, and so on. Local applies to the local component interface, local business interfaces, and the no-interface view. Remote applies to both remote component interface and the remote business interfaces. ServiceEndpoint refers to methods exposed through a web service endpoint. Timer refers to the bean's timeout callback methods. MessageEndpoint refers to the methods of a message-driven bean's message-listener interface. LifecycleCallback refers to the PostConstruct and PreDestroy lifecycle callback methods of a singleton session bean and to the PostConstruct, PreDestroy, PrePassivate, and PostActivate lifecycle callback methods of a stateful session bean. The method-intf element must be one of the following: Home Remote LocalHome Local ServiceEndpoint Timer MessageEndpoint LifecycleCallback </xsd:documentation> </xsd:annotation> <re><xsd:simpleContent>

<xsd:restriction base="jakartaee:string">

```
<xsd:enumeration value="Home"/>
       <xsd:enumeration value="Remote"/>
       <xsd:enumeration value="LocalHome"/>
       <xsd:enumeration value="Local"/>
       <xsd:enumeration value="ServiceEndpoint"/>
       <xsd:enumeration value="Timer"/>
       <xsd:enumeration value="MessageEndpoint"/>
       <xsd:enumeration value="LifecycleCallback"/>
     </xsd:restriction>
   </xsd:simpleContent>
 </xsd:complexType>
<xsd:complexType name="method-nameType">
   <xsd:annotation>
     <xsd:documentation>
       The method-nameType contains a name of an enterprise
       bean method or the asterisk (*) character. The asterisk is
       used when the element denotes all the methods of an
       enterprise bean's client view interfaces.
     </xsd:documentation>
   </xsd:annotation>
   <re><xsd:simpleContent>
     <xsd:restriction base="jakartaee:string"/>
   </xsd:simpleContent>
 </xsd:complexType>
<!-->
 <xsd:complexType name="method-paramsType">
   <xsd:annotation>
     <xsd:documentation>
       The method-paramsType defines a list of the
       fully-qualified Java type names of the method parameters.
     </xsd:documentation>
   </xsd:annotation>
   <xsd:sequence>
     <xsd:element name="method-param"</pre>
                 type="jakartaee:java-typeType"
                 minOccurs="0"
                 maxOccurs="unbounded">
```



```
maxOccurs="unbounded"/>
     <xsd:choice>
       <xsd:element name="role-name"</pre>
                    type="jakartaee:role-nameType"
                    maxOccurs="unbounded"/>
       <xsd:element name="unchecked"</pre>
                    type="jakartaee:emptyType">
         <xsd:annotation>
           <xsd:documentation>
             The unchecked element specifies that a method is
             not checked for authorization by the container
             prior to invocation of the method.
           </xsd:documentation>
         </xsd:annotation>
       </xsd:element>
     </xsd:choice>
     <xsd:element name="method"</pre>
                  type="jakartaee:methodType"
                  maxOccurs="unbounded"/>
   </xsd:sequence>
   <xsd:attribute name="id"</pre>
                  type="xsd:ID"/>
 </xsd:complexType>
<xsd:complexType name="multiplicityType">
   <xsd:annotation>
     <xsd:documentation>
       The multiplicityType describes the multiplicity of the
       role that participates in a relation.
       The value must be one of the two following:
       0ne
       Many
       Support for entity beans is optional as of Enterprise Beans 3.2.
     </xsd:documentation>
   </xsd:annotation>
   <re><xsd:simpleContent>
     <xsd:restriction base="jakartaee:string">
       <xsd:enumeration value="One"/>
```

```
<xsd:enumeration value="Many"/>
     </xsd:restriction>
   </xsd:simpleContent>
 </xsd:complexType>
<xsd:complexType name="persistence-typeType">
   <xsd:annotation>
     <xsd:documentation>
       The persistence-typeType specifies an entity bean's persistence
       management type.
       The persistence-type element must be one of the two following:
       Bean
       Container
       Support for entity beans is optional as of Enterprise Beans 3.2.
     </xsd:documentation>
   </xsd:annotation>
   <re><xsd:simpleContent>
     <xsd:restriction base="jakartaee:string">
       <xsd:enumeration value="Bean"/>
       <xsd:enumeration value="Container"/>
     </xsd:restriction>
   </xsd:simpleContent>
 </xsd:complexType>
<!-->
 <xsd:complexType name="queryType">
   <xsd:annotation>
     <xsd:documentation>
       The queryType defines a finder or select
       query. It contains
       - an optional description of the query
       - the specification of the finder or select
       method it is used by
          - an optional specification of the result type
            mapping, if the query is for a select method
            and entity objects are returned.
          - the Enterprise Beans QL query string that defines the query.
```

```
Queries that are expressible in Enterprise Beans QL must use the ejb-ql
       element to specify the query. If a query is not expressible
       in Enterprise Beans QL, the description element should be used to
       describe the semantics of the query and the ejb-ql element
       should be empty.
       The result-type-mapping is an optional element. It can only
       be present if the query-method specifies a select method
       that returns entity objects. The default value for the
       result-type-mapping element is "Local".
     </xsd:documentation>
   </xsd:annotation>
   <xsd:sequence>
     <xsd:element name="description"</pre>
                  type="jakartaee:descriptionType"
                  minOccurs="0"/>
     <xsd:element name="query-method"</pre>
                  type="jakartaee:guery-methodType"/>
     <xsd:element name="result-type-mapping"</pre>
                  type="jakartaee:result-type-mappingType"
                  minOccurs="0"/>
     <xsd:element name="ejb-gl"</pre>
                  type="jakartaee:xsdStringType"/>
   </xsd:sequence>
   <xsd:attribute name="id"</pre>
                  type="xsd:ID"/>
 </xsd:complexType>
<xsd:complexType name="query-methodType">
   <xsd:annotation>
     <xsd:documentation>
       <![CDATA]
       The query-method specifies the method for a finder or select
       query.
       The method-name element specifies the name of a finder or select
       method in the entity bean's implementation class.
       Each method-param must be defined for a query-method using the
       method-params element.
       It is used by the query-method element.
```

```
Example:
       <query>
       <description>Method finds large orders</description>
       <query-method>
             <method-name>findLargeOrders</method-name>
             <method-params></method-params>
       </query-method>
       <ejb-ql>
           SELECT OBJECT(o) FROM Order o
             WHERE o.amount > 1000
       </ejb-gl>
       </query>
       Support for entity beans is optional as of Enterprise Beans 3.2.
       11>
     </xsd:documentation>
   </xsd:annotation>
   <xsd:sequence>
     <xsd:element name="method-name"</pre>
                  type="jakartaee:method-nameType"/>
     <xsd:element name="method-params"</pre>
                  type="jakartaee:method-paramsType"/>
   </xsd:sequence>
   <xsd:attribute name="id"</pre>
                  type="xsd:ID"/>
 </xsd:complexType>
<!-->
 <xsd:complexType name="relationship-role-sourceType">
   <xsd:annotation>
     <xsd:documentation>
       The relationship-role-sourceType designates the source of a
       role that participates in a relationship. A
       relationship-role-sourceType is used by
       relationship-role-source elements to uniquely identify an
       entity bean.
       Support for entity beans is optional as of Enterprise Beans 3.2.
     </xsd:documentation>
   </xsd:annotation>
   <xsd:sequence>
     <xsd:element name="description"</pre>
```

```
type="jakartaee:descriptionType"
                  minOccurs="0"
                  maxOccurs="unbounded"/>
     <xsd:element name="ejb-name"</pre>
                  type="jakartaee:ejb-nameType"/>
   </xsd:sequence>
   <xsd:attribute name="id"</pre>
                  type="xsd:ID"/>
 </xsd:complexType>
<xsd:complexType name="relationshipsType">
   <xsd:annotation>
     <xsd:documentation>
       The relationshipsType describes the relationships in
       which entity beans with container-managed persistence
       participate. The relationshipsType contains an optional
       description; and a list of ejb-relation elements, which
       specify the container managed relationships.
       Support for entity beans is optional as of Enterprise Beans 3.2.
     </xsd:documentation>
   </xsd:annotation>
   <xsd:sequence>
     <xsd:element name="description"</pre>
                  type="jakartaee:descriptionType"
                  minOccurs="0"
                  maxOccurs="unbounded"/>
     <xsd:element name="ejb-relation"</pre>
                  type="jakartaee:ejb-relationType"
                  maxOccurs="unbounded">
       <xsd:unique name="role-name-uniqueness">
         <xsd:annotation>
           <xsd:documentation>
             The ejb-relationship-role-name contains the name of a
             relationship role. The name must be unique within
             a relationship, but can be reused in different
             relationships.
           </xsd:documentation>
         </xsd:annotation>
         <xsd:selector xpath=".//jakartaee:ejb-relationship-role-name"/>
         <xsd:field xpath="."/>
```

```
</xsd:unique>
     </xsd:element>
   </xsd:sequence>
   <xsd:attribute name="id"</pre>
                 type="xsd:ID"/>
 </xsd:complexType>
<xsd:complexType name="result-type-mappingType">
   <xsd:annotation>
     <xsd:documentation>
       The result-type-mappingType is used in the query element to
       specify whether an abstract schema type returned by a query
       for a select method is to be mapped to an EJBLocalObject or
       EJBObject type.
       The value must be one of the following:
       Local
       Remote
     </xsd:documentation>
   </xsd:annotation>
   <re><xsd:simpleContent>
     <xsd:restriction base="jakartaee:string">
       <xsd:enumeration value="Local"/>
       <xsd:enumeration value="Remote"/>
     </xsd:restriction>
   </xsd:simpleContent>
 </xsd:complexType>
<!-->
 <xsd:complexType name="security-identityType">
   <xsd:annotation>
     <xsd:documentation>
       The security-identityType specifies whether the caller's
       security identity is to be used for the execution of the
       methods of the enterprise bean or whether a specific run-as
       identity is to be used. It contains an optional description
       and a specification of the security identity to be used.
     </xsd:documentation>
```

```
</xsd:annotation>
   <xsd:sequence>
     <xsd:element name="description"</pre>
                  type="jakartaee:descriptionType"
                  minOccurs="0"
                  maxOccurs="unbounded"/>
     <xsd:choice>
       <xsd:element name="use-caller-identity"</pre>
                    type="jakartaee:emptyType">
         <xsd:annotation>
           <xsd:documentation>
             The use-caller-identity element specifies that
             the caller's security identity be used as the
             security identity for the execution of the
             enterprise bean's methods.
           </xsd:documentation>
         </xsd:annotation>
       </xsd:element>
       <xsd:element name="run-as"</pre>
                    type="jakartaee:run-asType"/>
     </xsd:choice>
   </xsd:sequence>
   <xsd:attribute name="id"</pre>
                  type="xsd:ID"/>
 </xsd:complexType>
<xsd:complexType name="session-beanType">
   <xsd:annotation>
     <xsd:documentation>
       The session-beanType declares an session bean. The
       declaration consists of:
       - an optional description
       - an optional display name
       - an optional icon element that contains a small and a large
       icon file name
       - a name assigned to the enterprise bean
       in the deployment description
       - an optional mapped-name element that can be used to provide
       vendor-specific deployment information such as the physical
       indi-name of the session bean's remote home/business interface.
       This element is not required to be supported by all
```

implementations. Any use of this element is non-portable. - the names of all the remote or local business interfaces, if anv - the names of the session bean's remote home and remote interfaces, if any - the names of the session bean's local home and local interfaces, if any - an optional declaration that this bean exposes a no-interface view - the name of the session bean's web service endpoint interface, if any - the session bean's implementation class - the session bean's state management type - an optional declaration of a stateful session bean's timeout value - an optional declaration of the session bean's timeout method for handling programmatically created timers - an optional declaration of timers to be automatically created at deployment time - an optional declaration that a Singleton bean has eager initialization - an optional declaration of a Singleton/Stateful bean's concurrency management type - an optional declaration of the method locking metadata for a Singleton with container managed concurrency - an optional declaration of the other Singleton beans in the application that must be initialized before this bean - an optional declaration of the session bean's asynchronous methods - the optional session bean's transaction management type. If it is not present, it is defaulted to Container. - an optional declaration of a stateful session bean's afterBegin, beforeCompletion, and/or afterCompletion methods - an optional list of the session bean class and/or superclass around-invoke methods. - an optional list of the session bean class and/or superclass around-timeout methods. - an optional declaration of the bean's environment entries - an optional declaration of the bean's enterprise bean references - an optional declaration of the bean's local enterprise bean references - an optional declaration of the bean's web service references - an optional declaration of the security role references - an optional declaration of the security identity to be used for the execution of the bean's methods - an optional declaration of the bean's resource

```
manager connection factory references
    - an optional declaration of the bean's resource
    environment references.
    - an optional declaration of the bean's message
    destination references
    - an optional specification as to whether the stateful
    session bean is passivation capable or not. If not
    specified, the bean is assumed to be passivation capable
    The elements that are optional are "optional" in the sense
    that they are omitted when if lists represented by them are
    empty.
    The service-endpoint element may only be specified if the
    bean is a stateless session bean.
  </xsd:documentation>
</xsd:annotation>
<xsd:sequence>
  <xsd:group ref="jakartaee:descriptionGroup"/>
  <xsd:element name="ejb-name"</pre>
               type="jakartaee:ejb-nameType"/>
  <xsd:element name="mapped-name"</pre>
               type="jakartaee:xsdStringType"
               minOccurs="0"/>
  <xsd:element name="home"</pre>
               type="jakartaee:homeType"
               minOccurs="0"/>
  <xsd:element name="remote"</pre>
               type="jakartaee:remoteType"
               minOccurs="0"/>
  <xsd:element name="local-home"</pre>
               type="jakartaee:local-homeType"
               minOccurs="0"/>
  <xsd:element name="local"</pre>
               type="jakartaee:localType"
               minOccurs="0"/>
  <xsd:element name="business-local"</pre>
               type="jakartaee:fully-qualified-classType"
               minOccurs="0"
               maxOccurs="unbounded"/>
  <xsd:element name="business-remote"</pre>
               type="jakartaee:fully-qualified-classType"
               minOccurs="0"
               maxOccurs="unbounded"/>
  <xsd:element name="local-bean"</pre>
               type="jakartaee:emptyType"
               minOccurs="0">
```

```
<xsd:annotation>
    <xsd:documentation>
      The local-bean element declares that this
      session bean exposes a no-interface Local client view.
    </xsd:documentation>
 </xsd:annotation>
</xsd:element>
<xsd:element name="service-endpoint"</pre>
             type="jakartaee:fully-qualified-classType"
             minOccurs="0">
  <xsd:annotation>
    <xsd:documentation>
      The service-endpoint element contains the
      fully-qualified name of the enterprise bean's web
      service endpoint interface. The service-endpoint
      element may only be specified for a stateless
      session bean. The specified interface must be a
      valid Jakarta XML RPC service endpoint interface.
    </xsd:documentation>
  </xsd:annotation>
</xsd:element>
<xsd:element name="ejb-class"</pre>
             type="jakartaee:ejb-classType"
             minOccurs="0">
  <xsd:annotation>
    <xsd:documentation>
      The ejb-class element specifies the fully qualified name
      of the bean class for this ejb. It is required unless
      there is a component-defining annotation for the same
      ejb-name.
    </xsd:documentation>
 </xsd:annotation>
</xsd:element>
<xsd:element name="session-type"</pre>
             type="jakartaee:session-typeType"
             minOccurs="0"/>
<xsd:element name="stateful-timeout"</pre>
             type="jakartaee:stateful-timeoutType"
             minOccurs="0"/>
<xsd:element name="timeout-method"</pre>
             type="jakartaee:named-methodType"
             minOccurs="0">
```

```
<xsd:annotation>
    <xsd:documentation>
      The timeout-method element specifies the method that
      will receive callbacks for programmatically
      created timers.
    </xsd:documentation>
  </xsd:annotation>
</r>sd:element>
<xsd:element name="timer"</pre>
             type="jakartaee:timerType"
             minOccurs="0"
             maxOccurs="unbounded"/>
<xsd:element name="init-on-startup"</pre>
             type="jakartaee:true-falseType"
             minOccurs="0">
  <xsd:annotation>
    <xsd:documentation>
      The init-on-startup element specifies that a Singleton
      bean has eager initialization.
      This element can only be specified for singleton session
      beans.
    </xsd:documentation>
  </xsd:annotation>
</xsd:element>
<xsd:element name="concurrency-management-type"</pre>
             type="jakartaee:concurrency-management-typeType"
             minOccurs="0"/>
<xsd:element name="concurrent-method"</pre>
             type="jakartaee:concurrent-methodType"
             minOccurs="0"
             maxOccurs="unbounded"/>
<xsd:element name="depends-on"</pre>
             type="jakartaee:depends-onType"
             minOccurs="0"/>
<xsd:element name="init-method"</pre>
             type="jakartaee:init-methodType"
             minOccurs="0"
             maxOccurs="unbounded">
  <xsd:annotation>
    <xsd:documentation>
      The init-method element specifies the mappings for
      Enterprise Beans 2.x style create methods for an Enterprise Beans 3.x bean.
      This element can only be specified for stateful
```

```
session beans.
    </xsd:documentation>
  </xsd:annotation>
</xsd:element>
<xsd:element name="remove-method"</pre>
             type="jakartaee:remove-methodType"
             minOccurs="0"
             maxOccurs="unbounded">
  <xsd:annotation>
    <xsd:documentation>
      The remove-method element specifies the mappings for
      Enterprise Beans 2.x style remove methods for an Enterprise Beans 3.x bean.
      This element can only be specified for stateful
      session beans.
    </xsd:documentation>
  </xsd:annotation>
</rd></rd>
<xsd:element name="async-method"</pre>
             type="jakartaee:async-methodType"
             minOccurs="0"
             maxOccurs="unbounded"/>
<xsd:element name="transaction-type"</pre>
             type="jakartaee:transaction-typeType"
             minOccurs="0"/>
<xsd:element name="after-begin-method"</pre>
             type="jakartaee:named-methodType"
             minOccurs="0"/>
<xsd:element name="before-completion-method"</pre>
             type="jakartaee:named-methodType"
             minOccurs="0"/>
<xsd:element name="after-completion-method"</pre>
             type="jakartaee:named-methodType"
             minOccurs="0"/>
<xsd:element name="around-invoke"</pre>
             type="jakartaee:around-invokeType"
             minOccurs="0"
             maxOccurs="unbounded"/>
<xsd:element name="around-timeout"</pre>
             type="jakartaee:around-timeoutType"
             minOccurs="0"
             maxOccurs="unbounded"/>
<xsd:group ref="jakartaee:jndiEnvironmentRefsGroup"/>
<xsd:element name="post-activate"</pre>
             type="jakartaee:lifecycle-callbackType"
             minOccurs="0"
```

```
maxOccurs="unbounded"/>
     <xsd:element name="pre-passivate"</pre>
                  type="jakartaee:lifecycle-callbackType"
                  minOccurs="0"
                  maxOccurs="unbounded"/>
     <xsd:element name="security-role-ref"</pre>
                  type="jakartaee:security-role-refType"
                  minOccurs="0"
                  maxOccurs="unbounded"/>
     <xsd:element name="security-identity"</pre>
                  type="jakartaee:security-identityType"
                  minOccurs="0"/>
     <xsd:element name="passivation-capable"</pre>
                  type="xsd:boolean"
                  default="true"
                  minOccurs="0">
       <xsd:annotation>
         <xsd:documentation>
           The passivation-capable element specifies whether the
           stateful session bean is passivation capable or not.
           If not specified, the bean is assumed to be passivation
           capable.
         </xsd:documentation>
       </xsd:annotation>
     </xsd:element>
   </xsd:sequence>
   <xsd:attribute name="id"</pre>
                  type="xsd:ID"/>
 </xsd:complexType>
<!-->
 <xsd:complexType name="session-typeType">
   <xsd:annotation>
     <xsd:documentation>
       The session-typeType describes whether the session bean is a
       singleton, stateful or stateless session. It is used by
       session-type elements.
       The value must be one of the three following:
       Singleton
       Stateful
       Stateless
```

```
</xsd:documentation>
   </xsd:annotation>
   <re><xsd:simpleContent>
     <xsd:restriction base="jakartaee:string">
       <xsd:enumeration value="Singleton"/>
       <xsd:enumeration value="Stateful"/>
       <xsd:enumeration value="Stateless"/>
     </xsd:restriction>
   </xsd:simpleContent>
 </xsd:complexType>
<xsd:complexType name="stateful-timeoutType">
   <xsd:annotation>
     <xsd:documentation>
       The stateful-timeoutType represents the amount of time
       a stateful session bean can be idle(not receive any client
       invocations) before it is eligible for removal by the container.
       A timeout value of 0 means the bean is immediately eligible for removal.
       A timeout value of -1 means the bean will never be removed due to timeout.
     </xsd:documentation>
   </xsd:annotation>
   <xsd:sequence>
     <xsd:element name="timeout"</pre>
                 type="jakartaee:xsdIntegerType"/>
     <rpre><xsd:element name="unit"</pre>
                 type="jakartaee:time-unit-typeType"/>
   </xsd:sequence>
   <xsd:attribute name="id"</pre>
                 type="xsd:ID"/>
 </xsd:complexType>
<xsd:complexType name="time-unit-typeType">
   <xsd:annotation>
     <xsd:documentation>
       The time-unit-typeType represents a time duration at a given
       unit of granularity.
```

```
The time unit type must be one of the following :
       Days
       Hours
       Minutes
       Seconds
       Milliseconds
       Microseconds
       Nanoseconds
     </xsd:documentation>
   </xsd:annotation>
   <re><xsd:simpleContent>
     <xsd:restriction base="jakartaee:string">
       <xsd:enumeration value="Days"/>
       <xsd:enumeration value="Hours"/>
       <xsd:enumeration value="Minutes"/>
       <xsd:enumeration value="Seconds"/>
       <xsd:enumeration value="Milliseconds"/>
       <xsd:enumeration value="Microseconds"/>
       <xsd:enumeration value="Nanoseconds"/>
     </xsd:restriction>
   </xsd:simpleContent>
 </xsd:complexType>
<xsd:complexType name="timer-scheduleType">
   <xsd:sequence>
     <xsd:element name="second"</pre>
                  type="jakartaee:string"
                  minOccurs="0"/>
     <xsd:element name="minute"</pre>
                  type="jakartaee:string"
                  minOccurs="0"/>
     <xsd:element name="hour"</pre>
                  type="jakartaee:string"
                  minOccurs="0"/>
     <xsd:element name="day-of-month"</pre>
                  type="jakartaee:string"
                  minOccurs="0"/>
     <xsd:element name="month"</pre>
                  type="jakartaee:string"
                  minOccurs="0"/>
     <xsd:element name="day-of-week"</pre>
                  type="jakartaee:string"
```

```
minOccurs="0"/>
     <xsd:element name="year"</pre>
                  type="jakartaee:string"
                  minOccurs="0"/>
   </xsd:sequence>
   <xsd:attribute name="id"</pre>
                  type="xsd:ID"/>
 </xsd:complexType>
<xsd:complexType name="timerType">
   <xsd:annotation>
     <xsd:documentation>
       The timerType specifies an enterprise bean timer. Each
       timer is automatically created by the container upon
       deployment. Timer callbacks occur based on the
       schedule attributes. All callbacks are made to the
       timeout-method associated with the timer.
       A timer can have an optional start and/or end date. If
       a start date is specified, it takes precedence over the
       associated timer schedule such that any matching
       expirations prior to the start time will not occur.
       Likewise, no matching expirations will occur after any
                   Start/End dates are specified using the
       end date.
       XML Schema dateTime type, which follows the ISO-8601
       standard for date(and optional time-within-the-day)
       representation.
       An optional flag can be used to control whether
       this timer has persistent(true) delivery semantics or
       non-persistent(false) delivery semantics. If not specified,
       the value defaults to persistent(true).
       A time zone can optionally be associated with a timer.
       If specified, the timer's schedule is evaluated in the context
       of that time zone, regardless of the default time zone in which
       the container is executing. Time zones are specified as an
       ID string. The set of required time zone IDs is defined by
       the Zone Name(TZ) column of the public domain zoneinfo database.
       An optional info string can be assigned to the timer and
```

retrieved at runtime through the Timer.getInfo() method.

The timerType can only be specified on stateless session

```
beans, singleton session beans, and message-driven beans.
     </xsd:documentation>
    </xsd:annotation>
    <xsd:sequence>
     <xsd:element name="description"</pre>
                   type="jakartaee:descriptionType"
                   minOccurs="0"
                   maxOccurs="unbounded"/>
     <xsd:element name="schedule"</pre>
                   type="jakartaee:timer-scheduleType"/>
     <xsd:element name="start"</pre>
                   type="xsd:dateTime"
                   minOccurs="0"/>
     <rpre><xsd:element name="end"</pre>
                  type="xsd:dateTime"
                   minOccurs="0"/>
     <xsd:element name="timeout-method"</pre>
                   type="jakartaee:named-methodType"/>
     <xsd:element name="persistent"</pre>
                   type="jakartaee:true-falseType"
                   minOccurs="0"/>
     <xsd:element name="timezone"</pre>
                   type="jakartaee:string"
                   minOccurs="0"/>
     <xsd:element name="info"</pre>
                   type="jakartaee:string"
                   minOccurs="0"/>
   </xsd:sequence>
   <xsd:attribute name="id"</pre>
                   type="xsd:ID"/>
 </xsd:complexType>
<xsd:complexType name="trans-attributeType">
    <xsd:annotation>
     <xsd:documentation>
       The trans-attributeType specifies how the container must
       manage the transaction boundaries when delegating a method
        invocation to an enterprise bean's business method.
        The value must be one of the following:
        NotSupported
        Supports
```

```
Required
       RequiresNew
       Mandatory
       Never
     </xsd:documentation>
   </xsd:annotation>
   <re><xsd:simpleContent>
     <xsd:restriction base="jakartaee:string">
       <xsd:enumeration value="NotSupported"/>
       <xsd:enumeration value="Supports"/>
       <xsd:enumeration value="Required"/>
       <xsd:enumeration value="RequiresNew"/>
       <xsd:enumeration value="Mandatory"/>
       <xsd:enumeration value="Never"/>
     </xsd:restriction>
   </xsd:simpleContent>
 </xsd:complexType>
<xsd:complexType name="transaction-typeType">
   <xsd:annotation>
     <xsd:documentation>
       The transaction-typeType specifies an enterprise bean's
       transaction management type.
       The transaction-type must be one of the two following:
       Bean
       Container
     </xsd:documentation>
   </xsd:annotation>
   <rpre><xsd:simpleContent>
     <xsd:restriction base="jakartaee:string">
       <xsd:enumeration value="Bean"/>
       <xsd:enumeration value="Container"/>
     </xsd:restriction>
   </xsd:simpleContent>
 </xsd:complexType>
</xsd:schema>
```

[87] The concurrency-management-type Container may be specified for stateful session beans, but doing so has no

impact on the semantics of concurrency management for such beans.

Chapter 14. Packaging

The ejb-jar file is the standard format for the packaging of enterprise beans. Enterprise beans can also be packaged within a web application module (.war file). The ejb-jar file or .war file format is used to package un-assembled enterprise beans (the Bean Provider's output), and to package assembled applications (the Application Assembler's output).

14.1. Overview

The ejb-jar file and .war file formats serve as the contract between the Bean Provider and the Application Assembler, and between the Application Assembler and the Deployer.

An ejb-jar file produced by the Bean Provider contains one or more enterprise beans that typically do not contain application assembly instructions. The ejb-jar file produced by an Application Assembler (which can be the same person or organization as the Bean Provider) contains one or more enterprise beans, plus application assembly information describing how the enterprise beans are combined into a single application deployment unit.

A .war file is not required to contain any enterprise beans. A .war file produced by a Bean Provider contains one or more enterprise beans that typically do not contain application assembly instructions. A .war file produced by an Application Assembler (which can be the same person or organization as the Bean Provider) contains one or more enterprise beans, plus application assembly information describing how the enterprise beans are combined into a single application deployment unit.

An ejb-jar file is designed specifically for the packaging of enterprise beans. An ejb-jar file that is packaged stand-alone or within an .ear file constitutes a Jakarta EE module.

While the use of an ejb-jar file within a .war file is supported by this specification, an ejb-jar file within a .war file does not constitute a Jakarta EE module. See Enterprise Beans Packaged in a .war file.

14.2. Deployment Descriptor

The Enterprise Beans deployment descriptor is optional in either packaging scenario. If a deployment descriptor is provided it must conform to the format defined in <<a>a5804>.

In a .war file, the deployment descriptor is stored with the name WEB-INF/ejb-jar.xml.

In an ejb-jar file that is packaged stand-alone or within an .ear file, the deployment descriptor is stored with the name META-INF/ejb-jar.xml. If the enterprise beans are contained in an ejb-jar file packaged within a .war file, the deployment descriptor is stored with the name WEB-INF/ejb-jar.xml. When enterprise beans are packaged within a .war, the ejb-jar file does *not* constitute a separate module, and there can portably be only one ejb-jar.xml file. See Enterprise Beans Packaged in a .war file.

14.3. Packaging Requirements

The ejb-jar file or .war file must contain, either by inclusion or by reference, the class files of each enterprise bean as follows:

- The enterprise bean class.
- The enterprise bean business interfaces, web service endpoint interfaces, and home and component interfaces.
- Interceptor classes.

We say that a jar file contains a second file "by reference" if the second file is named in the Class-Path attribute in the Manifest file of the referencing jar file or is contained (either by inclusion or by reference) in another jar file that is named in the Class-Path attribute in the Manifest file of the referencing jar file.

The ejb-jar file or .war file must also contain, either by inclusion or by reference, the class files for all the classes and interfaces that each enterprise bean class and the business interfaces, home interfaces, component interfaces, and/or web service endpoints depend on, except Jakarta EE and Java SE classes. This includes their superclasses and superinterfaces, dependent classes, and the classes and interfaces used as method parameters, results, and exceptions.

The Application Assembler must not package the stubs of the EJBHome and EJBObject interfaces in the ejb-jar file or .war file. This includes the stubs for the enterprise beans whose implementations are provided in the ejb-jar file or .war file as well as the referenced enterprise beans. Generating the stubs is the responsibility of the container. The stubs are typically generated by the Container Provider's deployment tools for each class that extends the EJBHome or EJBObject interfaces, or they may be generated by the container at runtime.

14.4. Enterprise Beans Packaged in a .war file

An enterprise bean class with a component-defining annotation defines an enterprise bean component when packaged within the WEB-INF/classes directory or within a jar file within the WEB-INF/lib directory. An enterprise bean can also be defined via the WEB-INF/ejb-jar.xml deployment descriptor.

A .war file may contain enterprise bean classes in a combination of classes within the WEB-INF/classes directory and one or more jar files within the WEB-INF/lib directory.

A "ejb-jar" file in the WEB-INF/lib directory that contains enterprise beans is not considered an independent Jakarta EE "module" in the way that a .war file, stand-alone ejb-jar file, or an .ear-level ejb-jar file is considered a module. Such an "ejb-jar" file does not define its own module name or its own namespace for ejb-names, environment dependencies, persistence units, etc. All such namespaces are scoped to the enclosing .war file. In that sense, the packaging of enterprise bean classes in an "ejb-jar" file in the WEB-INF/lib directory is merely a convenience. It is semantically equivalent to packaging the classes within WEB-INF/classes directory.

A .war file may contain an ejb-jar.xml file. If present, the ejb-jar.xml is packaged as WEB-INF/ejbjar.xml. If an ejb-jar.xml is present, it applies to all enterprise beans defined by the .war file, independently of whether they are packaged with the WEB-INF/classes directory or in a jar file within WEB-INF/lib directory. The packaging of an ejb-jar.xml file anywhere else within the .war file is not portable and may result in a deployment error.

14.4.1. Class Loading

Enterprise beans (and any related classes) packaged in a .war file have the same class loading requirements as other non-enterprise bean classes packaged in a .war file. This means, for example, that a servlet packaged within a .war file is guaranteed to have visibility to an enterprise bean component packaged within the same .war file, and vice versa. Detailed class loading requirements for web modules are covered in the Jakarta EE Platform specification [18].

14.4.2. Component Environment

In a .war file, there is a single component naming environment shared between all the components (web, enterprise bean, etc.) defined by the module. Each enterprise bean defined in the .war file shares this single component environment namespace with all other enterprise beans defined by the .war file and with all other web components defined by the .war file.

The Bean Provider should be aware of this name scoping behavior when selecting names of environment dependencies for enterprise beans packaged within a .war file. Unlike enterprise beans packaged in an ejb-jar file outside a .war file, the names of environment entries defined by an enterprise bean inside a .war file can clash with names defined by other components. Likewise, enterprise beans packaged in a .war file have visiblity to all environment entries defined by any other components in the .war file, including any entries defined within the web.xml file. This is also true of the advanced case in which the ejb-jar.xml file is used to define multiple bean components based on the same bean class. Extra caution should be used when configuring environment dependencies for such bean components.

14.4.3. Visibility of the Local Client View

The local client view (including the no-interface view) of an enterprise bean component defined within a .war file is only required to be accessible to components within the same .war file. Applications needing access to the local client view of an enterprise bean from a *different* module in the same application should use an ejb-jar file outside the .war file to define the enterprise bean that exposes the local client view.

14.4.4. Ejb-names

A .war file has a single namespace for the ejb-names of any enterprise beans it defines. This single ejbname namespace applies to all enterprise beans defined in the .war file, regardless of where in the .war file the enterprise beans are defined and regardless of whether they are defined by means of the ejbjar.xml deployment descriptor or by annotations.

14.4.5. Example

```
package com.acme;
@Stateless
public class FooBean {
    public void foo() { ... }
}
```

FooBean is a stateless session bean with a component-defining annotation and a no-interface view. It is packaged in a .war file under a WEB-INF/classes subdirectory corresponding to its package name. The .war file also contains a Servlet.

webejb.war: WEB-INF/classes/com/acme/FooServlet.class WEB-INF/classes/com/acme/FooBean.class

14.5. Deployment Descriptor and Annotation Processing

The following sections describe the cases that the deployment tool must consider when deciding whether to process annotations on the enterprise bean classes in a module.

14.5.1. Ejb-jar Deployment Descriptor and Annotation Processing

Ejb-jar Annotation Processing Requirements describes the requirements for determining when to process annotations on the classes in a standalone ejb-jar file or an ejb-jar file packaged within an .ear file. If the deployment descriptor is not included or is included but not marked metadata-complete, the deployment tool will process annotations.

Table 16. Ejb-jar Annotation Processing Requirements

Deployment Descriptor	metadata-complete?	process annotations?
ejb-jar_2_1 or earlier	N/A	No
ejb-jar_3_x	Yes	No
ejb-jar_3_x	No	Yes
none	N/A	Yes

14.5.2. .war Deployment Descriptor and Annotation Processing

.war Annotation Processing Requirements for enterprise beans describes the requirements for determining when to process annotations on the enterprise bean classes of a .war file. If the .war file contains an ejb-jar.xml file, the deployment tool will process annotations unless the ejb-jar.xml has

been marked metadata-complete. If the .war file does not contain an ejb-jar.xml file, the deployment tool will process annotations unless the web.xml is marked metadata-complete or its version is prior to web-app_2_5.

Table 17war Annotation Processing	<i>Requirements for enterprise beans</i>
-----------------------------------	--

ejb-jar.xml	ejb-jar.xml metadata- complete?	web.xml	web.xml metadata- complete?	process annotations?
ejb-jar_3_x	Yes	N/A	N/A	No
ejb-jar_3_x	No	N/A	N/A	Yes
none	N/A	web-app_2_5 or later	Yes	No
none	N/A	web-app_2_5 or later	No	Yes
none	N/A	web-app_2_4 or earlier	N/A	No
none	N/A	none	N/A	Yes

14.6. The Client View and the ejb-client JAR File

The client view of an enterprise bean is comprised of the business interfaces, no-interface view, or home and component interfaces of the referenced enterprise bean, and other classes that these interfaces depend on, such as their superclasses and superinterfaces, the classes and interfaces used as method parameters, results, and exceptions. The serializable application value classes, including the classes which may be used as members of a collection in a remote method call to an enterprise bean, are part of the client view. An example of an application value class might be an Address class used as a parameter in a method call.

The ejb-jar file or .war file producer can create an ejb-client JAR file for the ejb-jar file or .war file. The ejb-client JAR file contains all the class files that a client program needs to use the client view of the enterprise beans that are contained in the ejb-jar file or .war file. If this option is used, it is the responsibility of the Application Assembler to include all the classes necessary to comprise the client view of an enterprise bean in the ejb-client JAR file.

The ejb-client JAR file is specified in the ejb-jar.xml deployment descriptor of the ejb-jar file or .war file using the ejb-client-jar element. The value of the ejb-client-jar element is the path name specifying the location of the ejb-client JAR file in the containing Jakarta EE Enterprise Application Archive (.ear) file. The path name is relative to the location of the referencing ejb-jar file or .war file.

The Enterprise Beans specification does not specify whether an ejb-jar file or .war file should include by copy or by reference the classes that are in an ejb-client JAR file, but they must be included either one way or the other. If the by-copy approach is used, the producer simply includes all the class files in the ejb-client JAR file also in the ejb-jar file or .war file. If the by-reference approach is used, the ejb-jar file or .war file producer does not duplicate the content of the ejb-client JAR file in the ejb-jar file or .war file, but instead uses a Manifest Class-Path entry in the ejb-jar file or .war file to specify that the ejb-jar file or .war file depends on the ejb-client JAR at runtime. The use of the Class-Path entries in JAR files and .war files is explained in the Jakarta EE Platform specification [18].

14.7. Requirements for Clients

The Application Assembler must construct the application to insure that the client view classes are available to the client at runtime. The client of an enterprise bean may be another enterprise bean packaged in the same ejb-jar or different ejb-jar file, another enterprise bean packaged in the same .war file or different .war file, or the client may be another Jakarta EE component, such as a web component.

When clients packaged in jar files refer to enterprise beans, the jar file that contains the client, e.g. an ejb-jar file, should contain, either by inclusion or by reference, all the client view classes of the referenced beans. The client view classes may have been packaged in an ejb-client JAR file. In other words, the jar file that contains the client should contain one of the following:

- a reference to the ejb-client JAR file
- a reference to the ejb-jar file that contains the client view classes
- a copy of the client view classes

14.8. Example

In this example, the Bean Provider has chosen to package the enterprise bean client view classes in a separate .jar file and to reference that .jar file from the other .jar files that need those classes. Those classes are needed both by ejb2.jar, packaged in the same application as ejb1.jar, and by ejb3.jar, packaged in a different application. Those classes are also needed by ejb1.jar itself because they define the remote interface of the enterprise beans in ejb1.jar, and the Bean Provider has chosen the *by reference* approach to making these classes available.

The deployment descriptor for ejb1.jar names the client view jar file in the ejb-client-jar element. Because ejb2.jar requires these client view classes, it includes a Class-Path reference to ejb1_client.jar.

The Class-Path mechanism must be used by components in app2.ear to reference the client view jar file that corresponds to the enterprise beans packaged in ejb1.jar of app1.ear. Those enterprise beans are referenced by enterprise beans in ejb3.jar. Note that the client view jar file must be included directly in the app2.ear file.

```
app1.ear:
    META-INF/application.xml
    ejb1.jar Class-Path: ejb1_client.jar
        deployment descriptor contains:
            <ejb-client-jar>ejb1_client.jarejb1_client.jar
ejb2_jar Class-Path: ejb1_client.jar
app2.ear:
    META-INF/application.xml
    ejb1_client.jar
    ejb3_jar Class-Path: ejb1_client.jar
```

Chapter 15. Runtime Environment

This chapter defines the application programming interfaces (APIs) that a compliant Enterprise Beans container must make available to the enterprise bean instances at runtime. These APIs can be used by portable enterprise beans because the APIs are guaranteed to be available in all Enterprise Beans containers.

The set of required APIs is divided into two categories: a *complete* set and a *minimum* set. The *minimum* set is also referred to as "Enterprise Beans Lite". This reflects the ability of a Server Provider to provide an Enterprise Beans container within a product that implements the Full Jakarta EE Platform or within a subset profile such as the Jakarta EE Web Profile. The *complete* set is required within an implementation of the Full Jakarta EE Platform. The minimum set must be supported within an implementation of the Jakarta EE Web Profile. Profile requirements are described within the Jakarta EE Platform specification [18].

The chapter also defines the restrictions that the Enterprise Beans Container Provider can impose on the functionality that it provides to the enterprise beans. These restrictions are necessary to enforce security and to allow the container to properly manage the runtime environment.

15.1. Enterprise Beans Lite and Other Enterprise Beans API Groups

The Enterprise Beans API is comprised of a large feature set with support for implementing business logic in a wide variety of enterprise applications. However, the full range of API contracts is not always crucial for all runtime environments. In addition, the breadth of the full API can present challenges for developers just getting started with the Enterprise Beans technology.

For these reasons this specification defines a minimal subset of the Enterprise Beans API known as Enterprise Beans Lite. Enterprise Beans Lite is not a product. Rather, it is a proper subset of the full Enterprise Beans API that includes a small, powerful selection of Enterprise Beans features suitable for writing portable transactional business logic. The definition of Enterprise Beans Lite gives vendors an option to implement only a portable subset of the Enterprise Beans API within their product. The vastly reduced size of the feature set makes it suitable for inclusion in a wider range of Java products, many of which have much smaller installation and runtime footprints than a typical full Jakarta EE implementation.

An Enterprise Beans Lite application is merely an Enterprise Beans application whose Enterprise Beans API usage falls within the Enterprise Beans Lite subset. There are no special APIs defined only for Enterprise Beans Lite. Therefore, any Enterprise Beans Lite application can be deployed on any Jakarta EE product that implements Enterprise Beans technology, whether that product supports Enterprise Beans Lite or the full Enterprise Beans API.

As detailed in Enterprise Beans API Groups, the Enterprise Beans Lite API is composed of the following subset of the Enterprise Beans API:

- Stateless, stateful, and singleton session bean components only
 - Local business interface and no-interface view only
- Container-managed transactions and bean-managed transactions
- Declarative and programmatic security
- Interceptors
- Local asynchronous session bean invocations
- Non-persistent Enterprise Beans Timer Service
- Deployment descriptor support (ejb-jar.xml)

Table 18. Enterprise Beans API Groups

GROUP	CONTENT	Full Enterprise Beans API
Enterprise Beans Lite	COMPONENTS:	Required
	Session Beans (stateful, stateless, singleton)	
	SESSION BEAN CLIENT VIEWS:	
	Local business interface	
	No-interface	
	SERVICES:	
	Interceptors	
	Non-persistent Enterprise Beans Timer Service	
	Local asynchronous session bean invocations	
	Container-managed transactions	
	Bean-managed transactions	
	Declarative and Programmatic Security	
	PACKAGING:	
	Session beans packaged in a .war file	

GROUP	CONTENT	Full Enterprise Beans API
Message-Driven Beans	COMPONENTS: Message-driven Beans DEPENDENCIES: Standalone connector with support for Message Inflow and MessageEndpoint deployment	Required
Enterprise Beans 3.x Remote	SESSION BEAN CLIENT VIEWS: 3.x Remote Business view SERVICES: Remote asynchronous session bean invocations	Required
Persistent Enterprise Beans Timer Service	SERVICES: Persistent Enterprise Beans Timer Service	Required
Jakarta XML Web Service Endpoints	SESSION BEAN CLIENT VIEWS: Jakarta XML Web Service Endpoints DEPENDENCIES: Jakarta XML Web Services API	Required
Embeddable Enterprise Beans Container	SERVICES: Embeddable Enterprise Beans Container	Optional

GROUP	CONTENT	Full Enterprise Beans API
Enterprise Beans 2.x API	COMPONENTS:	Optional
	Session Beans	
	SESSION BEAN CLIENT VIEWS:	
	2.x Local and Remote Home and Component views	
	SERVICES:	
	TimedObject interface	
	SessionSynchronization interface	
Entity Beans	COMPONENTS:	Optional
	2.x / 1.x CMP/BMP Entity Beans	
	SERVICES:	
	Enterprise Beans QL	

15.1.1. Support for Other Enterprise Beans API Groups in an Enterprise Beans Lite Container

An Enterprise Beans Lite container provider may support Enterprise Beans features in addition to the "Enterprise Beans Lite" group defined in Enterprise Beans API Groups. If it does, the following rules apply:

- If any feature in a group is supported, the whole group must be supported.
- Support for these features must adhere to the requirements of this specification.
- Except for the programmatic timers in the Persistent Enterprise Beans Timer Service group, the Enterprise Beans Container must detect that an application depends on a feature that is not supported and fail deployment of the application. A product may offer a deployment option to force deployment of applications that use Enterprise Beans features not supported by the product. Use of these features must fail at runtime.
- If the Persistent Enterprise Beans Timer Service group is not supported, and an application attempts to create a programmatic persistent timer, the Enterprise Beans container must throw the EJBException when the API is invoked.
- If Jakarta Messaging message-driven beans are supported, the Jakarta Messaging API (see [20]) must be supported.

- If Jakarta XML Web Service Endpoints are supported, the web service interoperability rules specified in Mapping to Web Service Protocols must be observed.
- To use a session bean written to the Enterprise Beans 3.x API, and adapted for use with an earlier client view, support for the Enterprise Beans 2.x API group is required.
- To use an application client to access an Enterprise Beans 3.x remote session bean, the application client container must be supported.
- Support for deployment descriptor versions must observe the rules in Support for Existing Applications.

15.1.2. Integration with Other Technologies

This section describes the additional requirements that apply to an Enterprise Beans Container when combined in a product that supports other Jakarta EE technologies.

If Jakarta Persistence is supported, the Enterprise Beans Container must support the use of the Jakarta Persistence in conformance with the contracts defined in the Jakarta Persistence specification [3] and the rules specified in Container Provider's Responsibilities must be observed.

If Jakarta RESTful Web Services API is supported, singleton and stateless session beans must be supported as Jakarta RESTful Web Services root resource classes, providers and Application subclasses as defined by the Jakarta RESTful Web Services specification [9].

15.2. Bean Provider's Responsibilities

This section describes the view and responsibilities of the Bean Provider.

15.2.1. APIs Provided by Container

The requirements on APIs provided by the Container are determined by the associated profile specification, e.g. the Jakarta EE specification [18] or the Web Profile Specification.

15.2.2. Programming Restrictions

This section describes the programming restrictions that a Bean Provider must follow to ensure that the enterprise bean is *portable* and can be deployed in any compliant Enterprise Beans container. The restrictions apply to the implementation of the business methods. Container Provider's Responsibility, which describes the container's view of these restrictions, defines the programming environment that all Enterprise Beans containers must provide.

• An enterprise bean must not use read/write static fields. Using read-only static fields is allowed. Therefore, it is recommended that all static fields in the enterprise bean class be declared as final. This rule is required to ensure consistent runtime semantics because while some Enterprise Beans containers may use a single JVM to execute all enterprise bean's instances, others may distribute the instances across multiple JVMs.

- An enterprise bean must not use thread synchronization primitives to synchronize execution of multiple instances, unless it is a singleton session bean with bean-managed concurrency. *This is for the same reason as above. Synchronization would not work if the Enterprise Beans container distributed enterprise bean's instances across multiple JVMs.*
- An enterprise bean must not use the AWT functionality to attempt to output information to a display, or to input information from a keyboard. *Servers do not allow direct interaction between an application program and a keyboard/display attached to the server system.*
- An enterprise bean should exercise caution when using the Java I/O package to attempt to access files and directories in the file system.

The file system APIs are not well-suited for business components to access data. Files might not be accessible from all instances, or their content might be different on different instances, and coordinating updates to the file can be difficult. Business components should use a resource manager API, such as JDBC, to store data.

• An enterprise bean must not attempt to listen on a socket, accept connections on a socket, or use a socket for multicast.

The Enterprise Beans architecture allows an enterprise bean instance to be a network socket client, but it does not allow it to be a network server. Allowing the instance to become a network server would conflict with the basic function of the enterprise bean— to serve the Enterprise Beans clients.

- The enterprise bean must not attempt to query a class to obtain information about the declared members that are not otherwise accessible to the enterprise bean because of the security rules of the Java language. The enterprise bean must not attempt to use the Reflection API to access information that the security rules of the Java programming language make unavailable. *Allowing the enterprise bean to access information about other classes and to access the classes in a manner that is normally disallowed by the Java programming language could compromise security.*
- The enterprise bean must not attempt to create a class loader; set the context class loader; set security manager; create a new security manager; stop the JVM; or change the input, output, and error streams.

These functions are reserved for the Enterprise Beans container. Allowing the enterprise bean to use these functions could compromise security and decrease the container's ability to properly manage the runtime environment.

• The enterprise bean must not attempt to set the socket factory used by ServerSocket, Socket, or the stream handler factory used by URL.

These networking functions are reserved for the Enterprise Beans container. Allowing the enterprise bean to use these functions could compromise security and decrease the container's ability to properly manage the runtime environment.

• The enterprise bean must not attempt to manage threads. The enterprise bean must not attempt to start, stop, suspend, or resume a thread, or to change a thread's priority or name. The enterprise bean must not attempt to manage thread groups.

These functions are reserved for the Enterprise Beans container. Allowing the enterprise bean to manage threads would decrease the container's ability to properly manage the runtime environment.

- The enterprise bean must not attempt to directly read or write a file descriptor. Allowing the enterprise bean to read and write file descriptors directly could compromise security.
- The enterprise bean must not attempt to obtain the security policy information for a particular code source.
 - Allowing the enterprise bean to access the security policy information would create a security hole.
- The enterprise bean must not attempt to load a native library. This function is reserved for the Enterprise Beans container. Allowing the enterprise bean to load native code would create a security hole.
- The enterprise bean must not attempt to gain access to packages and classes that the usual rules of the Java programming language make unavailable to the enterprise bean. *This function is reserved for the Enterprise Beans container. Allowing the enterprise bean to perform this function would create a security hole.*
- The enterprise bean must not attempt to define a class in a package. This function is reserved for the Enterprise Beans container. Allowing the enterprise bean to perform this function would create a security hole.
- The enterprise bean must not attempt to access or modify the security configuration objects (Policy, Security, Provider, Signer, and Identity). *These functions are reserved for the Enterprise Beans container. Allowing the enterprise bean to use these functions could compromise security.*
- The enterprise bean must not attempt to use the subclass and object substitution features of the Java Serialization Protocol. *Allowing the enterprise bean to use these functions could compromise security.*
- The enterprise bean must not attempt to pass this as an argument or method result. The enterprise bean must pass the result of SessionContext.getBusinessObject, SessionContext.getEJBObject, SessionContext.getEJBLocalObject, EntityContext.getEJBObject, or EntityContext.getEJBLocalObject instead.

To guarantee portability of the enterprise bean's implementation across all compliant Enterprise Beans containers, the Bean Provider should test the enterprise bean using a container with the security settings defined in Java SE Platform Security Policy for a Standard Enterprise Beans Container. That table defines the minimal functionality that a compliant Enterprise Beans container must provide to the enterprise bean instances at runtime.

15.3. Container Provider's Responsibility

This section defines the container's responsibilities for providing the runtime environment to the enterprise bean instances. The requirements described here are considered to be the minimal requirements; a container may choose to provide additional functionality that is not required by the Enterprise Beans specification.

The following subsections describes the requirements in more detail.

The following table defines the Java SE platform security permissions that the Enterprise Beans container must be able to grant to the enterprise bean instances at runtime. The term "grant" means that the container must be able to grant the permission, the term "deny" means that the container should deny the permission.

Permission name	Enterprise Beans Container policy
java.security.AllPermission	deny
java.awt.AWTPermission	deny
java.io.FilePermission	deny
java.net.NetPermission	deny
java.util.PropertyPermission	grant "*", "read" deny all other
java.lang.reflect.ReflectPermission	deny
java.lang.RuntimePermission	grant "queuePrintJob" grant "loadLibrary" deny all other
java.io.FilePermission	grant "*", "read,write" deny all other
java.lang.SecurityPermission	deny
java.io.SerializablePermission	deny
java.net.SocketPermission	grant "*", "connect" Note A deny all other

Table 19. Java SE Platform Security Policy for a Standard Enterprise Beans Container

Notes:

[A] This permission is necessary, for example, to allow enterprise beans to use the client functionality of the Java IDL and RMI-IIOP packages that are part of the Java SE platform.

Some containers may allow the Deployer to grant more, or fewer, permissions to the enterprise bean instances than specified in Java SE Platform Security Policy for a Standard Enterprise Beans Container. Support for this is not required by the Enterprise Beans specification. Enterprise beans that rely on more or fewer permissions will not be portable across all Enterprise Beans containers.

15.3.1. Enterprise Beans Interfaces and Annotations Requirements

The container must implement the Enterprise Beans interfaces as defined in this specification.

The container must implement the semantics of the metadata annotations that are supported by Enterprise Beans API as defined by this specification.

The container must support the use of the Jakarta Persistence in conformance with the contracts

defined in the Jakarta Persistence specification [3].

15.3.2. JNDI Requirements

At the minimum, the Enterprise Beans container must provide a JNDI API name space to the enterprise bean instances. The Enterprise Beans container must make the name space available to an instance when the instance invokes the javax.naming.InitialContext default (no-arg) constructor.

An Enterprise Beans container within an implementation of the Web Profile or the embeddable Enterprise Beans container, must make available the following objects in the name space:

- The local business interfaces of other enterprise beans.
- References to the no-interfaces view of other enterprise beans.
- UserTransaction objects
- EJBContext objects
- The resource factories used by the enterprise beans.
- The entity managers and entity manager factories used by the enterprise beans.
- TimerService objects for non-persistent timers

An Enterprise Beans container within an implementation of the Full Jakarta EE Platform must make available the following objects in the name space:

- All objects listed as available in the Web Profile.
- The remote business interfaces of other enterprise beans.
- The web service interfaces used by the enterprise beans.
- The home interfaces of other enterprise beans.
- ORB objects
- TimerService objects for persistent timers
- All enterprise beans deployed within the same .war file are presented with the same JNDI name space. In addition, all the instances of the same enterprise bean deployed within an ejb-jar file must be presented with the same JNDI API name space.

15.3.3. Jakarta Transactions API Requirements

The Enterprise Beans Container must include the Jakarta Transactions jakarta.transaction API.

The Enterprise Beans Container must provide the jakarta.transaction.UserTransaction interface to enterprise beans with bean-managed transaction demarcation by dependency injection, through the jakarta.ejb.EJBContext interface, and also in JNDI under the name java:comp/UserTransaction, in the cases required by the Enterprise Beans specification.

The	Enterprise	Beans	Container	must	provide	the
-----	------------	-------	-----------	------	---------	-----

jakarta.transaction.TransactionSynchronizationRegistry interface by dependency injection and in JNDI under the name java:comp/TransactionSynchronizationRegistry.

It is illegal to associate Jakarta Transactions transactional interceptors with Enterprise Beans. The Enterprise Beans Container should fail deployment of such applications.^[88]

The other Jakarta Transactions interfaces are low-level transaction manager and resource manager integration interfaces, and are not intended for direct use by enterprise beans.

15.3.4. JDBCTM API Requirements

The Enterprise Beans Container must include the JDBC javax.sql API and provide its functionality to the enterprise bean instances, with the exception of the low-level XA and connection pooling interfaces. These low-level interfaces are intended for integration of a JDBC driver with an application server, not for direct use by enterprise beans.

15.3.5. Jakarta Messaging API Requirements

An implementation requiring the full Enterprise Beans API must include the Jakarta Messaging 2.0 API and provide its functionality to the enterprise bean instances, with the exception of the low-level interfaces that are intended for integration of a Jakarta Messaging provider with an application server, not for direct use by enterprise beans. These interfaces include: jakarta.jms.ServerSession, jakarta.jms.ServerSessionPool, jakarta.jms.ConnectionConsumer, and all the jakarta.jms XA interfaces.

In addition, the following methods are for use by the container only. Enterprise beans must not call these methods:

jakarta.jms.Session.setMessageListener jakarta.jms.Session.getMessageListener jakarta.jms.Session.run jakarta.jms.Connection.createConnectionConsumer jakarta.jms.Connection.createSharedConnectionConsumer jakarta.jms.Connection.createDurableConnectionConsumer jakarta.jms.Connection.createSharedDurableConnectionConsumer

The following methods must not be called by enterprise beans because they may interfere with the connection management by the container:

jakarta.jms.Connection.setExceptionListener jakarta.jms.Connection.stop jakarta.jms.Connection.setClientID jakarta.jms.JMSContext.setExceptionListener jakarta.jms.JMSContext.stop jakarta.jms.JMSContext.setClientID Enterprise beans must not call the following methods:

jakarta.jms.MessageConsumer.setMessageListener jakarta.jms.MessageConsumer.getMessageListener jakarta.jms.JMSContext.setMessageListener jakarta.jms.JMSContext.getMessageListener

An asynchronous send is not permitted in an enterprise bean. The following methods must therefore not be called by enterprise beans:

```
jakarta.jms.Session.send(Message message,
    CompletionListener completionListener)
jakarta.jms.Session.send(Message message, int deliveryMode,
    int priority, long timeToLive,
    CompletionListener completionListener)
jakarta.jms.Session.send(Destination destination, Message message,
    CompletionListener completionListener)
jakarta.jms.Session.send(Destination destination, Message message,
    int deliveryMode, int priority, long timeToLive,
    CompletionListener completionListener)
jakarta.jms.JMSProducer.setAsync
```

This specification recommends, but does not require, that the container throw the jakarta.jms.JMSException or a jakarta.jms.JMSRuntimeException (depending on the method signature) if enterprise beans call any of the methods listed in this section.

15.3.6. Argument Passing Semantics

An enterprise bean's remote business interfaces and/or remote home and remote component interfaces are *remote interfaces* for Java RMI. The container must ensure the semantics for passing arguments conforms to Java RMI-IIOP. Non-remote objects must be passed by value.

Specifically, the Enterprise Beans container is not allowed to pass non-remote objects by reference on inter-Enterprise Beans invocations when the calling and called enterprise beans are collocated in the same JVM. Doing so could result in the multiple beans sharing the state of a Java object, which would break the enterprise bean's semantics. Any local optimizations of remote interface calls must ensure the semantics for passing arguments conforms to Java RMI-IIOP.

An enterprise bean's local business interfaces and/or local home and local interfaces are *local Java interfaces*. The caller and callee enterprise beans that make use of these local interfaces are typically collocated in the same JVM. The Enterprise Beans container must ensure the semantics for passing arguments across these interfaces conforms to the standard argument passing semantics of the Java programming language.

15.3.7. Other Requirements

The assertions contained in the Javadoc specification of the Enterprise Beans interfaces are required functionality and must be implemented by compliant containers.

[88] This restriction may be removed in a future release of this specification.

Chapter 16. Compatibility and Migration

This chapter addresses issues of compatibility and migration between Enterprise Beans 3.2 and earlier components and clients.

16.1. Support for Existing Applications

Existing Enterprise Beans 3.1 and earlier applications that do not include entity bean components ^[89] must be supported to run unchanged in Enterprise Beans 3.2 containers.

Full Enterprise Beans 3.2 implementations must support Enterprise Beans 1.1, Enterprise Beans 2.0, Enterprise Beans 2.1, Enterprise Beans 3.0, and Enterprise Beans 3.1 deployment descriptors for applications written to earlier versions of the Enterprise Beans specification. Enterprise Beans 3.2 Lite implementations must support Enterprise Beans 3.0, and Enterprise Beans 3.1 deployment descriptors for applications written to the Enterprise Beans 3.x versions of the Enterprise Beans specification.

16.2. Default Stateful Session Bean Concurrency Behavior

Prior versions of the Enterprise Beans specification allowed the container to choose the default behavior in the event of concurrent access attempts to a stateful session bean instance. This specification requires a default of serialized requests in the face of concurrency. This means by default clients will not receive the jakarta.ejb.ConcurrentAccessException when concurrent access occurs for a request. This should have minimal impact to correctly written applications since even with the prior behavior there was no guarantee of receiving such an exception due to the inherent race conditions. Applications wishing to receive an exception in the face of concurrency can request that behavior through newly defined metadata. See Serializing Session Bean Methods for more details.

16.3. Default Application Exception Subclassing Behavior

The Enterprise Beans 3.0 Specification was ambiguous with respect to whether the designation of an unchecked exception as an application exception applied to that exception's subclasses. The Enterprise Beans 3.1 specification clarified that, by default, the application exception designation is inherited by subclasses. Non-inheriting behavior may be specified by means of the ApplicationException annotation and/or the deployment descriptor. See Application Exceptions for more detail.

16.4. Interoperability of Enterprise Beans 3.2 and Earlier Components

This release of Enterprise Beans supports migration and interoperability among client and server

components written to different versions of the Enterprise Beans APIs as described below.

16.4.1. Clients written to the Enterprise Beans 2.x APIs

An enterprise bean that is written to the Enterprise Beans 2.1 or earlier API release may be a client of components written to the Enterprise Beans 3.x API using the earlier Enterprise Beans APIs when deployed in an Enterprise Beans 3.x container.

Such an Enterprise Beans 2.1 or earlier client component does not need to be rewritten or recompiled to be a client of a component written to the Enterprise Beans 3.x API.

Such clients may access components written to the Enterprise Beans 3.x APIs and components written to the earlier Enterprise Beans APIs within the same transaction.

See Adapting Enterprise Beans 3.x Session Beans to Earlier Client Views for a discussion of the mechanisms that are used to enable components written to the Enterprise Beans 3.x API to be accessed and utilized by clients written to earlier versions of the Enterprise Beans specification.

16.4.2. Clients written to the Enterprise Beans 3.x API

A client written to the Enterprise Beans 3.x API may be a client of a component written to the Enterprise Beans 2.1 or earlier API.

Such clients may access components written to the Enterprise Beans 3.x APIs and components written to the earlier Enterprise Beans APIs within the same transaction.

Such clients access components written to the earlier Enterprise Beans APIs using the Enterprise Beans 2.1 client view home and component interfaces. The EJB annotation (or the ejb-ref and ejb-local-ref deployment descriptor elements) may be used to specify the injection of home interfaces into components that are clients of beans written to the earlier Enterprise Beans client view.

16.4.3. Combined use of Enterprise Beans 2.x and Enterprise Beans 3.x persistence APIs

Enterprise Beans clients may access Jakarta Persistence entities and/or the EntityManager together with Enterprise Beans 2.x entity beans within the same transaction as well as within separate transactions.^[90]

16.5. Adapting Enterprise Beans 3.x Session Beans to Earlier Client Views

Clients written to the Enterprise Beans 2.1 and earlier client view depend upon the existence of a home and component interface.

A session bean written to the Enterprise Beans 3.x API may be adapted to such earlier preexisting

client view interfaces.

The session bean designates the interfaces to be adapted by using the RemoteHome and LocalHome metadata annotations on the bean class (or equivalent deployment descriptor elements). The corresponding remote and local component interfaces are not explicitly specified when using these annotations. Rather, they are derived from the Home and LocalHome interfaces respectively.

When the client is deployed, the container classes that implement the Enterprise Beans 2.1 home and remote component interfaces (or local home and local component interfaces) referenced by the client must provide the implementation of the jakarta.ejb.EJBHome and jakarta.ejb.EJBObject interfaces (or the jakarta.ejb.EJBLocalHome and jakarta.ejb.EJBLocalObject interfaces) respectively.

In addition, the container implementation classes must implement the methods of the home and comonent interfaces to apply to the Enterprise Beans 3.x component being referenced as described below.

16.5.1. Stateless Session Beans

The invocation of the home create() method must return the corresponding local component interface or remote component interface of the bean. This may or may not cause the creation of the bean instance, depending on the container's implementation strategy. For example, the container may preallocate bean instances (e.g., in a pooling strategy) or may defer the creation of the bean instance until the first invocation of a business method on the bean class. When the bean instance is created, the container invokes the setSessionContext method, if any, performs any other dependency injection, and invokes the PostConstruct lifecycle callback methods, if any, as specified in Session Bean Creation.

It is likewise implementation-dependent as to whether the invocation of the EJBHome remove(Handle) or EJBObject or EJBLocalObject remove() methods causes the immediate removal of the bean instance, depending on the container's implementation strategy. When the bean instance is removed, the PreDestroy callback methods, if any, are invoked, as specified in Stateless Session Bean Lifecycle State Diagram

The invocations of the business methods of the component interface are delegated to the bean class.

16.5.2. Stateful Session Beans

The invocation of the home create<METHOD>() method causes construction of the bean instance, invocation of the PostConstruct lifecycle callbacks, if any, and invocation of the matching Init method, and returns the corresponding local component interface or remote component interface of the bean. Invocations of the PostConstruct lifecycle callback methods occur in a transaction context determined by the methods' transaction attributes, if any.

The invocation of the EJBHome remove(Handle) or the EJBObject or EJBLocalObject remove() method causes the invocation of the PreDestroy lifecycle callback method(s), if any, and removal of the bean instance, as described in Stateful Session Bean Removal. Invocation of the PreDestroy lifecycle callback methods occur in a transaction context determined by the methods' transaction attributes, if any.

The invocations of the business methods of the component interface are delegated to the bean class.

The Init annotation is used to specify the correspondence of a method on the bean class with a create<METHOD> method of the adapted EJBHome and/or adapted EJBLocalHome interface. The result type of such an Init method is required to be void, and its parameter types must be exactly the same as those of the referenced create<METHOD> method.

[89] See Pruning the Enterprise Beans API.

[90] In general, the same database data should not be accessed by both Jakarta Persistence entities and Enterprise Beans 2.x entities within the same application: behavior is unspecified if data aliasing occurs.

Chapter 17. Embeddable Usage

The embeddable API is designed to support the execution of Enterprise Beans applications within a Java SE environment only. Use of the jakarta.ejb.embeddable package is not allowed from an application running in a Jakarta EE environment. Unlike traditional Jakarta EE server-based execution, embeddable usage allows client code and its corresponding enterprise beans to run within the same JVM and class loader. This provides better support for testing, offline processing (e.g. batch), and the use of the Enterprise Beans programming model in desktop applications.

Support for the embeddable API is not required. However, any product that supports the embeddable API must adhere to the requirements of this specification.

17.1. Overview

Embeddable usage requirements allow client code to instantiate an Enterprise Beans container that runs within its own JVM and classloader. The client uses a specification-defined bootstrapping API to start the embeddable Enterprise Beans container and identify the set of enterprise bean components for execution.

The embeddable Enterprise Beans container provides a managed environment with support for the same basic services that exist within a Jakarta EE runtime: injection, access to a component environment, container-managed transactions, etc. In general, enterprise bean components are unaware of the kind of managed environment in which they are running. This allows maximum reusability of enterprise components across a wide range of testing and deployment scenarios without significant rework.

17.2. Bootstrapping API

The embeddable Enterprise Beans container is instantiated using a bootstrapping API defined within the jakarta.ejb package. By default, the embeddable container uses the JVM class path to scan for the enterprise bean modules to be initialized. The client can override this behavior during setup by specifying an alternative set of target modules.

17.2.1. EJBContainer

The jakarta.ejb.embeddable.EJBContainer abstract class represents an instance of an embeddable container. It contains factory methods for creating a container instance. The client initializes a new embeddable container by calling the createEJBContainer method of the jakarta.ejb.embeddable.EJBContainer class.

For example,

EJBContainer ec = EJBContainer.createEJBContainer();

By default, the embeddable container searches the JVM classpath (the value of the Java System property java.class.path) to find the set of Enterprise Beans modules for initialization. A classpath entry is considered a matching entry if it meets one of the following criteria:

- It is an ejb-jar according to the standard module-type identification rules defined by the Jakarta EE platform specification
- It is a directory containing a META-INF/ejb-jar.xml file or at least one .class file with an enterprise bean component-defining annotation

Each such matching entry is considered an Enterprise Beans module within the same application.^[91]

If an ejb-jar.xml file is present the module-name element defines the module name. Otherwise, for ejbjar files, the module name is the unqualified file name excluding the .jar extension, and for directories the module name is the unqualified name of the directory (the last name in the pathname's name sequence). The embeddable container is not required to support more than one matching entry with the same module name.

An alternative form of the createEJBContainer method provides a set of properties for customizing the embeddable container creation:

```
jakarta.ejb.embeddable.EJBContainer createEJBContainer(Map<?, ?> properties)
```

This specification reserves the prefix jakarta.ejb. for standard property names. It is expected that embeddable Container Providers will define their own properties as well.

For example, given the following java command and assuming that foo.jar and bar.jar are both valid ejb-jar files,

java -classpath foo.jar:bar.jar:vendor-rt.jar:client.jar com.acme.Client

the following will result in only the bar.jar module being initialized by the container:

```
Properties props = new Properties();
props.setProperty(EJBContainer.MODULES, "bar");
EJBContainer ec = EJBContainer.createEJBContainer(props);
```

An embeddable Container Provider is permitted to require that a preprocessing or tooling step be performed on the application modules prior to JVM initialization.

After identifying the set of matching modules, the embeddable container commences application initialization. Any singleton session beans configured for eager initialization will be initialized at this point. When the createEJBContainer method returns successfully, the client can access the client view

of any enterprise bean in the application.

Enterprise beans running within the embeddable container are loaded using the context class loader active on the thread at the time that the createEJBContainer method is called.

17.2.2. Standard Initialization Properties

The following embeddable container initialization properties are required to be supported by all embeddable Container Providers.

17.2.2.1. jakarta.ejb.embeddable.provider

This property holds a String value that specifies the fully-qualified name of an embeddable container provider class corresponding to the embeddable container implementation that should be used for this application.

The property name is defined as EJBContainer.PROVIDER.

17.2.2.2. jakarta.ejb.embeddable.modules

This property is used to explicitly specify the module(s) to be initialized. It can refer to modules that are included in the JVM classpath or to modules outside the JVM classpath.

If the target modules are part of the classpath, this property holds either a single module name (of type java.lang.String) or an array of module names (of type java.lang.String[]). For each specified module name, the container searches the class path for the first eligible ejb-jar file or directory whose corresponding module name matches the given name. All specified modules must match an entry in the classpath.

If the target modules are outside of the classpath, this property holds either a single java.io.File object or an array of java.io.File objects, where each file object refers to either an ejb-jar file or an exploded ejb-jar directory in the format listed above. Note that in this case it is the responsibility of the caller to ensure that the context class loader has visibility to the classes required by these modules.

The property name is defined as EJBContainer.MODULES.

17.2.2.3. jakarta.ejb.embeddable.appName

This property specifies an application name for the Enterprise Beans modules executing within the embeddable container. If specified, the property value applies to the <app-name> portion of the portable global JNDI name syntax. It is recommended that this property be set whenever an embeddable container is executed with more than one Enterprise Beans module.

The property name is defined as EJBContainer.APP_NAME.

17.2.3. Looking Up Session Bean References

The EJBContainer instance can be used to retrieve a javax.naming.Context object that supports the lookup of client references to session beans running within the embeddable container. Session bean references are identified using the portable "java:global/" JNDI name syntax defined in section Access in the Global JNDI Namespace.

A client retrieves a Context object using the following EJBContainer method:

```
javax.naming.Context EJBContainer.getContext();
```

The following example illustrates the lookup of a FooLocal local business interface of a session bean with ejb-name FooBean in the ejb-jar foo.jar:

```
Context ctx = ec.getContext();
```

FooLocal foo = (FooLocal) ctx.lookup("java:global/foo/FooBean");

17.2.4. Embeddable Container Shutdown

To shut down an embeddable container instance and its associated application, the client may call the EJBContainer.close() method or, because the EJBContainer class implements the java.lang.AutoCloseable interface, the client may close the container implicitly by using the try-with-resources statement when aquiring the EJBContainer instance.

The client is not required to call close() or use the try-with-resources statement, but their use is recommended for optimal resource cleanup, especially in the case when the application lifetime is shorter than the lifetime of the enclosing JVM.

During the implicit or explicit processing of the close() method, the embeddable container:

- cancels all non-persistent timers
- cancels all pending asynchronous invocations
- calls the PreDestroy methods of any singleton session bean instances in the application

An embeddable Container Provider is only required to support one active embeddable Enterprise Beans container at a time per JVM. Attempts to concurrently create multiple active embeddable Enterprise Beans containers may result in a container initialization error.

17.3. Embeddable Container Provider's Responsibilities

This section describes the responsibilities of the embeddable Container Provider to support an embeddable container environment.

17.3.1. Runtime Environment

Except for the packaging requirements, the embeddable Container Provider is required to support the Enterprise Beans Lite group of the Enterprise Beans API within an embeddable container environment. See EJBContainer for the packaging requirements. An embeddable Container Provider may additionally support other Enterprise Beans API groups within an embeddable container environment. See Enterprise Beans Lite and Other Enterprise Beans API Groups for more details.

17.3.2. Naming Lookups

The embeddable Container Provider is required to support naming lookups of the local and nointerface views of any session beans defined to run within the embeddable container. Naming entries for these enterprise beans must conform to the portable global JNDI name requirements in Access in the Global JNDI Namespace.

17.3.3. Embeddable Container Bootstrapping

An embeddable Container Provider implementation must act as a service provider by supplying a service provider configuration file as described in the JAR File Specification [22].

The service provider configuration file serves to export the embeddable container implementation class to the EJBContainer bootstrap class, positioning itself as a candidate for instantiation.

The embeddable Container Provider supplies the provider configuration file by creating a text file named jakarta.ejb.spi.EJBContainerProvider and placing it in the META-INF/services directory of one of its JAR files. The contents of the file must be the name of the embeddable Container Provider implementation class of the jakarta.ejb.spi.EJBContainerProvider interface.

Example:

An embeddable Container Provider creates a JAR called acme.jar that contains its embeddable container implementation. The JAR includes the provider configuration file:

```
acme.jar
META-INF/services/jakarta.ejb.spi.EJBContainerProvider
com/acme/EJBContainerProvider.class
...
```

The contents of the META-INF/services/jakarta.ejb.spi.EJBContainerProvider file is nothing more than the name of the implementation class: com.acme.EJBContainerProvider.

The EJBContainer bootstrap class will locate all of the embeddable Container Providers by their provider configuration files and call the EJBContainerProvider.createEJBContainer(Map<?, ?>) method on them in turn until an appropriate backing provider returns an EJBContainer instance. A provider may deem itself as appropriate for the embeddable application if any of the following are true:

- The jakarta.ejb.embeddable.provider property was included in the Map passed to the createEJBContainer method and the value of the property is the provider's implementation class.
- No jakarta.ejb.embeddable.provider property was specified.

If a provider does not qualify as the provider for the embeddable application, it must return null when createEJBContainer is invoked on it.

17.3.4. Concrete jakarta.ejb.embeddable.EJBContainer Implementation Class

The embeddable Container Provider is required to provide a subclass of the jakarta.ejb.embeddable.EJBContainer class. The following are the requirements for this class:

- The class must be defined as public and must not be abstract
- The class must extend either directly or indirectly the class jakarta.ejb.embeddable.EJBContainer
- The class must provide implementations of the following jakarta.ejb.embeddable.EJBContainer methods:
 - o getContext()
 - o close()

[91] Support for more than one module is required for a Full Jakarta EE platform product. Multi-module support is only required for Jakarta EE profiles that require support for .ear files.

Chapter 18. Responsibilities of Enterprise Beans Roles

This chapter provides the summary of the responsibilities of each Enterprise Beans Role.

18.1. Bean Provider's Responsibilities

This section highlights the requirements for the Bean Provider. Meeting these requirements is necessary to ensure that the enterprise beans developed by the Bean Provider can be deployed in all compliant Enterprise Beans containers.

18.1.1. API Requirements

The enterprise beans must meet all the API requirements defined in the individual chapters of this document.

18.1.2. Packaging Requirements

The Bean Provider is responsible for packaging the enterprise beans in an ejb-jar file or .war file in the format described in Packaging.

The deployment descriptor, if present, must conform to the requirements of Deployment Descriptor.

18.2. Application Assembler's Responsibilities

The requirements for the Application Assembler are in defined in Deployment Descriptor and Packaging.

18.3. Container Provider's Responsibilities

The Container Provider is responsible for providing the deployment tools used by the Deployer to deploy enterprise beans packaged in the ejb-jar file. The requirements for the deployment tools are defined in the individual chapters of this document.

The Container Provider is responsible for implementing its part of the Enterprise Beans contracts and its part of the contracts described in *Jakarta Persistence* specification [3], and for providing all the runtime services described in the individual chapters of this document.

18.4. Deployer's Responsibilities

The Deployer uses the deployment tools provided by the Container Provider to deploy ejb-jar files or .war files produced by the Bean Providers and Application Assemblers.

The individual chapters of this document describe the responsibilities of the Deployer in more detail.

18.5. System Administrator's Responsibilities

The System Administrator is responsible for configuring the Enterprise Beans container and server, setting up security management, integrating resource managers with the Enterprise Beans container, and runtime monitoring of deployed enterprise beans applications.

The individual chapters of this document describe the responsibilities of the System Administrator in more detail.

18.6. Client Programmer's Responsibilities

The Enterprise Beans client programmer writes applications that access enterprise beans via their business interfaces, via their no-interface view, via their web service client view, or via messages, or view their home and component interfaces.

Related Documents

- [1] Enterprise JavaBeans[™], version 3.2. https://jcp.org/en/jsr/detail?id=345.
- [2] Jakarta Enterprise Beans, Optional Features 4.0 https://jakarta.ee/specifications/enterprisebeans/4.0/.
- [3] Jakarta Persistence 3.0. https://jakarta.ee/specifications/persistence/3.0/.
- [4] Jakarta XML Web Services 3.0. https://jakarta.ee/specifications/xml-web-services/3.0/.
- [5] Jakarta Enterprise Web Services 2.0. https://jakarta.ee/specifications/enterprise-ws/2.0/.
- [6] Jakarta Web Services Metadata 3.0. https://jakarta.ee/specifications/web-services-metadata/3.0/.
- [7] Jakarta Managed Beans 2.0. https://jakarta.ee/specifications/managedbeans/2.0/.
- [8] Jakarta Context Dependency Injection 3.0 https://jakarta.ee/specifications/cdi/3.0/.
- [9] Jakarta RESTful Web Services 3.0 https://jakarta.ee/specifications/restful-ws/3.0/.
- [10] The Java Virtual Machine Specification. https://docs.oracle.com/javase/specs/jvms/se8/html/ index.html.
- [11] W3C: SOAP 1.2. https://www.w3.org/TR/soap/.
- [12]Web Services Description Language (WSDL) 1.1. https://www.w3.org/TR/wsdl.html.
- [13] Java[™] Platform, Standard Edition 8 API Specification. https://docs.oracle.com/javase/8/docs/api/ index.html.
- [14] Java[™] Naming and Directory Interface 1.2 Specification (JNDI). https://docs.oracle.com/javase/ 8/docs/technotes/guides/jndi/index.html.
- [15] Jakarta Interceptors 2.0. https://jakarta.ee/specifications/interceptors/2.0/.
- [16] Jakarta Connectors 2.0. https://jakarta.ee/specifications/connectors/2.0/.
- [17] Jakarta Transactions 2.0. https://jakarta.ee/specifications/transactions/2.0/.
- [18] Jakarta EE Platform 9. https://jakarta.ee/specifications/platform/9/.
- [19] Java™ Transaction Service, version 1.0 (JTS). https://www.oracle.com/technetwork/java/javaee/ jts-spec095-1508547.pdf.
- [20] Jakarta Messaging 3.0. https://jakarta.ee/specifications/messaging/3.0/.
- [21] List of zoneinfo time zones: https://en.wikipedia.org/wiki/List_of_tz_database_time_zones.
- [22] JAR File Specification, https://docs.oracle.com/javase/8/docs/technotes/guides/jar/jar.html.
- [23] Java™ Security. https://www.oracle.com/java/technologies/javase/javase-tech-security.html.
- [24] Java Remote Method Invocation (RMI). https://docs.oracle.com/javase/8/docs/technotes/guides/ rmi/.
- [25] Database Language SQL. ANSI X3.135-1992 or ISO/IEC 9075:1992.
- [26] JDBC[™] 4.3 API (JDBC specification). https://jcp.org/en/jsr/detail?id=221.

- [27] Jakarta Enterprise Beans 3.2 https://jakarta.ee/specifications/enterprise-beans/3.2/.
- [28] Enterprise JavaBeans™, version 3.1. https://jcp.org/en/jsr/detail?id=318.
- [29] Enterprise JavaBeans™, version 3.0. https://jcp.org/en/jsr/detail?id=220.

Appendix A: Revision History

This appendix lists the significant changes that have been made to this document during the development of the Enterprise Beans 4.0 Specification.

A.1. Public Draft

Document updates in preparation for Enterprise Beans 4.0:

- Removed the methods relying on java.security.Identity See Security Management
- Removed the methods relying on Jakarta XML RPC See Session Bean Component Contract
- Removed the deprecated EJBContext.getEnvironment() method See Enterprise Bean Environment
- Marked the Enterprise Beans 2.x API Group as "Optional" See Runtime Environment
- <u>@Schedule now a repeatable annotation See Automatic Timer Creation</u>

Removed documents in preparation for Enterprise Beans 4.0:

• "Support for Distributed Interoperability"

A.2. Final Release Candidate

A.3. Final Release